

**PUBLIC TRANSPORTATION** 

UNIFIED
GRANT
APPLICATION
GUIDANCE

**FY26** 



### Introduction

Congratulations! If you have opened this interactive document, you are interested in submitting an application for public transportation funding from NCDOT.

As identified below, this guidance document is divided into three parts to guide you through the process of submitting one or more applications for funding. This document is also set up as an interactive document, so you can click on buttons to navigate between pages as noted by the following popup icon: (h)

#### PART 1



#### **Background / Eligible Applicants**

Part 1 provides basic information about NCDOT's Public Transportation grant programs and funding goals. Part 1 would be of most interest when a prospective applicant is wanting to learn about which funding programs they are eligible for.

### PART 2 \$

### **Eligible Expenditures**

Part 2 details what type of expenditures are eligible within each funding program. Part 2 would be of most interest when a prospective applicant is wanting to understand how they can expend specific funding sources.

#### PART 3



#### **Application Processes**

Part 3 provides an overview of the grant application process along with linked step-by-step guidance for each funding program. Part 3 will be of most interest when a prospective applicant is wanting specific guidance on steps towards completing a public transportation funding application.

#### **How to Use this Document**

- 1) Try clicking buttons for more information.
- 2) Links are also interactive! Some links will guide you to external links such as URLs and documents saved in the same package as this guidance document.
- 3) The document is structured in levels Level 1 information "Part X" will apply universally. Level 2 information "Part X.X" will provide more detailed universal information. Level 3 information "Part X.X.X" will be specific to your situation, so be sure to click the links that apply to you.

The Integrated Mobility Division (IMD) administers state and federal funds for public transportation, bicycle, and pedestrian programs and provides subject matter expertise related to multimodal transportation planning, innovation, technology, and emerging mobility trends.

#### 1.1.1 IMD Mission and Goals

- ► IMD Mission
  - To provide leadership for safe, affordable, and innovative multimodal transportation throughout North Carolina.
- ► IMD Core Goals
  - 1. Increase Access eliminate transportation barriers and ensure all North Carolinians have equal access to opportunities and services.
  - 2. Enhance Quality of Life offer a convenient network of multimodal choices to enhance the quality of life for North Carolinians.
  - 3. Ensure Safety ensure all road users can travel safely by building complete streets and proactively correcting areas susceptible to crashes involving vulnerable road users.
  - 4. Decarbonize Transportation create a multimodal system that minimizes harmful greenhouse gas emissions by providing more safe, convenient, reliable, and clean human-powered and shared mobility options.

#### 1.1.2 Program Authority

The Governor has designated the North Carolina Department of Transportation (NCDOT) as recipient and administrator of the program funds for projects in the small urban and rural areas of North Carolina. This authority was established through legislative action as set forth in Article 2B of Chapter 136 of the North Carolina General Statutes.

IMD shall have principal responsibility and legal authority for the administration of the state managed portions of funding programs outlined in this guidance. Where applicable, IMD shall administer the programs in accordance with the guidance published by the Federal Register and Federal Transit Administration (FTA) circulars and in accordance with existing federal and state regulations pertaining to the administration of federal grants by NCDOT.

#### 1.1.3 Missed Deadline / Incomplete Application

An incomplete application will result in the application being returned for correction. Only complete applications will be reviewed and moved through the review process for approval. If you have questions, please contact your Regional Grant Specialist (RGS) who can provide more information and assistance. See Part 3 for details about the application process for particular grants.

#### 1.2 Funding Eligibility

The eligibility for any particular public transportation funding program in North Carolina varies significantly between different organization types. This interactive guidance document organizes information about funding program eligibility by organization type or organization characteristics. Choose your organization type below to learn more about funding eligibility.

Disclaimer: Eligibility may vary on a case-by-case basis from what is stated in this guidance document.

#### **CHOOSE YOUR ORGANIZATION TYPE**

(Click applicable boxes below)

### **MPO Funding Eligibility**

#### 1.2.1 MPO Funding Eligibility

### MPO

What funding programs could you manage directly as an MPO? (click the buttons below to open the MPO Eligibility Table)

Here are funding programs your partners/member organizations may manage:

5310, SMAP, Urban STI, Urban State Match, Travelers' Aid, ConCPT, and TDM

Click here to see funding eligibility tables for Transit Systems

## **MPO Funding Eligibility**

### 1.2.1.1 MPO Funding Eligibility Table

Funding Program	Eligibility	Federal Share	State Share	Local Match
<u>5303</u>	Yes	80%	0 - 10%	10 - 20%
Capital - Purchase of Service				
5310 Operating	-	-	-	-
5311	-	-	-	<del>-</del>
Urban Advanced Technology	-	-	-	-
Urban STI	-	<del>-</del>	<del>-</del>	-
Rural STI	-	-	-	-
Combined Capital	-	-	-	<del>-</del>
ConCPT CN	-	-	-	-
ConCPT CO	-	<del>-</del>	-	-
RO	-	-	-	-
ROAP	-	-	-	-
SMAP	-	-	-	-
<u>TDM</u>	Maybe	There	will be a separate application fo	r FY26
Travelers' Aid	-	-	-	-
Urban State Match	-	-	-	<del>-</del>
Non-STI Rural Expansion Vehicle	-	-	-	-
Mobility Manager	-	<del>-</del>	-	-
Capital Cost of Contracting	-	-	-	-

Eligible Sources of Local Match

### **Transit System Funding Eligibility**

#### 1.2.2 Transit System Funding Eligibility (1/2)

Click on the name of your system below (list continues on next page) for a list of eligible state and federal transportation funding sources administered by NCDOT and detailed through this guidance document.

#### **Coastal Plains**

Albemarle Regional Health Services (ICPTA)

**Bladen County (BARTS)** 

Brunswick Transit System, Inc.

Cape Fear Public Transportation Authority

(Wave)

**Carteret County** 

**Choanoke Public Transportation Authority** 

(CPTA)

**Columbus County** 

Craven County (CARTS)

**Cumberland County Transit** 

**Dare County** 

Fayetteville Area System of Transit

**Gates County** 

Harnett Area Rural Transit System (HARTS)

Hoke Area Transit Service (HATS)

Hyde County / Tyrrell County

Jacksonville Transit

Onslow United Transit System, Inc. (OUTS)

Pender Adult Services Inc.(PAS)

Richmond Interagency Transportation, Inc.

Robeson County (SEATS)

Sampson County

Scotland County (SCATS)

Washington County (Riverlight Transit)

#### **Eastern Piedmont**

Beaufort County Developmental Center, Inc.

**Chapel Hill Transit** 

**Chatham Transit Network** 

<u>Duplin County</u>

**GoCary** 

GoDurham/Durham County

GoRaleigh

<u>GoTriangle</u>

**Goldsboro-Wayne Transportation Authority** 

GoWake Access

Greene County

Greenville Area Transit

Johnston County Area Transit (JCATS)

Kerr Area (KARTS)

Lee County (COLTS)

**Lenoir County** 

**Lincoln County** 

**Martin County** 

**Moore County** 

Orange County Public Transportation

Person County (PATS)

Pitt County/Pitt Area Transit System

Tar River Transit
Wilson County

Wilson, City of

List continues on next page

### **Transit System Funding Eligibility**

#### 1.2.2 Transit System Funding Eligibility (2/2)

Click on the name of your system below (list continues on next page) for a list of eligible state and federal transportation funding sources administered by NCDOT and detailed through this guidance document.

#### Mountain

Alleghany County

AppalCART Boone

Ashe County Transportation Authority

Asheville Rides Transit

Avery Co. (ACT)

**Buncombe County/Mountain Mobility** 

**Cherokee County** 

Clay County

**EBCI** 

**Graham County** 

Jackson County

**Macon County** 

Madison County Transportation Authority

McDowell County Transportation

Mitchell County Transportation Authority

Mountain Projects Inc. Haywood Co.

**Polk County** 

**Rutherford County Transit** 

Swain County Focal Point on Aging Inc.

Transylvania County

Western Carolina Community Action, Inc.

(WCCA-Apple Country (Henderson County)

Western Carolina Community Action, Inc.

(WCCA-Apple Country (Hendersonville)

Western Piedmont Regional Transit Authority

Wilkes Transportation Authority (WTA)

Yancey County Transportation

#### **Western Piedmont**

<u>Alamance County Transportation Authority</u>

(ACTA)

Anson County Transportation System

**Burlington Link Transit** 

<u>Cabarrus County Transportation Services</u>

(CCTS)

Caswell County

Charlotte Area Transit System

Cleveland County (Transportation Administration

of Cleveland County, Inc.)

Concord CK Rider

**Davidson County Transportation System (DCTS)** 

**Gaston County** 

**Gastonia City** 

**Greensboro Transit Authority** 

**Guilford County Transportation and Mobility** 

Services (TAMS)

**High Point Transit** 

Iredell County (ICATS)

Mecklenburg County (MTS)

Piedmont Authority for Regional Transportation

Randolph County (RCATS)

Rockingham (ADTS)

Rowan Transit System (RTS)

Salisbury Transit System (STS)

Stanly County (SCUSA)

**Union County Transportation** 

Winston-Salem Transit Authority (WSTA)

Yadkin Valley Economic Development District

## Albemarle Regional Health Services (ICPTA) (Rural System) Funding Eligibility

#### 1.2.2.1 Transit System Funding Eligibility Table

Funding Program	Eligibility	Federal Share	State Share	Local Match
5303	-	-	-	-
Capital - Purchase of Service	-	-	-	-
5310 Operating	Yes	50%	0%	50%
<u>5311</u>	Yes	Admin 80%, Operating 50%	Admin 5%, Operating 0%	Admin 15%, Operating 50%
Urban Advanced Technology	-	-	-	-
Urban STI	-	-	-	-
Rural STI*	Yes	80 - 90%	0 - 10%	10 - 20%
Combined Capital	Yes	80%	0 - 10%	10 - 20%
ConCPT CN	3-system coordination required	0%	50%	50%
ConCPT CO	2-system coordination required	0%	50%	50%
<u>RO</u>	Yes	0%	50%	50%
<u>ROAP</u> **	Yes - May be suballocat- ed through the County	0%	EDTAP 100%, EMPL 100%, RGP 100%	EDTAP 0%, EMPL 0%, RGP 0%
SMAP	-	-	-	-
TDM	-	-	-	-
<u>Travelers' Aid</u>	Yes	0%	50%	50%
Urban State Match	-	-	-	-
Non-STI Rural Expansion Vehicle	Yes	80%	0%	20%
Mobility Manager	Yes	80%	10%	10%
Capital Cost of Contracting	Yes	0 - 80% (Varies by Types of Contract)	0-10%	10% - 90% (Varies by Types of Contract)

Eligible Sources of Local Match

<sup>\*</sup> State funding is subject to State appropriations and availability of funds. State funding is not guaranteed until appropriated and disbursed.

<sup>\*\*</sup> ROAP grant has a different application and award schedule, which is subject to an approved State budget before disbursements can be made. ROAP funding goes to each individual County.

# Bladen County (BARTS) (Rural System) Funding Eligibility

#### 1.2.2.1 Transit System Funding Eligibility Table

Funding Program	Eligibility	Federal Share	State Share	Local Match
5303	-	-	-	-
Capital - Purchase of Service	<del>-</del>	<del>-</del>	-	-
5310 Operating	Yes	50%	0%	50%
<u>5311</u>	Yes	Admin 80%, Operating 50%	Admin 5%, Operating 0%	Admin 15%, Operating 50%
Urban Advanced Technology	-	-	-	-
Urban STI	-	-	-	-
Rural STI*	Yes	80 - 90%	0 - 10%	10 - 20%
Combined Capital	Yes	80%	0 - 10%	10 - 20%
ConCPT CN	3-system coordination required	0%	50%	50%
ConCPT CO	2-system coordination required	0%	50%	50%
RO	-	-	-	-
ROAP**	Yes - May be suballocat- ed through the County	0%	EDTAP 100%, EMPL 100%, RGP 100%	EDTAP 0%, EMPL 0%, RGP 0%
SMAP	-	-	-	-
TDM	-	-	-	-
<u>Travelers' Aid</u>	Yes	0%	50%	50%
Urban State Match	-	-	-	-
Non-STI Rural Expansion Vehicle	Yes	80%	0%	20%
Mobility Manager	Yes	80%	10%	10%
Capital Cost of Contracting	Yes	0 - 80% (Varies by Types of Contract)	0-10%	10% - 90% (Varies by Types of Contract)

Eligible Sources of Local Match

<sup>\*</sup> State funding is subject to State appropriations and availability of funds. State funding is not guaranteed until appropriated and disbursed.

<sup>\*\*</sup> ROAP grant has a different application and award schedule, which is subject to an approved State budget before disbursements can be made. ROAP funding goes to each individual County.

## Brunswick Transit System, Inc. (Rural System) Funding Eligibility

#### 1.2.2.1 Transit System Funding Eligibility Table

Funding Program	Eligibility	Federal Share	State Share	Local Match
5303	-	-	-	-
Capital - Purchase of Service	<del>-</del>	-	-	-
5310 Operating	Yes	50%	0%	50%
<u>5311</u>	Yes	Admin 80%, Operating 50%	Admin 5%, Operating 0%	Admin 15%, Operating 50%
Urban Advanced Technology	-	-	-	-
Urban STI	-	-	-	-
Rural STI*	Yes	80 - 90%	0 - 10%	10 - 20%
Combined Capital	Yes	80%	0 - 10%	10 - 20%
ConCPT CN	3-system coordination required	0%	50%	50%
ConCPT CO	2-system coordination required	0%	50%	50%
RO	-	-	-	-
ROAP**	Yes - May be suballocat- ed through the County	0%	EDTAP 100%, EMPL 100%, RGP 100%	EDTAP 0%, EMPL 0%, RGP 0%
SMAP	-	-	-	-
TDM	-	-	-	-
<u>Travelers' Aid</u>	Yes	0%	50%	50%
Urban State Match	-	-	-	-
Non-STI Rural Expansion Vehicle	Yes	80%	0%	20%
Mobility Manager	Yes	80%	10%	10%
Capital Cost of Contracting	Yes	0 - 80% (Varies by Types of Contract)	0-10%	10% - 90% (Varies by Types of Contract)

Eligible Sources of Local Match

<sup>\*</sup> State funding is subject to State appropriations and availability of funds. State funding is not guaranteed until appropriated and disbursed.

<sup>\*\*</sup> ROAP grant has a different application and award schedule, which is subject to an approved State budget before disbursements can be made. ROAP funding goes to each individual County.

# Cape Fear Public Transportation Authority (Wave) (Urban System) Funding Eligibility

#### 1.2.2.1 Transit System Funding Eligibility Table

Funding Program	Eligibility	Federal Share	State Share	Local Match
<u>5303</u>	Yes - May be suballo- cated through MPO	80%	0 - 10%	10 - 20%
Capital - Purchase of Service	-	=	-	=
5310 Operating - Direct Apportionment	Yes - Direct appor- tionment [not NCDOT]	50%	0%	50%
5311	-	-	<del>-</del>	<del>-</del>
<u>Urban Advanced Technology</u>	Yes	-	90%	10%
<u>Urban STI</u> *	Yes	80%	0 - 10%	10 - 20%
Rural STI*	-	-	-	-
Combined Capital	<del>-</del>	-	-	<del>-</del>
ConCPT CN	3-system coordination required	0%	50%	50%
ConCPT CO	2-system coordination required	0%	50%	50%
RO	-	-	-	-
ROAP**	Yes - May be suballocat- ed through the County	0%	EDTAP 100%, EMPL 100%, RGP 100%	EDTAP 0%, EMPL 0%, RGP 0%
SMAP**	Yes	0%	50%	50%
<u>TDM</u>	Yes	There	will be a separate application fo	r FY26
<u>Travelers' Aid</u>	Yes	0%	50%	50%
<u>Urban State Match</u>	Yes	0%	10%	Variable
Non-STI Rural Expansion Vehicle	-	-	-	-
Mobility Manager	-	-	-	-
Capital Cost of Contracting	-	-	-	-

Eligible Sources of Local Match

<sup>\*</sup> State funding is subject to State appropriations and availability of funds. State funding is not guaranteed until appropriated and disbursed.

<sup>\*\*</sup> ROAP and SMAP grants have a different application and award schedule, which is subject to an approved State budget before disbursements can be made. ROAP funding goes to each individual County.

# **Carteret County (Rural System) Funding Eligibility**

#### 1.2.2.1 Transit System Funding Eligibility Table

Funding Program	Eligibility	Federal Share	State Share	Local Match
5303	-	-	-	-
Capital - Purchase of Service	<del>-</del>	<del>-</del>	-	-
5310 Operating	Yes	50%	0%	50%
<u>5311</u>	Yes	Admin 80%, Operating 50%	Admin 5%, Operating 0%	Admin 15%, Operating 50%
Urban Advanced Technology	-	-	-	-
Urban STI	-	-	-	-
Rural STI*	Yes	80 - 90%	0 - 10%	10 - 20%
Combined Capital	Yes	80%	0 - 10%	10 - 20%
ConCPT CN	3-system coordination required	0%	50%	50%
ConCPT CO	2-system coordination required	0%	50%	50%
RO	-	-	-	-
ROAP**	Yes - May be suballocat- ed through the County	0%	EDTAP 100%, EMPL 100%, RGP 100%	EDTAP 0%, EMPL 0%, RGP 0%
SMAP	-	-	-	-
TDM	-	-	-	-
<u>Travelers' Aid</u>	Yes	0%	50%	50%
Urban State Match	-	-	-	-
Non-STI Rural Expansion Vehicle	Yes	80%	0%	20%
Mobility Manager	Yes	80%	10%	10%
Capital Cost of Contracting	Yes	0 - 80% (Varies by Types of Contract)	0-10%	10% - 90% (Varies by Types of Contract)

Eligible Sources of Local Match

<sup>\*</sup> State funding is subject to State appropriations and availability of funds. State funding is not guaranteed until appropriated and disbursed.

<sup>\*\*</sup> ROAP grant has a different application and award schedule, which is subject to an approved State budget before disbursements can be made. ROAP funding goes to each individual County.

## Choanoke Public Transportation Authority (CPTA) (Rural System) Funding Eligibility

#### 1.2.2.1 Transit System Funding Eligibility Table

Funding Program	Eligibility	Federal Share	State Share	Local Match
5303	-	-	-	-
Capital - Purchase of Service	<del>-</del>	<del>-</del>	-	-
5310 Operating	Yes	50%	0%	50%
<u>5311</u>	Yes	Admin 80%, Operating 50%	Admin 5%, Operating 0%	Admin 15%, Operating 50%
Urban Advanced Technology	-	-	-	-
Urban STI	-	-	-	-
Rural STI*	Yes	80 - 90%	0 - 10%	10 - 20%
Combined Capital	Yes	80%	0 - 10%	10 - 20%
ConCPT CN	3-system coordination required	0%	50%	50%
ConCPT CO	2-system coordination required	0%	50%	50%
<u>RO</u>	Yes	0%	50%	50%
ROAP**	Yes - May be suballocat- ed through the County	0%	EDTAP 100%, EMPL 100%, RGP 100%	EDTAP 0%, EMPL 0%, RGP 0%
SMAP	-	-	-	-
TDM	-	-	-	-
<u>Travelers' Aid</u>	Yes	0%	50%	50%
Urban State Match	-	-	-	-
Non-STI Rural Expansion Vehicle	Yes	80%	0%	20%
Mobility Manager	Yes	80%	10%	10%
Capital Cost of Contracting	Yes	0 - 80% (Varies by Types of Contract)	0-10%	10% - 90% (Varies by Types of Contract)

Eligible Sources of Local Match

<sup>\*</sup> State funding is subject to State appropriations and availability of funds. State funding is not guaranteed until appropriated and disbursed.

<sup>\*\*</sup> ROAP grant has a different application and award schedule, which is subject to an approved State budget before disbursements can be made. ROAP funding goes to each individual County.

# **Columbus County (Rural System) Funding Eligibility**

#### 1.2.2.1 Transit System Funding Eligibility Table

Funding Program	Eligibility	Federal Share	State Share	Local Match
5303	-	-	-	-
Capital - Purchase of Service	<del>-</del>	<del>-</del>	-	-
5310 Operating	Yes	50%	0%	50%
<u>5311</u>	Yes	Admin 80%, Operating 50%	Admin 5%, Operating 0%	Admin 15%, Operating 50%
Urban Advanced Technology	-	-	-	-
Urban STI	-	-	<del>-</del>	-
Rural STI*	Yes	80 - 90%	0 - 10%	10 - 20%
Combined Capital	Yes	80%	0 - 10%	10 - 20%
ConCPT CN	3-system coordination required	0%	50%	50%
ConCPT CO	2-system coordination required	0%	50%	50%
RO	-	-	-	-
ROAP**	Yes - May be suballocated through the County	0%	EDTAP 100%, EMPL 100%, RGP 100%	EDTAP 0%, EMPL 0%, RGP 0%
SMAP	-	-	-	-
TDM	-	-	-	-
<u>Travelers' Aid</u>	Yes	0%	50%	50%
Urban State Match	-	-	-	-
Non-STI Rural Expansion Vehicle	Yes	80%	0%	20%
Mobility Manager	Yes	80%	10%	10%
Capital Cost of Contracting	Yes	0 - 80% (Varies by Types of Contract)	0-10%	10% - 90% (Varies by Types of Contract)

Eligible Sources of Local Match

<sup>\*</sup> State funding is subject to State appropriations and availability of funds. State funding is not guaranteed until appropriated and disbursed.

<sup>\*\*</sup> ROAP grant has a different application and award schedule, which is subject to an approved State budget before disbursements can be made. ROAP funding goes to each individual County.

# **Craven County (CARTS) (Small Urban System) Funding Eligibility**

#### 1.2.2.1 Transit System Funding Eligibility Table

Funding Program	Eligibility	Federal Share	State Share	Local Match
5303	-	-	-	-
Capital - Purchase of Service	<del>-</del>	-	-	-
5310 Operating	Yes	50%	0%	50%
<u>5311</u>	Yes	Admin 80%, Operating 50%	Admin 5%, Operating 0%	Admin 15%, Operating 50%
Urban Advanced Technology	-	-	-	-
<u>Urban STI</u> *	Yes	80%	0 - 10%	10 - 20%
Rural STI	-	-	-	-
Combined Capital	Yes	80%	0 - 10%	10 - 20%
ConCPT CN	3-system coordination required	0%	50%	50%
ConCPT CO	2-system coordination required	0%	50%	50%
<u>RO</u>	Yes	0%	50%	50%
ROAP**	Yes - May be suballocat- ed through the County	0%	EDTAP 100%, EMPL 100%, RGP 100%	EDTAP 0%, EMPL 0%, RGP 0%
SMAP**	Yes	0%	50%	50%
TDM	-	-	-	-
Travelers' Aid	Yes	0%	50%	50%
<u>Urban State Match</u>	Yes	0%	10%	Variable
Non-STI Rural Expansion Vehicle	Yes	80%	0%	20%
Mobility Manager	Yes	80%	10%	10%
Capital Cost of Contracting	Yes	0 - 80% (Varies by Types of Contract)	0-10%	10% - 90% (Varies by Types of Contract)

Eligible Sources of Local Match

<sup>\*</sup> State funding is subject to State appropriations and availability of funds. State funding is not guaranteed until appropriated and disbursed.

<sup>\*\*</sup> ROAP and SMAP grant has a different application and award schedule, which is subject to an approved State budget before disbursements can be made. ROAP funding goes to each individual County.

# **Cumberland County Transit (Rural System) Funding Eligibility**

#### 1.2.2.1 Transit System Funding Eligibility Table

Funding Program	Eligibility	Federal Share	State Share	Local Match
5303	-	-	-	-
Capital - Purchase of Service	-	-	-	-
5310 Operating	Yes	50%	0%	50%
<u>5311</u>	Yes	Admin 80%, Operating 50%	Admin 5%, Operating 0%	Admin 15%, Operating 50%
Urban Advanced Technology	-	-	-	-
Urban STI	-	-	-	-
Rural STI	Yes	80 - 90%	0 - 10%	10 - 20%
Combined Capital	Yes	80%	0 - 10%	10 - 20%
ConCPT CN	3-system coordination required	0%	50%	50%
ConCPT CO	2-system coordination required	0%	50%	50%
RO	-	-	-	-
ROAP**	Yes - May be suballocat- ed through the County	0%	EDTAP 100%, EMPL 100%, RGP 100%	EDTAP 0%, EMPL 0%, RGP 0%
SMAP	-	-	-	-
TDM	-	-	-	-
<u>Travelers' Aid</u>	Yes	0%	50%	50%
Urban State Match	-	-	-	-
Non-STI Rural Expansion Vehicle	Yes	80%	0%	20%
Mobility Manager	Yes	80%	10%	10%
Capital Cost of Contracting	Yes	0 - 80% (Varies by Types of Contract)	0-10%	10% - 90% (Varies by Types of Contract)

Eligible Sources of Local Match

<sup>\*</sup> State funding is subject to State appropriations and availability of funds. State funding is not guaranteed until appropriated and disbursed.

<sup>\*\*</sup> ROAP grant has a different application and award schedule, which is subject to an approved State budget before disbursements can be made. ROAP funding goes to each individual County.

## **Dare County (Rural System) Funding Eligibility**

#### 1.2.2.1 Transit System Funding Eligibility Table

Funding Program	Eligibility	Federal Share	State Share	Local Match
5303	-	-	-	-
Capital - Purchase of Service	-	-	-	-
5310 Operating	Yes	50%	0%	50%
<u>5311</u>	Yes	Admin 80%, Operating 50%	Admin 5%, Operating 0%	Admin 15%, Operating 50%
Urban Advanced Technology	-	-	-	-
Urban STI	-	-	-	-
Rural STI*	Yes	80 - 90%	0 - 10%	10 - 20%
Combined Capital	Yes	80%	0 - 10%	10 - 20%
ConCPT CN	3-system coordination required	0%	50%	50%
ConCPT CO	2-system coordination required	0%	50%	50%
RO	-	-	-	-
ROAP**	Yes - May be suballocat- ed through the County	0%	EDTAP 100%, EMPL 100%, RGP 100%	EDTAP 0%, EMPL 0%, RGP 0%
SMAP	-	-	-	-
TDM	-	-	-	-
<u>Travelers' Aid</u>	Yes	0%	50%	50%
Urban State Match	-	-	-	-
Non-STI Rural Expansion Vehicle	Yes	80%	0%	20%
Mobility Manager	Yes	80%	10%	10%
Capital Cost of Contracting	Yes	0 - 80% (Varies by Types of Contract)	0-10%	10% - 90% (Varies by Types of Contract)

Eligible Sources of Local Match

<sup>\*</sup> State funding is subject to State appropriations and availability of funds. State funding is not guaranteed until appropriated and disbursed.

<sup>\*\*</sup> ROAP grant has a different application and award schedule, which is subject to an approved State budget before disbursements can be made. ROAP funding goes to each individual County.

# Fayetteville Area System of Transit (Urban System) Funding Eligibility

#### 1.2.2.1 Transit System Funding Eligibility Table

Funding Program	Eligibility	Federal Share	State Share	Local Match
<u>5303</u>	Yes - May be suballo- cated through MPO	80%	0 - 10%	10 - 20%
Capital - Purchase of Service	-	=	-	=
5310 Operating - Direct Apportionment	Yes - Direct appor- tionment [not NCDOT]	50%	0%	50%
5311	-	-	<del>-</del>	<del>-</del>
<u>Urban Advanced Technology</u>	Yes	-	90%	10%
<u>Urban STI</u> *	Yes	80%	0 - 10%	10 - 20%
Rural STI*	-	-	-	-
Combined Capital	<del>-</del>	-	<del>-</del>	<del>-</del>
ConCPT CN	3-system coordination required	0%	50%	50%
ConCPT CO	2-system coordination required	0%	50%	50%
<u>RO</u>	Yes	0%	50%	50%
<u>ROAP</u> **	Yes - May be suballocat- ed through the County	0%	EDTAP 100%, EMPL 100%, RGP 100%	EDTAP 0%, EMPL 0%, RGP 0%
SMAP**	Yes	0%	50%	50%
<u>TDM</u>	Yes	There	will be a separate application fo	r FY26
<u>Travelers' Aid</u>	Yes	0%	50%	50%
<u>Urban State Match</u>	Yes	0%	10%	Variable
Non-STI Rural Expansion Vehicle	-	-	-	-
Mobility Manager	-	-	-	-
Capital Cost of Contracting	-	-	-	-

Eligible Sources of Local Match

<sup>\*</sup> State funding is subject to State appropriations and availability of funds. State funding is not guaranteed until appropriated and disbursed.

<sup>\*\*</sup> ROAP and SMAP grants have a different application and award schedule, which is subject to an approved State budget before disbursements can be made. ROAP funding goes to each individual County.

# **Gates County (Rural System) Funding Eligibility**

#### 1.2.2.1 Transit System Funding Eligibility Table

Funding Program	Eligibility	Federal Share	State Share	Local Match
5303	-	-	-	-
Capital - Purchase of Service	<del>-</del>	<del>-</del>	-	-
5310 Operating	Yes	50%	0%	50%
<u>5311</u>	Yes	Admin 80%, Operating 50%	Admin 5%, Operating 0%	Admin 15%, Operating 50%
Urban Advanced Technology	-	-	-	-
Urban STI	-	-	-	-
Rural STI	Yes	80 - 90%	0 - 10%	10 - 20%
Combined Capital	Yes	80%	0 - 10%	10 - 20%
ConCPT CN	3-system coordination required	0%	50%	50%
ConCPT CO	2-system coordination required	0%	50%	50%
RO	-	-	-	-
ROAP**	Yes - May be suballocat- ed through the County	0%	EDTAP 100%, EMPL 100%, RGP 100%	EDTAP 0%, EMPL 0%, RGP 0%
SMAP	-	-	-	-
TDM	-	-	-	-
Travelers' Aid	Yes	0%	50%	50%
Urban State Match	<del>-</del>	<del>-</del>	<del>-</del>	-
Non-STI Rural Expansion Vehicle	Yes	80%	0%	20%
Mobility Manager	Yes	80%	10%	10%
Capital Cost of Contracting	Yes	0 - 80% (Varies by Types of Contract)	0-10%	10% - 90% (Varies by Types of Contract)

Eligible Sources of Local Match

<sup>\*</sup> State funding is subject to State appropriations and availability of funds. State funding is not guaranteed until appropriated and disbursed.

<sup>\*\*</sup> ROAP grant has a different application and award schedule, which is subject to an approved State budget before disbursements can be made. ROAP funding goes to each individual County.

# Harnett Area Rural Transit System (HARTS) (Rural System) Funding Eligibility

#### 1.2.2.1 Transit System Funding Eligibility Table

Funding Program	Eligibility	Federal Share	State Share	Local Match
5303	-	-	-	-
Capital - Purchase of Service	-	-	-	-
5310 Operating	Yes	50%	0%	50%
<u>5311</u>	Yes	Admin 80%, Operating 50%	Admin 5%, Operating 0%	Admin 15%, Operating 50%
Urban Advanced Technology	-	-	-	-
Urban STI	-	-	-	-
Rural STI	Yes	80 - 90%	0 - 10%	10 - 20%
Combined Capital	Yes	80%	0 - 10%	10 - 20%
ConCPT CN	3-system coordination required	0%	50%	50%
ConCPT CO	2-system coordination required	0%	50%	50%
RO	-	-	-	-
ROAP**	Yes - May be suballocat- ed through the County	0%	EDTAP 100%, EMPL 100%, RGP 100%	EDTAP 0%, EMPL 0%, RGP 0%
SMAP	-	-	-	-
TDM	-	-	-	-
<u>Travelers' Aid</u>	Yes	0%	50%	50%
Urban State Match	-	-	-	-
Non-STI Rural Expansion Vehicle	Yes	80%	0%	20%
Mobility Manager	Yes	80%	10%	10%
Capital Cost of Contracting	Yes	0 - 80% (Varies by Types of Contract)	0-10%	10% - 90% (Varies by Types of Contract)

Eligible Sources of Local Match

<sup>\*</sup> State funding is subject to State appropriations and availability of funds. State funding is not guaranteed until appropriated and disbursed.

<sup>\*\*</sup> ROAP grant has a different application and award schedule, which is subject to an approved State budget before disbursements can be made. ROAP funding goes to each individual County.

# **Hoke Area Transit System (HATS)** (Rural System) Funding Eligibility

### 1.2.2.1 Transit System Funding Eligibility Table

Funding Program	Eligibility	Federal Share	State Share	Local Match
5303	-	-	-	-
Capital - Purchase of Service	<del>-</del>	<del>-</del>	-	-
5310 Operating	Yes	50%	0%	50%
<u>5311</u>	Yes	Admin 80%, Operating 50%	Admin 5%, Operating 0%	Admin 15%, Operating 50%
Urban Advanced Technology	-	-	-	-
Urban STI	-	-	<del>-</del>	-
Rural STI	Yes	80 - 90%	0 - 10%	10 - 20%
Combined Capital	Yes	80%	0 - 10%	10 - 20%
ConCPT CN	3-system coordination required	0%	50%	50%
ConCPT CO	2-system coordination required	0%	50%	50%
RO	-	-	-	-
ROAP**	Yes - May be suballocated through the County	0%	EDTAP 100%, EMPL 100%, RGP 100%	EDTAP 0%, EMPL 0%, RGP 0%
SMAP	-	-	-	-
TDM	-	-	-	-
Travelers' Aid	Yes	0%	50%	50%
Urban State Match	-	-	-	-
Non-STI Rural Expansion Vehicle	Yes	80%	0%	20%
Mobility Manager	Yes	80%	10%	10%
Capital Cost of Contracting	Yes	0 - 80% (Varies by Types of Contract)	0-10%	10% - 90% (Varies by Types of Contract)

Eligible Sources of Local Match

<sup>\*</sup> State funding is subject to State appropriations and availability of funds. State funding is not guaranteed until appropriated and disbursed.

# Hyde County / Tyrrell County (Rural System) Funding Eligibility

#### 1.2.2.1 Transit System Funding Eligibility Table

Funding Program	Eligibility	Federal Share	State Share	Local Match
5303	-	-	-	-
Capital - Purchase of Service	-	-	-	-
5310 Operating	Yes	50%	0%	50%
<u>5311</u>	Yes	Admin 80%, Operating 50%	Admin 5%, Operating 0%	Admin 15%, Operating 50%
Urban Advanced Technology	-	-	-	-
Urban STI	-	-	-	-
Rural STI	Yes	80 - 90%	0 - 10%	10 - 20%
Combined Capital	Yes	80%	0 - 10%	10 - 20%
ConCPT CN	3-system coordination required	0%	50%	50%
ConCPT CO	2-system coordination required	0%	50%	50%
RO	-	-	-	-
ROAP**	Yes - May be suballocat- ed through the County	0%	EDTAP 100%, EMPL 100%, RGP 100%	EDTAP 0%, EMPL 0%, RGP 0%
SMAP	-	-	-	-
TDM	-	-	-	-
<u>Travelers' Aid</u>	Yes	0%	50%	50%
Urban State Match	-	-	-	-
Non-STI Rural Expansion Vehicle	Yes	80%	0%	20%
Mobility Manager	Yes	80%	10%	10%
Capital Cost of Contracting	Yes	0 - 80% (Varies by Types of Contract)	0-10%	10% - 90% (Varies by Types of Contract)

Eligible Sources of Local Match

<sup>\*</sup> State funding is subject to State appropriations and availability of funds. State funding is not guaranteed until appropriated and disbursed.

<sup>\*\*</sup> ROAP grant has a different application and award schedule, which is subject to an approved State budget before disbursements can be made. ROAP funding goes to each individual County.

# Jacksonville Transit (Small Urban System) Funding Eligibility

#### 1.2.2.1 Transit System Funding Eligibility Table

Funding Program	Eligibility	Federal Share	State Share	Local Match
5303	-	-	-	-
Capital - Purchase of Service	<del>-</del>	<del>-</del>	-	-
5310 Operating	-	-	-	-
5311	-	-	-	<del>-</del>
Urban Advanced Technology	-	-	-	-
<u>Urban STI</u> *	Yes	80%	0 - 10%	10 - 20%
Rural STI	-	-	-	-
Combined Capital	-	-	<del>-</del>	<del>-</del>
ConCPT CN	3-system coordination required	0%	50%	50%
ConCPT CO	2-system coordination required	0%	50%	50%
RO	-	-	-	-
ROAP	-	-	-	-
SMAP**	Yes	0%	50%	50%
TDM	-	-	-	-
Travelers' Aid	Yes	0%	50%	50%
<u>Urban State Match</u>	Yes	0%	10%	Variable
Non-STI Rural Expansion Vehicle	Yes	80%	0%	20%
Mobility Manager	-	<del>-</del>	-	<del>-</del>
Capital Cost of Contracting	-	-	-	-

Eligible Sources of Local Match

<sup>\*</sup> State funding is subject to State appropriations and availability of funds. State funding is not guaranteed until appropriated and disbursed.

<sup>\*\*</sup> SMAP grant has a different application and award schedule, which is subject to an approved State budget before disbursements can be made. ROAP funding goes to each individual County.

## Onslow United Transit System, Inc. (OUTS) (Rural System) Funding Eligibility

#### 1.2.2.1 Transit System Funding Eligibility Table

Funding Program	Eligibility	Federal Share	State Share	Local Match
5303	-	-	-	-
Capital - Purchase of Service	<del>-</del>	<del>-</del>	-	-
5310 Operating	Yes	50%	0%	50%
<u>5311</u>	Yes	Admin 80%, Operating 50%	Admin 5%, Operating 0%	Admin 15%, Operating 50%
Urban Advanced Technology	-	-	-	-
Urban STI	-	-	<del>-</del>	-
Rural STI	Yes	80 - 90%	0 - 10%	10 - 20%
Combined Capital	Yes	80%	0 - 10%	10 - 20%
ConCPT CN	3-system coordination required	0%	50%	50%
ConCPT CO	2-system coordination required	0%	50%	50%
RO	-	-	-	-
ROAP**	Yes - May be suballocated through the County	0%	EDTAP 100%, EMPL 100%, RGP 100%	EDTAP 0%, EMPL 0%, RGP 0%
SMAP	-	-	-	-
TDM	-	-	-	-
Travelers' Aid	Yes	0%	50%	50%
Urban State Match	-	-	-	-
Non-STI Rural Expansion Vehicle	Yes	80%	0%	20%
Mobility Manager	Yes	80%	10%	10%
Capital Cost of Contracting	Yes	0 - 80% (Varies by Types of Contract)	0-10%	10% - 90% (Varies by Types of Contract)

Eligible Sources of Local Match

<sup>\*</sup> State funding is subject to State appropriations and availability of funds. State funding is not guaranteed until appropriated and disbursed.

<sup>\*\*</sup> ROAP grant has a different application and award schedule, which is subject to an approved State budget before disbursements can be made. ROAP funding goes to each individual County.

# Pender Adult Services Inc. (PAS) (Rural System) Funding Eligibility

### 1.2.2.1 Transit System Funding Eligibility Table

Funding Program	Eligibility	Federal Share	State Share	Local Match
5303	-	-	-	-
Capital - Purchase of Service	-	-	-	-
5310 Operating	Yes	50%	0%	50%
<u>5311</u>	Yes	Admin 80%, Operating 50%	Admin 5%, Operating 0%	Admin 15%, Operating 50%
Urban Advanced Technology	-	-	-	-
Urban STI	-	-	-	-
Rural STI	Yes	80 - 90%	0 - 10%	10 - 20%
Combined Capital	Yes	80%	0 - 10%	10 - 20%
ConCPT CN	3-system coordination required	0%	50%	50%
ConCPT CO	2-system coordination required	0%	50%	50%
<u>RO</u>	Yes	0%	50%	50%
ROAP				
SMAP	-	-	-	-
TDM	-	-	-	-
Travelers' Aid	Yes	0%	50%	50%
Urban State Match	-	-	-	-
Non-STI Rural Expansion Vehicle	Yes	80%	0%	20%
Mobility Manager	Yes	80%	10%	10%
Capital Cost of Contracting	Yes	0 - 80% (Varies by Types of Contract)	0-10%	10% - 90% (Varies by Types of Contract)

Eligible Sources of Local Match

<sup>\*</sup> State funding is subject to State appropriations and availability of funds. State funding is not guaranteed until appropriated and disbursed.

# Richmond Interagency Transportation, Inc. (Rural System) Funding Eligibility

### 1.2.2.1 Transit System Funding Eligibility Table

Funding Program	Eligibility	Federal Share	State Share	Local Match
5303	-	-	-	-
Capital - Purchase of Service	-	-	-	-
5310 Operating	Yes	50%	0%	50%
<u>5311</u>	Yes	Admin 80%, Operating 50%	Admin 5%, Operating 0%	Admin 15%, Operating 50%
Urban Advanced Technology	-	-	-	-
Urban STI	-	-	-	<del>-</del>
Rural STI	Yes	80 - 90%	0 - 10%	10 - 20%
Combined Capital	Yes	80%	0 - 10%	10 - 20%
ConCPT CN	3-system coordination required	0%	50%	50%
ConCPT CO	2-system coordination required	0%	50%	50%
<u>RO</u>	Yes	0%	50%	50%
ROAP	<del>-</del>	<del>-</del>	-	<del>-</del>
SMAP	-	-	-	-
TDM	-	<del>-</del>	-	-
<u>Travelers' Aid</u>	Yes	0%	50%	50%
Urban State Match	-	-	-	-
Non-STI Rural Expansion Vehicle	Yes	80%	0%	20%
Mobility Manager	Yes	80%	10%	10%
Capital Cost of Contracting	Yes	0 - 80% (Varies by Types of Contract)	0-10%	10% - 90% (Varies by Types of Contract)

Eligible Sources of Local Match

<sup>\*</sup> State funding is subject to State appropriations and availability of funds. State funding is not guaranteed until appropriated and disbursed.

# Robeson County (SEATS) (Rural System) Funding Eligibility

### 1.2.2.1 Transit System Funding Eligibility Table

Funding Program	Eligibility	Federal Share	State Share	Local Match
5303	-	-	-	-
Capital - Purchase of Service	-	-	-	-
5310 Operating	Yes	50%	0%	50%
<u>5311</u>	Yes	Admin 80%, Operating 50%	Admin 5%, Operating 0%	Admin 15%, Operating 50%
Urban Advanced Technology	-	-	-	-
Urban STI	-	-	-	-
Rural STI	Yes	80 - 90%	0 - 10%	10 - 20%
Combined Capital	Yes	80%	0 - 10%	10 - 20%
ConCPT CN	3-system coordination required	0%	50%	50%
ConCPT CO	2-system coordination required	0%	50%	50%
<u>RO</u>	Yes	0%	50%	50%
ROAP	-	-	-	-
SMAP	-	-	-	-
TDM	-	-	-	-
Travelers' Aid	Yes	0%	50%	50%
Urban State Match	-	-	-	=
Non-STI Rural Expansion Vehicle	Yes	80%	0%	20%
Mobility Manager	Yes	80%	10%	10%
Capital Cost of Contracting	Yes	0 - 80% (Varies by Types of Contract)	0-10%	10% - 90% (Varies by Types of Contract)

Eligible Sources of Local Match

<sup>\*</sup> State funding is subject to State appropriations and availability of funds. State funding is not guaranteed until appropriated and disbursed.

# Sampson County (Rural System) Funding Eligibility

### 1.2.2.1 Transit System Funding Eligibility Table

Funding Program	Eligibility	Federal Share	State Share	Local Match
5303	-	-	-	-
Capital - Purchase of Service	-	-	-	-
5310 Operating	Yes	50%	0%	50%
<u>5311</u>	Yes	Admin 80%, Operating 50%	Admin 5%, Operating 0%	Admin 15%, Operating 50%
Urban Advanced Technology	-	-	-	-
Urban STI	-	-	-	-
Rural STI	Yes	80 - 90%	0 - 10%	10 - 20%
Combined Capital	Yes	80%	0 - 10%	10 - 20%
ConCPT CN	3-system coordination required	0%	50%	50%
ConCPT CO	2-system coordination required	0%	50%	50%
<u>RO</u>	Yes	0%	50%	50%
ROAP	-	-	-	-
SMAP	-	-	-	-
TDM	-	-	-	-
Travelers' Aid	Yes	0%	50%	50%
Urban State Match	-	-	-	-
Non-STI Rural Expansion Vehicle	Yes	80%	0%	20%
Mobility Manager	Yes	80%	10%	10%
Capital Cost of Contracting	Yes	0 - 80% (Varies by Types of Contract)	0-10%	10% - 90% (Varies by Types of Contract)

Eligible Sources of Local Match

<sup>\*</sup> State funding is subject to State appropriations and availability of funds. State funding is not guaranteed until appropriated and disbursed.

# Scotland County (SCATS) (Rural System) Funding Eligibility

### 1.2.2.1 Transit System Funding Eligibility Table

Funding Program	Eligibility	Federal Share	State Share	Local Match
5303	-	-	-	-
Capital - Purchase of Service	-	-	-	-
5310 Operating	Yes	50%	0%	50%
<u>5311</u>	Yes	Admin 80%, Operating 50%	Admin 5%, Operating 0%	Admin 15%, Operating 50%
Urban Advanced Technology	-	-	-	-
Urban STI	-	-	-	-
Rural STI	Yes	80 - 90%	0 - 10%	10 - 20%
Combined Capital	Yes	80%	0 - 10%	10 - 20%
ConCPT CN	3-system coordination required	0%	50%	50%
ConCPT CO	2-system coordination required	0%	50%	50%
<u>RO</u>	Yes	0%	50%	50%
ROAP	-	-	-	-
SMAP	-	-	-	-
TDM	-	-	-	-
Travelers' Aid	Yes	0%	50%	50%
Urban State Match	-	-	-	-
Non-STI Rural Expansion Vehicle	Yes	80%	0%	20%
Mobility Manager	Yes	80%	10%	10%
Capital Cost of Contracting	Yes	0 - 80% (Varies by Types of Contract)	0-10%	10% - 90% (Varies by Types of Contract)

Eligible Sources of Local Match

<sup>\*</sup> State funding is subject to State appropriations and availability of funds. State funding is not guaranteed until appropriated and disbursed.

# Washington County (Riverlight Transit) (Rural System) Funding Eligibility

#### 1.2.2.1 Transit System Funding Eligibility Table

Funding Program	Eligibility	Federal Share	State Share	Local Match
5303	-	-	-	-
Capital - Purchase of Service	<del>-</del>	-	-	-
5310 Operating	Yes	50%	0%	50%
<u>5311</u>	Yes	Admin 80%, Operating 50%	Admin 5%, Operating 0%	Admin 15%, Operating 50%
Urban Advanced Technology	-	-	-	-
Urban STI	<del>-</del>	-	-	-
Rural STI*	Yes	80 - 90%	0 - 10%	10 - 20%
Combined Capital	Yes	80%	0 - 10%	10 - 20%
ConCPT CN	3-system coordination required	0%	50%	50%
ConCPT CO	2-system coordination required	0%	50%	50%
RO	-	-	-	-
ROAP**	Yes - May be suballocat- ed through the County	0%	EDTAP 100%, EMPL 100%, RGP 100%	EDTAP 0%, EMPL 0%, RGP 0%
SMAP	-	-	-	-
TDM	-	-	-	-
Travelers' Aid	Yes	0%	50%	50%
Urban State Match	-	=	-	-
Non-STI Rural Expansion Vehicle	Yes	80%	0%	20%
Mobility Manager	Yes	80%	10%	10%
Capital Cost of Contracting	Yes	0 - 80% (Varies by Types of Contract)	0-10%	10% - 90% (Varies by Types of Contract)

Eligible Sources of Local Match

<sup>\*</sup> State funding is subject to State appropriations and availability of funds. State funding is not guaranteed until appropriated and disbursed.

<sup>\*\*</sup> ROAP grant has a different application and award schedule, which is subject to an approved State budget before disbursements can be made. ROAP funding goes to each individual County.

# Beaufort County Developmental Center, Inc. (Rural System) Funding Eligibility

#### 1.2.2.1 Transit System Funding Eligibility Table

Funding Program	Eligibility	Federal Share	State Share	Local Match
5303	-	-	-	-
Capital - Purchase of Service	<del>-</del>	<del>-</del>	-	-
5310 Operating	Yes	50%	0%	50%
<u>5311</u>	Yes	Admin 80%, Operating 50%	Admin 5%, Operating 0%	Admin 15%, Operating 50%
Urban Advanced Technology	-	-	-	-
Urban STI	-	-	-	-
Rural STI	Yes	80 - 90%	0 - 10%	10 - 20%
Combined Capital	Yes	80%	0 - 10%	10 - 20%
ConCPT CN	3-system coordination required	0%	50%	50%
ConCPT CO	2-system coordination required	0%	50%	50%
RO	-	-	-	-
ROAP**	Yes - May be suballocat- ed through the County	0%	EDTAP 100%, EMPL 100%, RGP 100%	EDTAP 0%, EMPL 0%, RGP 0%
SMAP	-	-	-	-
TDM	-	-	-	-
Travelers' Aid	Yes	0%	50%	50%
Urban State Match	-	-	-	-
Non-STI Rural Expansion Vehicle	Yes	80%	0%	20%
Mobility Manager	Yes	80%	10%	10%
Capital Cost of Contracting	Yes	0 - 80% (Varies by Types of Contract)	0-10%	10% - 90% (Varies by Types of Contract)

Eligible Sources of Local Match

<sup>\*</sup> State funding is subject to State appropriations and availability of funds. State funding is not guaranteed until appropriated and disbursed.

<sup>\*\*</sup> ROAP grant has a different application and award schedule, which is subject to an approved State budget before disbursements can be made. ROAP funding goes to each individual County.

# **Chapel Hill Transit (Urban System) Funding Eligibility**

#### 1.2.2.1 Transit System Funding Eligibility Table

Funding Program	Eligibility	Federal Share	State Share	Local Match
<u>5303</u>	Yes - May be suballo- cated through MPO	80%	0 - 10%	10 - 20%
Capital - Purchase of Service	-	-	-	-
5310 Operating - Direct Apportionment	Yes - Direct appor- tionment [not NCDOT]	50%	0%	50%
5311	-	-	-	-
<u>Urban Advanced Technology</u>	Yes	-	90%	10%
<u>Urban STI</u> *	Yes	80%	0 - 10%	10 - 20%
Rural STI*	-	-	-	-
Combined Capital	-	-	-	-
ConCPT CN	3-system coordination required	0%	50%	50%
ConCPT CO	2-system coordination required	0%	50%	50%
RO	-	-	-	-
ROAP	-	-	=	=
SMAP**	Yes	0%	50%	50%
<u>TDM</u>	Yes	There will be a separate application for FY26		
Travelers' Aid	Yes	0%	50%	50%
<u>Urban State Match</u>	Yes	0%	10%	Variable
Non-STI Rural Expansion Vehicle	-	-	-	-
Mobility Manager	-	=	<del>-</del>	-
Capital Cost of Contracting	-	-	-	-

Eligible Sources of Local Match

<sup>\*</sup> State funding is subject to State appropriations and availability of funds. State funding is not guaranteed until appropriated and disbursed.

<sup>\*\*</sup> SMAP grants have a different application and award schedule, which is subject to an approved State budget before disbursements can be made.

# **Chatham Transit Network (Rural System) Funding Eligibility**

#### 1.2.2.1 Transit System Funding Eligibility Table

Funding Program	Eligibility	Federal Share	State Share	Local Match
5303	-	-	-	-
Capital - Purchase of Service	-	-	-	-
5310 Operating	Yes	50%	0%	50%
<u>5311</u>	Yes	Admin 80%, Operating 50%	Admin 5%, Operating 0%	Admin 15%, Operating 50%
Urban Advanced Technology	-	-	-	-
Urban STI	-	-	-	-
Rural STI	Yes	80 - 90%	0 - 10%	10 - 20%
Combined Capital	Yes	80%	0 - 10%	10 - 20%
ConCPT CN	3-system coordination required	0%	50%	50%
ConCPT CO	2-system coordination required	0%	50%	50%
RO	-	-	-	-
ROAP**	Yes - May be suballocat- ed through the County	0%	EDTAP 100%, EMPL 100%, RGP 100%	EDTAP 0%, EMPL 0%, RGP 0%
SMAP	-	-	-	-
TDM	-	-	-	-
<u>Travelers' Aid</u>	Yes	0%	50%	50%
Urban State Match	-	-	-	-
Non-STI Rural Expansion Vehicle	Yes	80%	0%	20%
Mobility Manager	Yes	80%	10%	10%
Capital Cost of Contracting	Yes	0 - 80% (Varies by Types of Contract)	0-10%	10% - 90% (Varies by Types of Contract)

Eligible Sources of Local Match

<sup>\*</sup> State funding is subject to State appropriations and availability of funds. State funding is not guaranteed until appropriated and disbursed.

<sup>\*\*</sup> ROAP grant has a different application and award schedule, which is subject to an approved State budget before disbursements can be made. ROAP funding goes to each individual County.

# **Duplin County (Rural System) Funding Eligibility**

#### 1.2.2.1 Transit System Funding Eligibility Table

Funding Program	Eligibility	Federal Share	State Share	Local Match
5303	-	-	-	-
Capital - Purchase of Service	-	-	-	-
5310 Operating	Yes	50%	0%	50%
<u>5311</u>	Yes	Admin 80%, Operating 50%	Admin 5%, Operating 0%	Admin 15%, Operating 50%
Urban Advanced Technology	-	-	-	-
Urban STI	-	-	-	-
Rural STI	Yes	80 - 90%	0 - 10%	10 - 20%
Combined Capital	Yes	80%	0 - 10%	10 - 20%
ConCPT CN	3-system coordination required	0%	50%	50%
ConCPT CO	2-system coordination required	0%	50%	50%
RO	-	-	-	-
ROAP**	Yes - May be suballocat- ed through the County	0%	EDTAP 100%, EMPL 100%, RGP 100%	EDTAP 0%, EMPL 0%, RGP 0%
SMAP	-	-	-	-
TDM	-	-	-	-
<u>Travelers' Aid</u>	Yes	0%	50%	50%
Urban State Match	-	-	-	-
Non-STI Rural Expansion Vehicle	Yes	80%	0%	20%
Mobility Manager	Yes	80%	10%	10%
Capital Cost of Contracting	Yes	0 - 80% (Varies by Types of Contract)	0-10%	10% - 90% (Varies by Types of Contract)

Eligible Sources of Local Match

<sup>\*</sup> State funding is subject to State appropriations and availability of funds. State funding is not guaranteed until appropriated and disbursed.

<sup>\*\*</sup> ROAP grant has a different application and award schedule, which is subject to an approved State budget before disbursements can be made. ROAP funding goes to each individual County.

## **GoCary (Urban System) Funding Eligibility**

#### 1.2.2.1 Transit System Funding Eligibility Table

Funding Program	Eligibility	Federal Share	State Share	Local Match
<u>5303</u>	Yes - May be suballo- cated through MPO	80%	0 - 10%	10 - 20%
Capital - Purchase of Service	-	-	-	-
5310 Operating - Direct Apportionment	Yes - Direct appor- tionment [not NCDOT]	50%	0%	50%
5311	-	-	-	-
<u>Urban Advanced Technology</u>	Yes	-	90%	10%
<u>Urban STI</u> *	Yes	80%	0 - 10%	10 - 20%
Rural STI*	-	-	-	-
Combined Capital	-	-	-	-
ConCPT CN	3-system coordination required	0%	50%	50%
ConCPT CO	2-system coordination required	0%	50%	50%
RO	-	-	-	-
ROAP	-	-	=	=
SMAP**	Yes	0%	50%	50%
<u>TDM</u>	Yes	There	will be a separate application fo	r FY26
Travelers' Aid	Yes	0%	50%	50%
<u>Urban State Match</u>	Yes	0%	10%	Variable
Non-STI Rural Expansion Vehicle	-	-	-	-
Mobility Manager	-	=	<del>-</del>	<del>-</del>
Capital Cost of Contracting	-	-	-	-

Eligible Sources of Local Match

<sup>\*</sup> State funding is subject to State appropriations and availability of funds. State funding is not guaranteed until appropriated and disbursed.

<sup>\*\*</sup> SMAP grants have a different application and award schedule, which is subject to an approved State budget before disbursements can be made.

## **GoDurham / Durham County (Urban System) Funding Eligibility**

### 1.2.2.1 Transit System Funding Eligibility Table

Funding Program	Eligibility	Federal Share	State Share	Local Match
<u>5303</u>	Yes - May be suballo- cated through MPO	80%	0 - 10%	10 - 20%
Capital - Purchase of Service	-	=	-	=
5310 Operating - Direct Apportionment	Yes - Direct appor- tionment [not NCDOT]	50%	0%	50%
5311	-	-	-	-
<u>Urban Advanced Technology</u>	Yes	-	90%	10%
<u>Urban STI</u> *	Yes	80%	0 - 10%	10 - 20%
Rural STI*	-	-	-	-
Combined Capital	-	-	<del>-</del>	<del>-</del>
ConCPT CN	3-system coordination required	0%	50%	50%
ConCPT CO	2-system coordination required	0%	50%	50%
<u>RO</u>	Yes	0%	50%	50%
ROAP**	Yes - May be suballocat- ed through the County	0%	EDTAP 100%, EMPL 100%, RGP 100%	EDTAP 0%, EMPL 0%, RGP 0%
SMAP**	Yes	0%	50%	50%
<u>TDM</u>	Yes	There	will be a separate application fo	r FY26
Travelers' Aid	Yes	0%	50%	50%
<u>Urban State Match</u>	Yes	0%	10%	Variable
Non-STI Rural Expansion Vehicle	-	-	-	-
Mobility Manager	-	-	-	-
Capital Cost of Contracting	-	-	-	-

Eligible Sources of Local Match

<sup>\*</sup> State funding is subject to State appropriations and availability of funds. State funding is not guaranteed until appropriated and disbursed.

<sup>\*\*</sup> ROAP and SMAP grants have a different application and award schedule, which is subject to an approved State budget before disbursements can be made. ROAP funding goes to each individual County.

## **GoRaleigh (Urban System) Funding Eligibility**

#### 1.2.2.1 Transit System Funding Eligibility Table

Funding Program	Eligibility	Federal Share	State Share	Local Match
<u>5303</u>	Yes - May be suballo- cated through MPO	80%	0 - 10%	10 - 20%
Capital - Purchase of Service	-	-	-	-
5310 Operating - Direct Apportionment	Yes - Direct appor- tionment [not NCDOT]	50%	0%	50%
5311	-	-	-	-
<u>Urban Advanced Technology</u>	Yes	-	90%	10%
<u>Urban STI</u> *	Yes	80%	0 - 10%	10 - 20%
Rural STI*	-	-	-	-
Combined Capital	-	-	-	-
ConCPT CN	3-system coordination required	0%	50%	50%
ConCPT CO	2-system coordination required	0%	50%	50%
RO	-	-	-	-
ROAP	-	-	=	=
SMAP**	Yes	0%	50%	50%
<u>TDM</u>	Yes	There	will be a separate application fo	r FY26
Travelers' Aid	Yes	0%	50%	50%
<u>Urban State Match</u>	Yes	0%	10%	Variable
Non-STI Rural Expansion Vehicle	-	-	-	-
Mobility Manager	-	=	<del>-</del>	<del>-</del>
Capital Cost of Contracting	-	-	-	-

Eligible Sources of Local Match

<sup>\*</sup> State funding is subject to State appropriations and availability of funds. State funding is not guaranteed until appropriated and disbursed.

<sup>\*\*</sup> ROAP and SMAP grants have a different application and award schedule, which is subject to an approved State budget before disbursements can be made. ROAP funding goes to each individual County.

## **GoTriangle (Urban System) Funding Eligibility**

#### 1.2.2.1 Transit System Funding Eligibility Table

Funding Program	Eligibility	Federal Share	State Share	Local Match
<u>5303</u>	Yes - May be suballo- cated through MPO	80%	0 - 10%	10 - 20%
Capital - Purchase of Service	-	-	-	-
5310 Operating - Direct Apportionment	Yes - Direct appor- tionment [not NCDOT]	50%	0%	50%
5311	-	-	-	-
<u>Urban Advanced Technology</u>	Yes	-	90%	10%
<u>Urban STI</u> *	Yes	80%	0 - 10%	10 - 20%
Rural STI*	-	-	-	-
Combined Capital	-	-	-	-
ConCPT CN	3-system coordination required	0%	50%	50%
ConCPT CO	2-system coordination required	0%	50%	50%
RO	-	-	-	-
ROAP	=	-	=	=
SMAP**	Yes	0%	50%	50%
<u>TDM</u>	Yes	There	will be a separate application fo	r FY26
Travelers' Aid	Yes	0%	50%	50%
<u>Urban State Match</u>	Yes	0%	10%	Variable
Non-STI Rural Expansion Vehicle	-	-	-	-
Mobility Manager	-	=	<del>-</del>	<del>-</del>
Capital Cost of Contracting	-	-	-	-

Eligible Sources of Local Match

<sup>\*</sup> State funding is subject to State appropriations and availability of funds. State funding is not guaranteed until appropriated and disbursed.

<sup>\*\*</sup> SMAP grants have a different application and award schedule, which is subject to an approved State budget before disbursements can be made.

## Goldsboro-Wayne Transportation Authority (Small Urban System) Funding Eligibility

#### 1.2.2.1 Transit System Funding Eligibility Table

Funding Program	Eligibility	Federal Share	State Share	Local Match
<u>5303</u>	Yes - May be suballo- cated through MPO	80%	0 - 10%	10 - 20%
Capital - Purchase of Service	-	-	-	<del>-</del>
5310 Operating	Yes	50%	0%	50%
<u>5311</u>	Yes	Admin 80%, Operating 50%	Admin 5%, Operating 0%	Admin 15%, Operating 50%
Urban Advanced Technology	-	-	-	-
<u>Urban STI</u> *	Yes	80%	0 - 10%	10 - 20%
Rural STI	-	-	-	-
Combined Capital	Yes	80%	0 - 10%	10 - 20%
ConCPT CN	3-system coordination required	0%	50%	50%
ConCPT CO	2-system coordination required	0%	50%	50%
<u>RO</u>	Yes	0%	50%	50%
<u>ROAP</u> **	Yes - May be suballocat- ed through the County	0%	EDTAP 100%, EMPL 100%, RGP 100%	EDTAP 0%, EMPL 0%, RGP 0%
SMAP**	Yes	0%	50%	50%
TDM	-	-	-	<del>-</del>
<u>Travelers' Aid</u>	Yes	0%	50%	50%
<u>Urban State Match</u>	Yes	0%	10%	Variable
Non-STI Rural Expansion Vehicle	Yes	80%	0%	20%
Mobility Manager	Yes	80%	10%	10%
Capital Cost of Contracting  * State funding is subject to State	Yes	0 - 80% (Varies by Types of Contract)	0-10%	10% - 90% (Varies by Types of Contract)

Eligible Sources of Local Match

<sup>\*</sup> State funding is subject to State appropriations and availability of funds. State funding is not guaranteed until appropriated and disbursed.

<sup>\*\*</sup> ROAP and SMAP grant has a different application and award schedule, which is subject to an approved State budget before disbursements can be made. ROAP funding goes to each individual County.

## **GoWake Access (Rural System) Funding Eligibility**

#### 1.2.2.1 Transit System Funding Eligibility Table

Funding Program	Eligibility	Federal Share	State Share	Local Match
5303	-	-	-	-
Capital - Purchase of Service	-	-	-	-
5310 Operating	Yes	50%	0%	50%
<u>5311</u>	Yes	Admin 80%, Operating 50%	Admin 5%, Operating 0%	Admin 15%, Operating 50%
Urban Advanced Technology	-	-	-	-
Urban STI	-	-	-	-
Rural STI*	Yes	80 - 90%	0 - 10%	10 - 20%
Combined Capital	Yes	80%	0 - 10%	10 - 20%
ConCPT CN	3-system coordination required	0%	50%	50%
ConCPT CO	2-system coordination required	0%	50%	50%
RO	-	-	-	-
ROAP**	Yes - May be suballocated through the County	0%	EDTAP 100%, EMPL 100%, RGP 100%	EDTAP 0%, EMPL 0%, RGP 0%
SMAP	-	-	-	-
TDM	-	-	-	-
Travelers' Aid	Yes	0%	50%	50%
Urban State Match	-	-	-	-
Non-STI Rural Expansion Vehicle	Yes	80%	0%	20%
Mobility Manager	Yes	80%	10%	10%
Capital Cost of Contracting	Yes	0 - 80% (Varies by Types of Contract)	0-10%	10% - 90% (Varies by Types of Contract)

Eligible Sources of Local Match

<sup>\*</sup> State funding is subject to State appropriations and availability of funds. State funding is not guaranteed until appropriated and disbursed.

<sup>\*\*</sup> ROAP grant has a different application and award schedule, which is subject to an approved State budget before disbursements can be made. ROAP funding goes to each individual County.

## **Greene County (Rural System) Funding Eligibility**

### 1.2.2.1 Transit System Funding Eligibility Table

Funding Program	Eligibility	Federal Share	State Share	Local Match
5303	-	-	-	-
Capital - Purchase of Service	<del>-</del>	-	-	-
5310 Operating	Yes	50%	0%	50%
<u>5311</u>	Yes	Admin 80%, Operating 50%	Admin 5%, Operating 0%	Admin 15%, Operating 50%
Urban Advanced Technology	-	-	-	-
Urban STI	<del>-</del>	-	-	-
Rural STI*	Yes	80 - 90%	0 - 10%	10 - 20%
Combined Capital	Yes	80%	0 - 10%	10 - 20%
ConCPT CN	3-system coordination required	0%	50%	50%
ConCPT CO	2-system coordination required	0%	50%	50%
RO	-	-	-	-
ROAP**	Yes - May be suballocat- ed through the County	0%	EDTAP 100%, EMPL 100%, RGP 100%	EDTAP 0%, EMPL 0%, RGP 0%
SMAP	-	-	-	-
TDM	-	-	-	-
Travelers' Aid	Yes	0%	50%	50%
Urban State Match	-	=	-	-
Non-STI Rural Expansion Vehicle	Yes	80%	0%	20%
Mobility Manager	Yes	80%	10%	10%
Capital Cost of Contracting	Yes	0 - 80% (Varies by Types of Contract)	0-10%	10% - 90% (Varies by Types of Contract)

Eligible Sources of Local Match

<sup>\*</sup> State funding is subject to State appropriations and availability of funds. State funding is not guaranteed until appropriated and disbursed.

<sup>\*\*</sup> ROAP grant has a different application and award schedule, which is subject to an approved State budget before disbursements can be made. ROAP funding goes to each individual County.

## **Greenville Area Transit (Small Urban System) Funding Eligibility**

### 1.2.2.1 Transit System Funding Eligibility Table

Funding Program	Eligibility	Federal Share	State Share	Local Match
5303	-	-	-	-
Capital - Purchase of Service	-	-	-	-
5310 Operating	-	-	-	-
5311	-	-	-	<del>-</del>
Urban Advanced Technology	-	-	-	-
<u>Urban STI</u> *	Yes	80%	0 - 10%	10 - 20%
Rural STI	-	-	-	-
Combined Capital	-	-	<del>-</del>	<del>-</del>
ConCPT CN	3-system coordination required	0%	50%	50%
ConCPT CO	2-system coordination required	0%	50%	50%
RO	-	-	-	-
ROAP	-	-	-	-
SMAP**	Yes	0%	50%	50%
TDM	-	-	-	<del>-</del>
Travelers' Aid	Yes	0%	50%	50%
<u>Urban State Match</u>	Yes	0%	10%	Variable
Non-STI Rural Expansion Vehicle	Yes	80%	0%	20%
Mobility Manager	-	-	-	-
Capital Cost of Contracting	-	-	-	-

Eligible Sources of Local Match

<sup>\*</sup> State funding is subject to State appropriations and availability of funds. State funding is not guaranteed until appropriated and disbursed.

<sup>\*\*</sup> SMAP grant has a different application and award schedule, which is subject to an approved State budget before disbursements can be made.

## Johnston County Area Transit (Rural System) Funding Eligibility

#### 1.2.2.1 Transit System Funding Eligibility Table

Funding Program	Eligibility	Federal Share	State Share	Local Match
5303	-	-	-	-
Capital - Purchase of Service	-	-	-	-
5310 Operating	Yes	50%	0%	50%
<u>5311</u>	Yes	Admin 80%, Operating 50%	Admin 5%, Operating 0%	Admin 15%, Operating 50%
Urban Advanced Technology	-	-	-	-
Urban STI	-	-	-	-
Rural STI*	Yes	80 - 90%	0 - 10%	10 - 20%
Combined Capital	Yes	80%	0 - 10%	10 - 20%
ConCPT CN	3-system coordination required	0%	50%	50%
ConCPT CO	2-system coordination required	0%	50%	50%
RO	-	-	-	-
ROAP**	Yes - May be suballocat- ed through the County	0%	EDTAP 100%, EMPL 100%, RGP 100%	EDTAP 0%, EMPL 0%, RGP 0%
SMAP	-	-	-	-
TDM	-	-	-	-
<u>Travelers' Aid</u>	Yes	0%	50%	50%
Urban State Match	-	-	-	-
Non-STI Rural Expansion Vehicle	Yes	80%	0%	20%
Mobility Manager	Yes	80%	10%	10%
Capital Cost of Contracting	Yes	0 - 80% (Varies by Types of Contract)	0-10%	10% - 90% (Varies by Types of Contract)

Eligible Sources of Local Match

<sup>\*</sup> State funding is subject to State appropriations and availability of funds. State funding is not guaranteed until appropriated and disbursed.

<sup>\*\*</sup> ROAP grant has a different application and award schedule, which is subject to an approved State budget before disbursements can be made. ROAP funding goes to each individual County.

## **Kerr Area (KARTS) (Rural System) Funding Eligibility**

#### 1.2.2.1 Transit System Funding Eligibility Table

Funding Program	Eligibility	Federal Share	State Share	Local Match
5303	-	-	-	-
Capital - Purchase of Service	<del>-</del>	-	-	-
5310 Operating	Yes	50%	0%	50%
<u>5311</u>	Yes	Admin 80%, Operating 50%	Admin 5%, Operating 0%	Admin 15%, Operating 50%
Urban Advanced Technology	-	-	-	-
Urban STI	-	-	-	-
Rural STI*	Yes	80 - 90%	0 - 10%	10 - 20%
Combined Capital	Yes	80%	0 - 10%	10 - 20%
ConCPT CN	3-system coordination required	0%	50%	50%
ConCPT CO	2-system coordination required	0%	50%	50%
<u>RO</u>	Yes	0%	50%	50%
ROAP**	Yes - May be suballocat- ed through the County	0%	EDTAP 100%, EMPL 100%, RGP 100%	EDTAP 0%, EMPL 0%, RGP 0%
SMAP	-	-	-	-
TDM	-	-	-	-
Travelers' Aid	Yes	0%	50%	50%
Urban State Match	-	-	-	-
Non-STI Rural Expansion Vehicle	Yes	80%	0%	20%
Mobility Manager	Yes	80%	10%	10%
Capital Cost of Contracting	Yes	0 - 80% (Varies by Types of Contract)	0-10%	10% - 90% (Varies by Types of Contract)

Eligible Sources of Local Match

<sup>\*</sup> State funding is subject to State appropriations and availability of funds. State funding is not guaranteed until appropriated and disbursed.

<sup>\*\*</sup> ROAP grant has a different application and award schedule, which is subject to an approved State budget before disbursements can be made. ROAP funding goes to each individual County.

## Lee County (COLTS) (Rural System) Funding Eligibility

### 1.2.2.1 Transit System Funding Eligibility Table

Funding Program	Eligibility	Federal Share	State Share	Local Match
5303	-	-	-	-
Capital - Purchase of Service	-	-	-	-
5310 Operating	Yes	50%	0%	50%
<u>5311</u>	Yes	Admin 80%, Operating 50%	Admin 5%, Operating 0%	Admin 15%, Operating 50%
Urban Advanced Technology	-	-	-	-
Urban STI	-	=	-	<del>-</del>
Rural STI*	Yes	80 - 90%	0 - 10%	10 - 20%
Combined Capital	Yes	80%	0 - 10%	10 - 20%
ConCPT CN	3-system coordination required	0%	50%	50%
ConCPT CO	2-system coordination required	0%	50%	50%
RO	-	-	-	-
ROAP**	Yes - May be suballocat- ed through the County	0%	EDTAP 100%, EMPL 100%, RGP 100%	EDTAP 0%, EMPL 0%, RGP 0%
SMAP	-	-	-	-
TDM	-	-	<del>-</del>	-
Travelers' Aid	Yes	0%	50%	50%
Urban State Match	-	=	-	-
Non-STI Rural Expansion Vehicle	Yes	80%	0%	20%
Mobility Manager	Yes	80%	10%	10%
Capital Cost of Contracting	Yes	0 - 80% (Varies by Types of Contract)	0-10%	10% - 90% (Varies by Types of Contract)

Eligible Sources of Local Match

<sup>\*</sup> State funding is subject to State appropriations and availability of funds. State funding is not guaranteed until appropriated and disbursed.

<sup>\*\*</sup> ROAP grant has a different application and award schedule, which is subject to an approved State budget before disbursements can be made. ROAP funding goes to each individual County.

# **Lenoir County (Rural System) Funding Eligibility**

#### 1.2.2.1 Transit System Funding Eligibility Table

Funding Program	Eligibility	Federal Share	State Share	Local Match
5303	-	-	-	-
Capital - Purchase of Service	-	-	-	-
5310 Operating	Yes	50%	0%	50%
<u>5311</u>	Yes	Admin 80%, Operating 50%	Admin 5%, Operating 0%	Admin 15%, Operating 50%
Urban Advanced Technology	-	-	-	-
Urban STI	-	-	-	-
Rural STI*	Yes	80 - 90%	0 - 10%	10 - 20%
Combined Capital	Yes	80%	0 - 10%	10 - 20%
ConCPT CN	3-system coordination required	0%	50%	50%
ConCPT CO	2-system coordination required	0%	50%	50%
RO	-	-	-	-
ROAP**	Yes - May be suballocated through the County	0%	EDTAP 100%, EMPL 100%, RGP 100%	EDTAP 0%, EMPL 0%, RGP 0%
SMAP	-	-	-	-
TDM	-	-	-	-
Travelers' Aid	Yes	0%	50%	50%
Urban State Match	-	-	-	-
Non-STI Rural Expansion Vehicle	Yes	80%	0%	20%
Mobility Manager	Yes	80%	10%	10%
Capital Cost of Contracting	Yes	0 - 80% (Varies by Types of Contract)	0-10%	10% - 90% (Varies by Types of Contract)

Eligible Sources of Local Match

<sup>\*</sup> State funding is subject to State appropriations and availability of funds. State funding is not guaranteed until appropriated and disbursed.

<sup>\*\*</sup> ROAP grant has a different application and award schedule, which is subject to an approved State budget before disbursements can be made. ROAP funding goes to each individual County.

# **Lincoln County (Rural System) Funding Eligibility**

### 1.2.2.1 Transit System Funding Eligibility Table

Funding Program	Eligibility	Federal Share	State Share	Local Match
5303	-	-	-	-
Capital - Purchase of Service	-	-	-	-
5310 Operating	Yes	50%	0%	50%
<u>5311</u>	Yes	Admin 80%, Operating 50%	Admin 5%, Operating 0%	Admin 15%, Operating 50%
Urban Advanced Technology	-	-	-	-
Urban STI	-	-	-	-
Rural STI*	Yes	80 - 90%	0 - 10%	10 - 20%
Combined Capital	Yes	80%	0 - 10%	10 - 20%
ConCPT CN	3-system coordination required	0%	50%	50%
ConCPT CO	2-system coordination required	0%	50%	50%
RO	-	-	-	-
ROAP**	Yes - May be suballocated through the County	0%	EDTAP 100%, EMPL 100%, RGP 100%	EDTAP 0%, EMPL 0%, RGP 0%
SMAP	-	-	-	-
TDM	-	-	-	-
Travelers' Aid	Yes	0%	50%	50%
Urban State Match	-	-	-	-
Non-STI Rural Expansion Vehicle	Yes	80%	0%	20%
Mobility Manager	Yes	80%	10%	10%
Capital Cost of Contracting	Yes	0 - 80% (Varies by Types of Contract)	0-10%	10% - 90% (Varies by Types of Contract)

Eligible Sources of Local Match

<sup>\*</sup> State funding is subject to State appropriations and availability of funds. State funding is not guaranteed until appropriated and disbursed.

<sup>\*\*</sup> ROAP grant has a different application and award schedule, which is subject to an approved State budget before disbursements can be made. ROAP funding goes to each individual County.

# Martin County (Rural System) Funding Eligibility

#### 1.2.2.1 Transit System Funding Eligibility Table

Funding Program	Eligibility	Federal Share	State Share	Local Match
5303	-	-	-	-
Capital - Purchase of Service	-	-	-	-
5310 Operating	Yes	50%	0%	50%
<u>5311</u>	Yes	Admin 80%, Operating 50%	Admin 5%, Operating 0%	Admin 15%, Operating 50%
Urban Advanced Technology	-	-	-	-
Urban STI	-	-	-	-
Rural STI*	Yes	80 - 90%	0 - 10%	10 - 20%
Combined Capital	Yes	80%	0 - 10%	10 - 20%
ConCPT CN	3-system coordination required	0%	50%	50%
ConCPT CO	2-system coordination required	0%	50%	50%
RO	-	-	-	-
ROAP**	Yes - May be suballocat- ed through the County	0%	EDTAP 100%, EMPL 100%, RGP 100%	EDTAP 0%, EMPL 0%, RGP 0%
SMAP	-	-	-	-
TDM	-	-	-	-
<u>Travelers' Aid</u>	Yes	0%	50%	50%
Urban State Match	-	-	-	-
Non-STI Rural Expansion Vehicle	Yes	80%	0%	20%
Mobility Manager	Yes	80%	10%	10%
Capital Cost of Contracting	Yes	0 - 80% (Varies by Types of Contract)	0-10%	10% - 90% (Varies by Types of Contract)

Eligible Sources of Local Match

<sup>\*</sup> State funding is subject to State appropriations and availability of funds. State funding is not guaranteed until appropriated and disbursed.

<sup>\*\*</sup> ROAP grant has a different application and award schedule, which is subject to an approved State budget before disbursements can be made. ROAP funding goes to each individual County.

# **Moore County (Rural System) Funding Eligibility**

### 1.2.2.1 Transit System Funding Eligibility Table

Funding Program	Eligibility	Federal Share	State Share	Local Match
5303	-	-	-	-
Capital - Purchase of Service	-	-	-	-
5310 Operating	Yes	50%	0%	50%
<u>5311</u>	Yes	Admin 80%, Operating 50%	Admin 5%, Operating 0%	Admin 15%, Operating 50%
Urban Advanced Technology	-	-	-	-
Urban STI	-	-	-	-
Rural STI*	Yes	80 - 90%	0 - 10%	10 - 20%
Combined Capital	Yes	80%	0 - 10%	10 - 20%
ConCPT CN	3-system coordination required	0%	50%	50%
ConCPT CO	2-system coordination required	0%	50%	50%
<u>RO</u>	Yes	0%	50%	50%
ROAP	-	-	-	-
SMAP	-	-	-	-
TDM	-	-	-	-
Travelers' Aid	Yes	0%	50%	50%
Urban State Match	-	-	-	-
Non-STI Rural Expansion Vehicle	Yes	80%	0%	20%
Mobility Manager	Yes	80%	10%	10%
Capital Cost of Contracting	Yes	0 - 80% (Varies by Types of Contract)	0-10%	10% - 90% (Varies by Types of Contract)

Eligible Sources of Local Match

<sup>\*</sup> State funding is subject to State appropriations and availability of funds. State funding is not guaranteed until appropriated and disbursed.

## Orange County Public Transportation (Rural System) Funding Eligibility

#### 1.2.2.1 Transit System Funding Eligibility Table

Funding Program	Eligibility	Federal Share	State Share	Local Match
5303	-	-	-	-
Capital - Purchase of Service	-	-	-	-
5310 Operating	Yes	50%	0%	50%
<u>5311</u>	Yes	Admin 80%, Operating 50%	Admin 5%, Operating 0%	Admin 15%, Operating 50%
Urban Advanced Technology	-	-	-	-
Urban STI	-	-	-	-
Rural STI*	Yes	80 - 90%	0 - 10%	10 - 20%
Combined Capital	Yes	80%	0 - 10%	10 - 20%
ConCPT CN	3-system coordination required	0%	50%	50%
ConCPT CO	2-system coordination required	0%	50%	50%
RO	-	-	-	-
ROAP**	Yes - May be suballocat- ed through the County	0%	EDTAP 100%, EMPL 100%, RGP 100%	EDTAP 0%, EMPL 0%, RGP 0%
SMAP	-	-	-	-
TDM	-	-	-	-
<u>Travelers' Aid</u>	Yes	0%	50%	50%
Urban State Match	-	-	-	-
Non-STI Rural Expansion Vehicle	Yes	80%	0%	20%
Mobility Manager	Yes	80%	10%	10%
Capital Cost of Contracting	Yes	0 - 80% (Varies by Types of Contract)	0-10%	10% - 90% (Varies by Types of Contract)

Eligible Sources of Local Match

<sup>\*</sup> State funding is subject to State appropriations and availability of funds. State funding is not guaranteed until appropriated and disbursed.

<sup>\*\*</sup> ROAP grant has a different application and award schedule, which is subject to an approved State budget before disbursements can be made. ROAP funding goes to each individual County.

## Person County (PATS) (Rural System) Funding Eligibility

#### 1.2.2.1 Transit System Funding Eligibility Table

Funding Program	Eligibility	Federal Share	State Share	Local Match
5303	-	-	-	-
Capital - Purchase of Service	-	-	-	-
5310 Operating	Yes	50%	0%	50%
<u>5311</u>	Yes	Admin 80%, Operating 50%	Admin 5%, Operating 0%	Admin 15%, Operating 50%
Urban Advanced Technology	-	-	-	-
Urban STI	-	-	-	-
Rural STI*	Yes	80 - 90%	0 - 10%	10 - 20%
Combined Capital	Yes	80%	0 - 10%	10 - 20%
ConCPT CN	3-system coordination required	0%	50%	50%
ConCPT CO	2-system coordination required	0%	50%	50%
RO	-	-	-	-
ROAP**	Yes - May be suballocated through the County	0%	EDTAP 100%, EMPL 100%, RGP 100%	EDTAP 0%, EMPL 0%, RGP 0%
SMAP	-	-	-	-
TDM	-	-	-	-
Travelers' Aid	Yes	0%	50%	50%
Urban State Match	-	-	-	-
Non-STI Rural Expansion Vehicle	Yes	80%	0%	20%
Mobility Manager	Yes	80%	10%	10%
Capital Cost of Contracting	Yes	0 - 80% (Varies by Types of Contract)	0-10%	10% - 90% (Varies by Types of Contract)

Eligible Sources of Local Match

<sup>\*</sup> State funding is subject to State appropriations and availability of funds. State funding is not guaranteed until appropriated and disbursed.

<sup>\*\*</sup> ROAP grant has a different application and award schedule, which is subject to an approved State budget before disbursements can be made. ROAP funding goes to each individual County.

## Pitt County/Pitt Area Transit System (Rural System) Funding Eligibility

#### 1.2.2.1 Transit System Funding Eligibility Table

Funding Program	Eligibility	Federal Share	State Share	Local Match
5303	-	-	-	-
Capital - Purchase of Service	-	-	-	-
5310 Operating	Yes	50%	0%	50%
<u>5311</u>	Yes	Admin 80%, Operating 50%	Admin 5%, Operating 0%	Admin 15%, Operating 50%
Urban Advanced Technology	-	-	-	-
Urban STI	-	-	-	-
Rural STI*	Yes	80 - 90%	0 - 10%	10 - 20%
Combined Capital	Yes	80%	0 - 10%	10 - 20%
ConCPT CN	3-system coordination required	0%	50%	50%
ConCPT CO	2-system coordination required	0%	50%	50%
RO	-	-	-	-
ROAP**	Yes - May be suballocated through the County	0%	EDTAP 100%, EMPL 100%, RGP 100%	EDTAP 0%, EMPL 0%, RGP 0%
SMAP	-	-	-	-
TDM	-	-	-	-
Travelers' Aid	Yes	0%	50%	50%
Urban State Match	-	-	-	-
Non-STI Rural Expansion Vehicle	Yes	80%	0%	20%
Mobility Manager	Yes	80%	10%	10%
Capital Cost of Contracting	Yes	0 - 80% (Varies by Types of Contract)	0-10%	10% - 90% (Varies by Types of Contract)

Eligible Sources of Local Match

<sup>\*</sup> State funding is subject to State appropriations and availability of funds. State funding is not guaranteed until appropriated and disbursed.

<sup>\*\*</sup> ROAP grant has a different application and award schedule, which is subject to an approved State budget before disbursements can be made. ROAP funding goes to each individual County.

## **Tar River Transit (Small Urban System) Funding Eligibility**

#### 1.2.2.1 Transit System Funding Eligibility Table

Funding Program	Eligibility	Federal Share	State Share	Local Match
5303	-	-	-	-
Capital - Purchase of Service	<del>-</del>	-	-	-
5310 Operating	Yes	50%	0%	50%
<u>5311</u>	Yes	Admin 80%, Operating 50%	Admin 5%, Operating 0%	Admin 15%, Operating 50%
Urban Advanced Technology	-	-	-	-
<u>Urban STI</u> *	Yes	80%	0 - 10%	10 - 20%
Rural STI	-	-	-	-
Combined Capital	Yes	80%	0 - 10%	10 - 20%
ConCPT CN	3-system coordination required	0%	50%	50%
ConCPT CO	2-system coordination required	0%	50%	50%
<u>RO</u>	Yes	0%	50%	50%
ROAP**	Yes - May be suballocat- ed through the County	0%	EDTAP 100%, EMPL 100%, RGP 100%	EDTAP 0%, EMPL 0%, RGP 0%
SMAP**	Yes	0%	50%	50%
TDM	-	-	-	-
Travelers' Aid	Yes	0%	50%	50%
<u>Urban State Match</u>	Yes	0%	10%	Variable
Non-STI Rural Expansion Vehicle	Yes	80%	0%	20%
Mobility Manager	Yes	80%	10%	10%
Capital Cost of Contracting	Yes	0 - 80% (Varies by Types of Contract)	0-10%	10% - 90% (Varies by Types of Contract)

Eligible Sources of Local Match

<sup>\*</sup> State funding is subject to State appropriations and availability of funds. State funding is not guaranteed until appropriated and disbursed.

<sup>\*\*</sup> ROAP and SMAP grant has a different application and award schedule, which is subject to an approved State budget before disbursements can be made. ROAP funding goes to each individual County.

# Wilson County (Rural System) Funding Eligibility

#### 1.2.2.1 Transit System Funding Eligibility Table

Funding Program	Eligibility	Federal Share	State Share	Local Match
5303	-	-	-	-
Capital - Purchase of Service	-	-	-	-
5310 Operating	Yes	50%	0%	50%
<u>5311</u>	Yes	Admin 80%, Operating 50%	Admin 5%, Operating 0%	Admin 15%, Operating 50%
Urban Advanced Technology	-	-	-	-
Urban STI	<del>-</del>	-	-	-
Rural STI*	Yes	80 - 90%	0 - 10%	10 - 20%
Combined Capital	Yes	80%	0 - 10%	10 - 20%
ConCPT CN	3-system coordination required	0%	50%	50%
ConCPT CO	2-system coordination required	0%	50%	50%
RO	-	-	-	-
<u>ROAP</u> **	Yes - May be suballocat- ed through the County	0%	EDTAP 100%, EMPL 100%, RGP 100%	EDTAP 0%, EMPL 0%, RGP 0%
SMAP	-	-	-	-
TDM	-	-	-	-
<u>Travelers' Aid</u>	Yes	0%	50%	50%
Urban State Match	-	-	-	-
Non-STI Rural Expansion Vehicle	Yes	80%	0%	20%
Mobility Manager	Yes	80%	10%	10%
Capital Cost of Contracting	Yes	0 - 80% (Varies by Types of Contract)	0-10%	10% - 90% (Varies by Types of Contract)

Eligible Sources of Local Match

<sup>\*</sup> State funding is subject to State appropriations and availability of funds. State funding is not guaranteed until appropriated and disbursed.

<sup>\*\*</sup> ROAP grant has a different application and award schedule, which is subject to an approved State budget before disbursements can be made. ROAP funding goes to each individual County.

## Wilson, City of (Rural System) Funding Eligibility

#### 1.2.2.1 Transit System Funding Eligibility Table

Funding Program	Eligibility	Federal Share	State Share	Local Match
5303	-	-	-	-
Capital - Purchase of Service	-	-	-	-
5310 Operating	Yes	50%	0%	50%
<u>5311</u>	Yes	Admin 80%, Operating 50%	Admin 5%, Operating 0%	Admin 15%, Operating 50%
Urban Advanced Technology	-	-	-	-
Urban STI	-	-	-	-
Rural STI*	Yes	80 - 90%	0 - 10%	10 - 20%
Combined Capital	Yes	80%	0 - 10%	10 - 20%
ConCPT CN	3-system coordination required	0%	50%	50%
ConCPT CO	2-system coordination required	0%	50%	50%
RO	-	-	-	-
<u>ROAP</u> **	Yes - May be suballocat- ed through the County	0%	EDTAP 100%, EMPL 100%, RGP 100%	EDTAP 0%, EMPL 0%, RGP 0%
SMAP	-	-	-	-
TDM	-	-	-	-
<u>Travelers' Aid</u>	Yes	0%	50%	50%
Urban State Match	-	-	-	-
Non-STI Rural Expansion Vehicle	Yes	80%	0%	20%
Mobility Manager	Yes	80%	10%	10%
Capital Cost of Contracting	Yes	0 - 80% (Varies by Types of Contract)	0-10%	10% - 90% (Varies by Types of Contract)

Eligible Sources of Local Match

<sup>\*</sup> State funding is subject to State appropriations and availability of funds. State funding is not guaranteed until appropriated and disbursed.

<sup>\*\*</sup> ROAP grant has a different application and award schedule, which is subject to an approved State budget before disbursements can be made. ROAP funding goes to each individual County.

## Alleghany County (Rural System) Funding Eligibility

#### 1.2.2.1 Transit System Funding Eligibility Table

Funding Program	Eligibility	Federal Share	State Share	Local Match
5303	-	-	-	-
Capital - Purchase of Service	-	-	-	-
5310 Operating	Yes	50%	0%	50%
<u>5311</u>	Yes	Admin 80%, Operating 50%	Admin 5%, Operating 0%	Admin 15%, Operating 50%
Urban Advanced Technology	-	-	-	-
Urban STI	-	-	-	-
Rural STI*	Yes	80 - 90%	0 - 10%	10 - 20%
Combined Capital	Yes	80%	0 - 10%	10 - 20%
ConCPT CN	3-system coordination required	0%	50%	50%
ConCPT CO	2-system coordination required	0%	50%	50%
RO	-	-	-	-
ROAP**	Yes - May be suballocated through the County	0%	EDTAP 100%, EMPL 100%, RGP 100%	EDTAP 0%, EMPL 0%, RGP 0%
SMAP	-	-	-	-
TDM	-	-	-	-
Travelers' Aid	Yes	0%	50%	50%
Urban State Match	-	-	-	-
Non-STI Rural Expansion Vehicle	Yes	80%	0%	20%
Mobility Manager	Yes	80%	10%	10%
Capital Cost of Contracting	Yes	0 - 80% (Varies by Types of Contract)	0-10%	10% - 90% (Varies by Types of Contract)

Eligible Sources of Local Match

<sup>\*</sup> State funding is subject to State appropriations and availability of funds. State funding is not guaranteed until appropriated and disbursed.

<sup>\*\*</sup> ROAP grant has a different application and award schedule, which is subject to an approved State budget before disbursements can be made. ROAP funding goes to each individual County.

## **AppalCART Boone (Rural System) Funding Eligibility**

#### 1.2.2.1 Transit System Funding Eligibility Table

Funding Program	Eligibility	Federal Share	State Share	Local Match
5303	-	-	-	-
Capital - Purchase of Service	-	-	-	-
5310 Operating	Yes	50%	0%	50%
<u>5311</u>	Yes	Admin 80%, Operating 50%	Admin 5%, Operating 0%	Admin 15%, Operating 50%
Urban Advanced Technology	-	-	-	-
Urban STI	-	-	-	-
Rural STI*	Yes	80 - 90%	0 - 10%	10 - 20%
Combined Capital	Yes	80%	0 - 10%	10 - 20%
ConCPT CN	3-system coordination required	0%	50%	50%
ConCPT CO	2-system coordination required	0%	50%	50%
<u>RO</u>	Yes	0%	50%	50%
ROAP**	Yes - May be suballocat- ed through the County	0%	EDTAP 100%, EMPL 100%, RGP 100%	EDTAP 0%, EMPL 0%, RGP 0%
SMAP**	Yes	0%	50%	50%
TDM	-	<del>-</del>	-	-
<u>Travelers' Aid</u>	Yes	0%	50%	50%
Urban State Match	-	-	-	-
Non-STI Rural Expansion Vehicle	Yes	80%	0%	20%
Mobility Manager	Yes	80%	10%	10%
Capital Cost of Contracting	Yes	0 - 80% (Varies by Types of Contract)	0-10%	10% - 90% (Varies by Types of Contract)

Eligible Sources of Local Match

<sup>\*</sup> State funding is subject to State appropriations and availability of funds. State funding is not guaranteed until appropriated and disbursed.

<sup>\*\*</sup> ROAP and SMAP grant has a different application and award schedule, which is subject to an approved State budget before disbursements can be made. ROAP funding goes to each individual County.

## Ashe County Transportation Authority (Rural System) Funding Eligibility

#### 1.2.2.1 Transit System Funding Eligibility Table

Funding Program	Eligibility	Federal Share	State Share	Local Match
5303	-	-	-	-
Capital - Purchase of Service	-	-	-	-
5310 Operating	Yes	50%	0%	50%
<u>5311</u>	Yes	Admin 80%, Operating 50%	Admin 5%, Operating 0%	Admin 15%, Operating 50%
Urban Advanced Technology	-	-	-	-
Urban STI	-	-	-	-
Rural STI*	Yes	80 - 90%	0 - 10%	10 - 20%
Combined Capital	Yes	80%	0 - 10%	10 - 20%
ConCPT CN	3-system coordination required	0%	50%	50%
ConCPT CO	2-system coordination required	0%	50%	50%
RO	-	-	-	-
ROAP**	Yes - May be suballocated through the County	0%	EDTAP 100%, EMPL 100%, RGP 100%	EDTAP 0%, EMPL 0%, RGP 0%
SMAP	-	-	-	-
TDM	-	-	-	-
Travelers' Aid	Yes	0%	50%	50%
Urban State Match	-	-	-	-
Non-STI Rural Expansion Vehicle	Yes	80%	0%	20%
Mobility Manager	Yes	80%	10%	10%
Capital Cost of Contracting	Yes	0 - 80% (Varies by Types of Contract)	0-10%	10% - 90% (Varies by Types of Contract)

Eligible Sources of Local Match

<sup>\*</sup> State funding is subject to State appropriations and availability of funds. State funding is not guaranteed until appropriated and disbursed.

<sup>\*\*</sup> ROAP grant has a different application and award schedule, which is subject to an approved State budget before disbursements can be made. ROAP funding goes to each individual County.

## Asheville Rides Transit (Urban System) Funding Eligibility

### 1.2.2.1 Transit System Funding Eligibility Table

Funding Program	Eligibility	Federal Share	State Share	Local Match
<u>5303</u>	Yes - May be suballo- cated through MPO	80%	0 - 10%	10 - 20%
Capital - Purchase of Service	-	=	<del>-</del>	=
5310 Operating - Direct Apportionment	Yes - Direct appor- tionment [not NCDOT]	50%	0%	50%
5311	-	-	<del>-</del>	<del>-</del>
<u>Urban Advanced Technology</u>	Yes	-	90%	10%
<u>Urban STI</u> *	Yes	80%	0 - 10%	10 - 20%
Rural STI*	-	-	-	-
Combined Capital	<del>-</del>	-	<del>-</del>	<del>-</del>
ConCPT CN	3-system coordination required	0%	50%	50%
ConCPT CO	2-system coordination required	0%	50%	50%
RO	-	-	-	-
ROAP**	Yes - May be suballocat- ed through the County	0%	EDTAP 100%, EMPL 100%, RGP 100%	EDTAP 0%, EMPL 0%, RGP 0%
SMAP**	Yes	0%	50%	50%
<u>TDM</u>	Yes	There	will be a separate application fo	r FY26
<u>Travelers' Aid</u>	Yes	0%	50%	50%
<u>Urban State Match</u>	Yes	0%	10%	Variable
Non-STI Rural Expansion Vehicle	-	-	-	-
Mobility Manager	-	-	-	-
Capital Cost of Contracting	-	-	-	-

Eligible Sources of Local Match

<sup>\*</sup> State funding is subject to State appropriations and availability of funds. State funding is not guaranteed until appropriated and disbursed.

<sup>\*\*</sup> ROAP and SMAP grants have a different application and award schedule, which is subject to an approved State budget before disbursements can be made. ROAP funding goes to each individual County.

# Avery Co. (ACT) (Rural System) Funding Eligibility

#### 1.2.2.1 Transit System Funding Eligibility Table

Funding Program	Eligibility	Federal Share	State Share	Local Match
5303	-	-	-	-
Capital - Purchase of Service	<del>-</del>	-	-	-
5310 Operating	Yes	50%	0%	50%
<u>5311</u>	Yes	Admin 80%, Operating 50%	Admin 5%, Operating 0%	Admin 15%, Operating 50%
Urban Advanced Technology	-	-	-	-
Urban STI	<del>-</del>	-	-	-
Rural STI*	Yes	80 - 90%	0 - 10%	10 - 20%
Combined Capital	Yes	80%	0 - 10%	10 - 20%
ConCPT CN	3-system coordination required	0%	50%	50%
ConCPT CO	2-system coordination required	0%	50%	50%
RO	-	-	-	-
ROAP**	Yes - May be suballocat- ed through the County	0%	EDTAP 100%, EMPL 100%, RGP 100%	EDTAP 0%, EMPL 0%, RGP 0%
SMAP	-	-	-	-
TDM	-	-	-	-
Travelers' Aid	Yes	0%	50%	50%
Urban State Match	-	=	-	-
Non-STI Rural Expansion Vehicle	Yes	80%	0%	20%
Mobility Manager	Yes	80%	10%	10%
Capital Cost of Contracting	Yes	0 - 80% (Varies by Types of Contract)	0-10%	10% - 90% (Varies by Types of Contract)

Eligible Sources of Local Match

<sup>\*</sup> State funding is subject to State appropriations and availability of funds. State funding is not guaranteed until appropriated and disbursed.

<sup>\*\*</sup> ROAP grant has a different application and award schedule, which is subject to an approved State budget before disbursements can be made. ROAP funding goes to each individual County.

## **Buncombe County (Rural System) Funding Eligibility**

#### 1.2.2.1 Transit System Funding Eligibility Table

Funding Program	Eligibility	Federal Share	State Share	Local Match
5303	-	-	-	-
Capital - Purchase of Service	-	-	-	-
5310 Operating	Yes	50%	0%	50%
<u>5311</u>	Yes	Admin 80%, Operating 50%	Admin 5%, Operating 0%	Admin 15%, Operating 50%
Urban Advanced Technology	-	-	-	-
Urban STI	-	-	-	-
Rural STI*	Yes	80 - 90%	0 - 10%	10 - 20%
Combined Capital	Yes	80%	0 - 10%	10 - 20%
ConCPT CN	3-system coordination required	0%	50%	50%
ConCPT CO	2-system coordination required	0%	50%	50%
RO	-	-	-	-
ROAP**	Yes - May be suballocat- ed through the County	0%	EDTAP 100%, EMPL 100%, RGP 100%	EDTAP 0%, EMPL 0%, RGP 0%
SMAP	-	-	-	-
TDM	-	-	-	-
<u>Travelers' Aid</u>	Yes	0%	50%	50%
Urban State Match	-	-	-	-
Non-STI Rural Expansion Vehicle	Yes	80%	0%	20%
Mobility Manager	Yes	80%	10%	10%
Capital Cost of Contracting	Yes	0 - 80% (Varies by Types of Contract)	0-10%	10% - 90% (Varies by Types of Contract)

Eligible Sources of Local Match

<sup>\*</sup> State funding is subject to State appropriations and availability of funds. State funding is not guaranteed until appropriated and disbursed.

<sup>\*\*</sup> ROAP grant has a different application and award schedule, which is subject to an approved State budget before disbursements can be made. ROAP funding goes to each individual County.

## **Cherokee County (Rural System) Funding Eligibility**

### 1.2.2.1 Transit System Funding Eligibility Table

Funding Program	Eligibility	Federal Share	State Share	Local Match
5303	-	-	-	-
Capital - Purchase of Service	-	-	-	-
5310 Operating	Yes	50%	0%	50%
<u>5311</u>	Yes	Admin 80%, Operating 50%	Admin 5%, Operating 0%	Admin 15%, Operating 50%
Urban Advanced Technology	-	-	-	-
Urban STI	-	-	-	-
Rural STI*	Yes	80 - 90%	0 - 10%	10 - 20%
Combined Capital	Yes	80%	0 - 10%	10 - 20%
ConCPT CN	3-system coordination required	0%	50%	50%
ConCPT CO	2-system coordination required	0%	50%	50%
RO	-	-	-	-
ROAP**	Yes - May be suballocat- ed through the County	0%	EDTAP 100%, EMPL 100%, RGP 100%	EDTAP 0%, EMPL 0%, RGP 0%
SMAP	-	-	-	-
TDM	-	-	-	-
<u>Travelers' Aid</u>	Yes	0%	50%	50%
Urban State Match	-	-	-	-
Non-STI Rural Expansion Vehicle	Yes	80%	0%	20%
Mobility Manager	Yes	80%	10%	10%
Capital Cost of Contracting	Yes	0 - 80% (Varies by Types of Contract)	0-10%	10% - 90% (Varies by Types of Contract)

Eligible Sources of Local Match

<sup>\*</sup> State funding is subject to State appropriations and availability of funds. State funding is not guaranteed until appropriated and disbursed.

<sup>\*\*</sup> ROAP grant has a different application and award schedule, which is subject to an approved State budget before disbursements can be made. ROAP funding goes to each individual County.

## **Clay County (Rural System) Funding Eligibility**

### 1.2.2.1 Transit System Funding Eligibility Table

Funding Program	Eligibility	Federal Share	State Share	Local Match
5303	-	-	-	-
Capital - Purchase of Service	-	-	-	-
5310 Operating	Yes	50%	0%	50%
<u>5311</u>	Yes	Admin 80%, Operating 50%	Admin 5%, Operating 0%	Admin 15%, Operating 50%
Urban Advanced Technology	-	-	-	-
Urban STI	-	-	-	-
Rural STI*	Yes	80 - 90%	0 - 10%	10 - 20%
Combined Capital	Yes	80%	0 - 10%	10 - 20%
ConCPT CN	3-system coordination required	0%	50%	50%
ConCPT CO	2-system coordination required	0%	50%	50%
RO	-	-	-	-
ROAP**	Yes - May be suballocated through the County	0%	EDTAP 100%, EMPL 100%, RGP 100%	EDTAP 0%, EMPL 0%, RGP 0%
SMAP	-	-	-	-
TDM	-	-	-	-
Travelers' Aid	Yes	0%	50%	50%
Urban State Match	-	-	-	-
Non-STI Rural Expansion Vehicle	Yes	80%	0%	20%
Mobility Manager	Yes	80%	10%	10%
Capital Cost of Contracting	Yes	0 - 80% (Varies by Types of Contract)	0-10%	10% - 90% (Varies by Types of Contract)

Eligible Sources of Local Match

<sup>\*</sup> State funding is subject to State appropriations and availability of funds. State funding is not guaranteed until appropriated and disbursed.

<sup>\*\*</sup> ROAP grant has a different application and award schedule, which is subject to an approved State budget before disbursements can be made. ROAP funding goes to each individual County.

## **EBCI (Non-Profit) Funding Eligibility**

#### 1.2.2.1 Transit System Funding Eligibility Table

Funding Program	Eligibility	Federal Share	State Share	Local Match
5303	-	-	-	-
Capital - Purchase of Service	-	-	-	-
5310 Operating	-	-	-	-
5311	-	-	<del>-</del>	<del>-</del>
Urban Advanced Technology	-	-	-	-
Urban STI	-	-	-	-
Rural STI*	-	-	-	-
Combined Capital	-	-	-	<del>-</del>
ConCPT CN	3-system coordination required	0%	50%	50%
ConCPT CO	2-system coordination required	0%	50%	50%
RO	-	-	-	-
ROAP**	Yes (RGP only)	0%	RGP 100%	RGP 0%
SMAP	-	-	-	-
TDM	-	-	-	-
Travelers' Aid	Yes	0%	50%	50%
Urban State Match	-	-	-	-
Non-STI Rural Expansion Vehicle	-	-	-	-
Mobility Manager	-	<del>-</del>	-	<del>-</del>
Capital Cost of Contracting	-	-	-	-

**Eligible Sources of Local Match** 

<sup>\*</sup> State funding is subject to State appropriations and availability of funds. State funding is not guaranteed until appropriated and disbursed.

<sup>\*\*</sup> ROAP grant has a different application and award schedule, which is subject to an approved State budget before disbursements can be made. ROAP funding goes to each individual County.

# **Graham County (Rural System) Funding Eligibility**

#### 1.2.2.1 Transit System Funding Eligibility Table

Funding Program	Eligibility	Federal Share	State Share	Local Match
5303	-	-	-	-
Capital - Purchase of Service	-	-	-	-
5310 Operating	Yes	50%	0%	50%
<u>5311</u>	Yes	Admin 80%, Operating 50%	Admin 5%, Operating 0%	Admin 15%, Operating 50%
Urban Advanced Technology	-	-	-	-
Urban STI	-	-	-	-
Rural STI*	Yes	80 - 90%	0 - 10%	10 - 20%
Combined Capital	Yes	80%	0 - 10%	10 - 20%
ConCPT CN	3-system coordination required	0%	50%	50%
ConCPT CO	2-system coordination required	0%	50%	50%
RO	-	-	-	-
ROAP**	Yes - May be suballocated through the County	0%	EDTAP 100%, EMPL 100%, RGP 100%	EDTAP 0%, EMPL 0%, RGP 0%
SMAP	-	-	-	-
TDM	-	-	-	-
Travelers' Aid	Yes	0%	50%	50%
Urban State Match	-	-	-	-
Non-STI Rural Expansion Vehicle	Yes	80%	0%	20%
Mobility Manager	Yes	80%	10%	10%
Capital Cost of Contracting	Yes	0 - 80% (Varies by Types of Contract)	0-10%	10% - 90% (Varies by Types of Contract)

Eligible Sources of Local Match

<sup>\*</sup> State funding is subject to State appropriations and availability of funds. State funding is not guaranteed until appropriated and disbursed.

<sup>\*\*</sup> ROAP grant has a different application and award schedule, which is subject to an approved State budget before disbursements can be made. ROAP funding goes to each individual County.

## **Jackson County (Rural System) Funding Eligibility**

#### 1.2.2.1 Transit System Funding Eligibility Table

Funding Program	Eligibility	Federal Share	State Share	Local Match
5303	-	-	-	-
Capital - Purchase of Service	-	-	-	-
5310 Operating	Yes	50%	0%	50%
<u>5311</u>	Yes	Admin 80%, Operating 50%	Admin 5%, Operating 0%	Admin 15%, Operating 50%
Urban Advanced Technology	-	-	-	-
Urban STI	-	-	-	-
Rural STI*	Yes	80 - 90%	0 - 10%	10 - 20%
Combined Capital	Yes	80%	0 - 10%	10 - 20%
ConCPT CN	3-system coordination required	0%	50%	50%
ConCPT CO	2-system coordination required	0%	50%	50%
RO	-	-	-	-
ROAP**	Yes - May be suballocat- ed through the County	0%	EDTAP 100%, EMPL 100%, RGP 100%	EDTAP 0%, EMPL 0%, RGP 0%
SMAP	-	-	-	-
TDM	-	-	-	-
<u>Travelers' Aid</u>	Yes	0%	50%	50%
Urban State Match	-	-	-	-
Non-STI Rural Expansion Vehicle	Yes	80%	0%	20%
Mobility Manager	Yes	80%	10%	10%
Capital Cost of Contracting	Yes	0 - 80% (Varies by Types of Contract)	0-10%	10% - 90% (Varies by Types of Contract)

Eligible Sources of Local Match

<sup>\*</sup> State funding is subject to State appropriations and availability of funds. State funding is not guaranteed until appropriated and disbursed.

<sup>\*\*</sup> ROAP grant has a different application and award schedule, which is subject to an approved State budget before disbursements can be made. ROAP funding goes to each individual County.

# Macon County (Rural System) Funding Eligibility

#### 1.2.2.1 Transit System Funding Eligibility Table

Funding Program	Eligibility	Federal Share	State Share	Local Match
5303	-	-	-	-
Capital - Purchase of Service	-	-	-	-
5310 Operating	Yes	50%	0%	50%
<u>5311</u>	Yes	Admin 80%, Operating 50%	Admin 5%, Operating 0%	Admin 15%, Operating 50%
Urban Advanced Technology	-	-	-	-
Urban STI	-	-	-	-
Rural STI*	Yes	80 - 90%	0 - 10%	10 - 20%
Combined Capital	Yes	80%	0 - 10%	10 - 20%
ConCPT CN	3-system coordination required	0%	50%	50%
ConCPT CO	2-system coordination required	0%	50%	50%
RO	-	-	-	-
ROAP**	Yes - May be suballocat- ed through the County	0%	EDTAP 100%, EMPL 100%, RGP 100%	EDTAP 0%, EMPL 0%, RGP 0%
SMAP	-	-	-	-
TDM	-	-	-	-
<u>Travelers' Aid</u>	Yes	0%	50%	50%
Urban State Match	-	-	-	-
Non-STI Rural Expansion Vehicle	Yes	80%	0%	20%
Mobility Manager	Yes	80%	10%	10%
Capital Cost of Contracting	Yes	0 - 80% (Varies by Types of Contract)	0-10%	10% - 90% (Varies by Types of Contract)

Eligible Sources of Local Match

<sup>\*</sup> State funding is subject to State appropriations and availability of funds. State funding is not guaranteed until appropriated and disbursed.

<sup>\*\*</sup> ROAP grant has a different application and award schedule, which is subject to an approved State budget before disbursements can be made. ROAP funding goes to each individual County.

## Madison County Transportation Authority (Rural System) Funding Eligibility

### 1.2.2.1 Transit System Funding Eligibility Table

Funding Program	Eligibility	Federal Share	State Share	Local Match
5303	-	-	-	-
Capital - Purchase of Service	-	-	-	-
5310 Operating	Yes	50%	0%	50%
<u>5311</u>	Yes	Admin 80%, Operating 50%	Admin 5%, Operating 0%	Admin 15%, Operating 50%
Urban Advanced Technology	-	-	-	-
Urban STI	-	-	-	-
Rural STI*	Yes	80 - 90%	0 - 10%	10 - 20%
Combined Capital	Yes	80%	0 - 10%	10 - 20%
ConCPT CN	3-system coordination required	0%	50%	50%
ConCPT CO	2-system coordination required	0%	50%	50%
RO	-	-	-	-
ROAP**	Yes - May be suballocat- ed through the County	0%	EDTAP 100%, EMPL 100%, RGP 100%	EDTAP 0%, EMPL 0%, RGP 0%
SMAP	-	-	-	-
TDM	-	-	-	-
<u>Travelers' Aid</u>	Yes	0%	50%	50%
Urban State Match	-	-	-	-
Non-STI Rural Expansion Vehicle	Yes	80%	0%	20%
Mobility Manager	Yes	80%	10%	10%
Capital Cost of Contracting	Yes	0 - 80% (Varies by Types of Contract)	0-10%	10% - 90% (Varies by Types of Contract)

Eligible Sources of Local Match

<sup>\*</sup> State funding is subject to State appropriations and availability of funds. State funding is not guaranteed until appropriated and disbursed.

<sup>\*\*</sup> ROAP grant has a different application and award schedule, which is subject to an approved State budget before disbursements can be made. ROAP funding goes to each individual County.

## McDowell County Transportation (Rural System) Funding Eligibility

#### 1.2.2.1 Transit System Funding Eligibility Table

Funding Program	Eligibility	Federal Share	State Share	Local Match
5303	-	-	-	-
Capital - Purchase of Service	<del>-</del>	-	-	-
5310 Operating	Yes	50%	0%	50%
<u>5311</u>	Yes	Admin 80%, Operating 50%	Admin 5%, Operating 0%	Admin 15%, Operating 50%
Urban Advanced Technology	-	-	-	-
Urban STI	<del>-</del>	-	-	-
Rural STI*	Yes	80 - 90%	0 - 10%	10 - 20%
Combined Capital	Yes	80%	0 - 10%	10 - 20%
ConCPT CN	3-system coordination required	0%	50%	50%
ConCPT CO	2-system coordination required	0%	50%	50%
RO	-	-	-	-
ROAP**	Yes - May be suballocat- ed through the County	0%	EDTAP 100%, EMPL 100%, RGP 100%	EDTAP 0%, EMPL 0%, RGP 0%
SMAP	-	-	-	-
TDM	-	-	-	-
Travelers' Aid	Yes	0%	50%	50%
Urban State Match	-	=	-	-
Non-STI Rural Expansion Vehicle	Yes	80%	0%	20%
Mobility Manager	Yes	80%	10%	10%
Capital Cost of Contracting	Yes	0 - 80% (Varies by Types of Contract)	0-10%	10% - 90% (Varies by Types of Contract)

**Eligible Sources of Local Match** 

<sup>\*</sup> State funding is subject to State appropriations and availability of funds. State funding is not guaranteed until appropriated and disbursed.

<sup>\*\*</sup> ROAP grant has a different application and award schedule, which is subject to an approved State budget before disbursements can be made. ROAP funding goes to each individual County.

## Mitchell County Transportation Authority (Rural System) Funding Eligibility

### 1.2.2.1 Transit System Funding Eligibility Table

Funding Program	Eligibility	Federal Share	State Share	Local Match
5303	-	-	-	-
Capital - Purchase of Service	-	-	-	-
5310 Operating	Yes	50%	0%	50%
<u>5311</u>	Yes	Admin 80%, Operating 50%	Admin 5%, Operating 0%	Admin 15%, Operating 50%
Urban Advanced Technology	-	-	-	-
Urban STI	-	-	-	-
Rural STI*	Yes	80 - 90%	0 - 10%	10 - 20%
Combined Capital	Yes	80%	0 - 10%	10 - 20%
ConCPT CN	3-system coordination required	0%	50%	50%
ConCPT CO	2-system coordination required	0%	50%	50%
RO	-	-	-	-
ROAP**	Yes - May be suballocat- ed through the County	0%	EDTAP 100%, EMPL 100%, RGP 100%	EDTAP 0%, EMPL 0%, RGP 0%
SMAP	-	-	-	-
TDM	-	-	-	-
<u>Travelers' Aid</u>	Yes	0%	50%	50%
Urban State Match	-	-	-	-
Non-STI Rural Expansion Vehicle	Yes	80%	0%	20%
Mobility Manager	Yes	80%	10%	10%
Capital Cost of Contracting	Yes	0 - 80% (Varies by Types of Contract)	0-10%	10% - 90% (Varies by Types of Contract)

Eligible Sources of Local Match

<sup>\*</sup> State funding is subject to State appropriations and availability of funds. State funding is not guaranteed until appropriated and disbursed.

<sup>\*\*</sup> ROAP grant has a different application and award schedule, which is subject to an approved State budget before disbursements can be made. ROAP funding goes to each individual County.

# Mountain Projects Inc. Haywood Co. (Rural System) Funding Eligibility

#### 1.2.2.1 Transit System Funding Eligibility Table

Funding Program	Eligibility	Federal Share	State Share	Local Match
5303	-	-	-	-
Capital - Purchase of Service	-	-	-	-
5310 Operating	Yes	50%	0%	50%
<u>5311</u>	Yes	Admin 80%, Operating 50%	Admin 5%, Operating 0%	Admin 15%, Operating 50%
Urban Advanced Technology	-	-	-	-
Urban STI	-	-	-	-
Rural STI*	Yes	80 - 90%	0 - 10%	10 - 20%
Combined Capital	Yes	80%	0 - 10%	10 - 20%
ConCPT CN	3-system coordination required	0%	50%	50%
ConCPT CO	2-system coordination required	0%	50%	50%
RO	-	-	-	-
ROAP**	Yes - May be suballocated through the County	0%	EDTAP 100%, EMPL 100%, RGP 100%	EDTAP 0%, EMPL 0%, RGP 0%
SMAP	-	-	-	-
TDM	-	-	-	-
Travelers' Aid	Yes	0%	50%	50%
Urban State Match	-	-	-	-
Non-STI Rural Expansion Vehicle	Yes	80%	0%	20%
Mobility Manager	Yes	80%	10%	10%
Capital Cost of Contracting	Yes	0 - 80% (Varies by Types of Contract)	0-10%	10% - 90% (Varies by Types of Contract)

Eligible Sources of Local Match

<sup>\*</sup> State funding is subject to State appropriations and availability of funds. State funding is not guaranteed until appropriated and disbursed.

<sup>\*\*</sup> ROAP grant has a different application and award schedule, which is subject to an approved State budget before disbursements can be made. ROAP funding goes to each individual County.

### Polk County (Rural System) Funding Eligibility

#### 1.2.2.1 Transit System Funding Eligibility Table

Funding Program	Eligibility	Federal Share	State Share	Local Match
5303	-	-	-	-
Capital - Purchase of Service	-	-	-	-
5310 Operating	Yes	50%	0%	50%
<u>5311</u>	Yes	Admin 80%, Operating 50%	Admin 5%, Operating 0%	Admin 15%, Operating 50%
Urban Advanced Technology	-	-	-	-
Urban STI	-	-	-	-
Rural STI*	Yes	80 - 90%	0 - 10%	10 - 20%
Combined Capital	Yes	80%	0 - 10%	10 - 20%
ConCPT CN	3-system coordination required	0%	50%	50%
ConCPT CO	2-system coordination required	0%	50%	50%
RO	-	-	-	-
ROAP**	Yes - May be suballocat- ed through the County	0%	EDTAP 100%, EMPL 100%, RGP 100%	EDTAP 0%, EMPL 0%, RGP 0%
SMAP	-	-	-	-
TDM	-	-	-	-
<u>Travelers' Aid</u>	Yes	0%	50%	50%
Urban State Match	-	-	-	-
Non-STI Rural Expansion Vehicle	Yes	80%	0%	20%
Mobility Manager	Yes	80%	10%	10%
Capital Cost of Contracting	Yes	0 - 80% (Varies by Types of Contract)	0-10%	10% - 90% (Varies by Types of Contract)

Eligible Sources of Local Match

<sup>\*</sup> State funding is subject to State appropriations and availability of funds. State funding is not guaranteed until appropriated and disbursed.

<sup>\*\*</sup> ROAP grant has a different application and award schedule, which is subject to an approved State budget before disbursements can be made. ROAP funding goes to each individual County.

# Rutherford County Transit (Rural System) Funding Eligibility

#### 1.2.2.1 Transit System Funding Eligibility Table

Funding Program	Eligibility	Federal Share	State Share	Local Match
5303	-	-	-	-
Capital - Purchase of Service	-	-	-	-
5310 Operating	Yes	50%	0%	50%
<u>5311</u>	Yes	Admin 80%, Operating 50%	Admin 5%, Operating 0%	Admin 15%, Operating 50%
Urban Advanced Technology	-	-	-	-
Urban STI	-	-	-	-
Rural STI*	Yes	80 - 90%	0 - 10%	10 - 20%
Combined Capital	Yes	80%	0 - 10%	10 - 20%
ConCPT CN	3-system coordination required	0%	50%	50%
ConCPT CO	2-system coordination required	0%	50%	50%
RO	-	-	-	-
ROAP**	Yes - May be suballocat- ed through the County	0%	EDTAP 100%, EMPL 100%, RGP 100%	EDTAP 0%, EMPL 0%, RGP 0%
SMAP	-	-	-	-
TDM	-	-	-	-
<u>Travelers' Aid</u>	Yes	0%	50%	50%
Urban State Match	-	-	-	-
Non-STI Rural Expansion Vehicle	Yes	80%	0%	20%
Mobility Manager	Yes	80%	10%	10%
Capital Cost of Contracting	Yes	0 - 80% (Varies by Types of Contract)	0-10%	10% - 90% (Varies by Types of Contract)

Eligible Sources of Local Match

<sup>\*</sup> State funding is subject to State appropriations and availability of funds. State funding is not guaranteed until appropriated and disbursed.

<sup>\*\*</sup> ROAP grant has a different application and award schedule, which is subject to an approved State budget before disbursements can be made. ROAP funding goes to each individual County.

### **Swain County Focal Point on Aging Inc. (Rural System) Funding Eligibility**

#### 1.2.2.1 Transit System Funding Eligibility Table

Funding Program	Eligibility	Federal Share	State Share	Local Match
5303	-	-	-	-
Capital - Purchase of Service	-	-	-	-
5310 Operating	Yes	50%	0%	50%
<u>5311</u>	Yes	Admin 80%, Operating 50%	Admin 5%, Operating 0%	Admin 15%, Operating 50%
Urban Advanced Technology	-	-	-	-
Urban STI	-	=	-	<del>-</del>
Rural STI*	Yes	80 - 90%	0 - 10%	10 - 20%
Combined Capital	Yes	80%	0 - 10%	10 - 20%
ConCPT CN	3-system coordination required	0%	50%	50%
ConCPT CO	2-system coordination required	0%	50%	50%
RO	-	-	-	-
ROAP**	Yes - May be suballocat- ed through the County	0%	EDTAP 100%, EMPL 100%, RGP 100%	EDTAP 0%, EMPL 0%, RGP 0%
SMAP	-	-	-	-
TDM	-	-	<del>-</del>	-
Travelers' Aid	Yes	0%	50%	50%
Urban State Match	-	=	-	-
Non-STI Rural Expansion Vehicle	Yes	80%	0%	20%
Mobility Manager	Yes	80%	10%	10%
Capital Cost of Contracting	Yes	0 - 80% (Varies by Types of Contract)	0-10%	10% - 90% (Varies by Types of Contract)

Eligible Sources of Local Match

<sup>\*</sup> State funding is subject to State appropriations and availability of funds. State funding is not guaranteed until appropriated and disbursed.

<sup>\*\*</sup> ROAP grant has a different application and award schedule, which is subject to an approved State budget before disbursements can be made. ROAP funding goes to each individual County.

## **Transylvania County (Rural System) Funding Eligibility**

#### 1.2.2.1 Transit System Funding Eligibility Table

Funding Program	Eligibility	Federal Share	State Share	Local Match
5303	-	-	-	-
Capital - Purchase of Service	<del>-</del>	-	-	-
5310 Operating	Yes	50%	0%	50%
<u>5311</u>	Yes	Admin 80%, Operating 50%	Admin 5%, Operating 0%	Admin 15%, Operating 50%
Urban Advanced Technology	-	-	-	-
Urban STI	<del>-</del>	-	-	-
Rural STI*	Yes	80 - 90%	0 - 10%	10 - 20%
Combined Capital	Yes	80%	0 - 10%	10 - 20%
ConCPT CN	3-system coordination required	0%	50%	50%
ConCPT CO	2-system coordination required	0%	50%	50%
RO	-	-	-	-
ROAP**	Yes - May be suballocat- ed through the County	0%	EDTAP 100%, EMPL 100%, RGP 100%	EDTAP 0%, EMPL 0%, RGP 0%
SMAP	-	-	-	-
TDM	-	-	-	-
Travelers' Aid	Yes	0%	50%	50%
Urban State Match	-	=	-	-
Non-STI Rural Expansion Vehicle	Yes	80%	0%	20%
Mobility Manager	Yes	80%	10%	10%
Capital Cost of Contracting	Yes	0 - 80% (Varies by Types of Contract)	0-10%	10% - 90% (Varies by Types of Contract)

Eligible Sources of Local Match

<sup>\*</sup> State funding is subject to State appropriations and availability of funds. State funding is not guaranteed until appropriated and disbursed.

<sup>\*\*</sup> ROAP grant has a different application and award schedule, which is subject to an approved State budget before disbursements can be made. ROAP funding goes to each individual County.

# WCCA-Apple Country (Henderson County) (Rural System) Funding Eligibility

#### 1.2.2.1 Transit System Funding Eligibility Table

Funding Program	Eligibility	Federal Share	State Share	Local Match
5303	-	-	-	-
Capital - Purchase of Service	-	-	-	-
5310 Operating	Yes	50%	0%	50%
<u>5311</u>	Yes	Admin 80%, Operating 50%	Admin 5%, Operating 0%	Admin 15%, Operating 50%
Urban Advanced Technology	-	-	-	-
Urban STI	-	-	-	-
Rural STI*	Yes	80 - 90%	0 - 10%	10 - 20%
Combined Capital	Yes	80%	0 - 10%	10 - 20%
ConCPT CN	3-system coordination required	0%	50%	50%
ConCPT CO	2-system coordination required	0%	50%	50%
RO	-	-	-	-
ROAP**	Yes - May be suballocat- ed through the County	0%	EDTAP 100%, EMPL 100%, RGP 100%	EDTAP 0%, EMPL 0%, RGP 0%
SMAP	-	-	-	-
TDM	-	-	-	-
<u>Travelers' Aid</u>	Yes	0%	50%	50%
Urban State Match	-	-	-	-
Non-STI Rural Expansion Vehicle	Yes	80%	0%	20%
Mobility Manager	Yes	80%	10%	10%
Capital Cost of Contracting	Yes	0 - 80% (Varies by Types of Contract)	0-10%	10% - 90% (Varies by Types of Contract)

Eligible Sources of Local Match

<sup>\*</sup> State funding is subject to State appropriations and availability of funds. State funding is not guaranteed until appropriated and disbursed.

<sup>\*\*</sup> ROAP grant has a different application and award schedule, which is subject to an approved State budget before disbursements can be made. ROAP funding goes to each individual County.

# WCCA-Apple Country (Hendersonville) (Urban System) Funding Eligibility

#### 1.2.2.1 Transit System Funding Eligibility Table

Funding Program	Eligibility	Federal Share	State Share	Local Match
<u>5303</u>	Yes - May be suballo- cated through MPO	80%	0 - 10%	10 - 20%
Capital - Purchase of Service	-	-	-	<del>-</del>
5310 Operating - Direct Apportionment	Yes - Direct appor- tionment [not NCDOT]	50%	0%	50%
5311	-	-	-	-
<u>Urban Advanced Technology</u>	Yes	-	90%	10%
<u>Urban STI</u> *	Yes	80%	0 - 10%	10 - 20%
Rural STI*	-	-	-	-
Combined Capital	-	-	-	-
ConCPT CN	3-system coordination required	0%	50%	50%
ConCPT CO	2-system coordination required	0%	50%	50%
RO	-	-	-	-
ROAP	-	-	-	=
SMAP**	Yes	0%	50%	50%
<u>TDM</u>	Yes	There	will be a separate application fo	r FY26
Travelers' Aid	Yes	0%	50%	50%
<u>Urban State Match</u>	Yes	0%	10%	Variable
Non-STI Rural Expansion Vehicle	-	-	-	-
Mobility Manager	-	-	-	-
Capital Cost of Contracting	-	-	-	-

Eligible Sources of Local Match

<sup>\*</sup> State funding is subject to State appropriations and availability of funds. State funding is not guaranteed until appropriated and disbursed.

<sup>\*\*</sup> SMAP grants have a different application and award schedule, which is subject to an approved State budget before disbursements can be made.

### **WPRTA (Rural System) Funding Eligibility**

#### 1.2.2.1 Transit System Funding Eligibility Table

Funding Program	Eligibility	Federal Share	State Share	Local Match
5303	-	-	-	-
Capital - Purchase of Service	<del>-</del>	-	-	-
5310 Operating	Yes	50%	0%	50%
<u>5311</u>	Yes	Admin 80%, Operating 50%	Admin 5%, Operating 0%	Admin 15%, Operating 50%
Urban Advanced Technology	-	-	-	-
Urban STI	<del>-</del>	-	-	-
Rural STI*	Yes	80 - 90%	0 - 10%	10 - 20%
Combined Capital	Yes	80%	0 - 10%	10 - 20%
ConCPT CN	3-system coordination required	0%	50%	50%
ConCPT CO	2-system coordination required	0%	50%	50%
<u>RO</u>	Yes	0%	50%	50%
ROAP**	Yes - May be suballocat- ed through the County	0%	EDTAP 100%, EMPL 100%, RGP 100%	EDTAP 0%, EMPL 0%, RGP 0%
SMAP	-	-	-	-
TDM	-	-	-	-
Travelers' Aid	Yes	0%	50%	50%
Urban State Match	-	=	-	-
Non-STI Rural Expansion Vehicle	Yes	80%	0%	20%
Mobility Manager	Yes	80%	10%	10%
Capital Cost of Contracting	Yes	0 - 80% (Varies by Types of Contract)	0-10%	10% - 90% (Varies by Types of Contract)

**Eligible Sources of Local Match** 

<sup>\*</sup> State funding is subject to State appropriations and availability of funds. State funding is not guaranteed until appropriated and disbursed.

<sup>\*\*</sup> ROAP grant has a different application and award schedule, which is subject to an approved State budget before disbursements can be made. ROAP funding goes to each individual County.

### Wilkes Transportation Authority (Rural System) Funding Eligibility

#### 1.2.2.1 Transit System Funding Eligibility Table

Funding Program	Eligibility	Federal Share	State Share	Local Match
5303	-	-	-	-
Capital - Purchase of Service	<del>-</del>	-	-	-
5310 Operating	Yes	50%	0%	50%
<u>5311</u>	Yes	Admin 80%, Operating 50%	Admin 5%, Operating 0%	Admin 15%, Operating 50%
Urban Advanced Technology	-	-	-	-
Urban STI	-	=	-	-
Rural STI*	Yes	80 - 90%	0 - 10%	10 - 20%
Combined Capital	Yes	80%	0 - 10%	10 - 20%
ConCPT CN	3-system coordination required	0%	50%	50%
ConCPT CO	2-system coordination required	0%	50%	50%
<u>RO</u>	Yes	0%	50%	50%
ROAP**	Yes - May be suballocat- ed through the County	0%	EDTAP 100%, EMPL 100%, RGP 100%	EDTAP 0%, EMPL 0%, RGP 0%
SMAP	-	-	-	-
TDM	-	-	-	-
Travelers' Aid	Yes	0%	50%	50%
Urban State Match	-	=	-	-
Non-STI Rural Expansion Vehicle	Yes	80%	0%	20%
Mobility Manager	Yes	80%	10%	10%
Capital Cost of Contracting	Yes	0 - 80% (Varies by Types of Contract)	0-10%	10% - 90% (Varies by Types of Contract)

Eligible Sources of Local Match

<sup>\*</sup> State funding is subject to State appropriations and availability of funds. State funding is not guaranteed until appropriated and disbursed.

<sup>\*\*</sup> ROAP grant has a different application and award schedule, which is subject to an approved State budget before disbursements can be made. ROAP funding goes to each individual County.

# Yancey County Transportation (Rural System) Funding Eligibility

#### 1.2.2.1 Transit System Funding Eligibility Table

Funding Program	Eligibility	Federal Share	State Share	Local Match
5303	-	-	-	-
Capital - Purchase of Service	-	-	-	-
5310 Operating	Yes	50%	0%	50%
<u>5311</u>	Yes	Admin 80%, Operating 50%	Admin 5%, Operating 0%	Admin 15%, Operating 50%
Urban Advanced Technology	-	-	-	-
Urban STI	-	-	-	-
Rural STI*	Yes	80 - 90%	0 - 10%	10 - 20%
Combined Capital	Yes	80%	0 - 10%	10 - 20%
ConCPT CN	3-system coordination required	0%	50%	50%
ConCPT CO	2-system coordination required	0%	50%	50%
RO	-	-	-	-
ROAP**	Yes - May be suballocat- ed through the County	0%	EDTAP 100%, EMPL 100%, RGP 100%	EDTAP 0%, EMPL 0%, RGP 0%
SMAP	-	-	-	-
TDM	-	-	-	-
<u>Travelers' Aid</u>	Yes	0%	50%	50%
Urban State Match	-	-	-	-
Non-STI Rural Expansion Vehicle	Yes	80%	0%	20%
Mobility Manager	Yes	80%	10%	10%
Capital Cost of Contracting	Yes	0 - 80% (Varies by Types of Contract)	0-10%	10% - 90% (Varies by Types of Contract)

Eligible Sources of Local Match

<sup>\*</sup> State funding is subject to State appropriations and availability of funds. State funding is not guaranteed until appropriated and disbursed.

<sup>\*\*</sup> ROAP grant has a different application and award schedule, which is subject to an approved State budget before disbursements can be made. ROAP funding goes to each individual County.

## Alamance County (ACTA) (Rural System) Funding Eligibility

#### 1.2.2.1 Transit System Funding Eligibility Table

Funding Program	Eligibility	Federal Share	State Share	Local Match
5303	-	-	-	-
Capital - Purchase of Service	-	-	-	-
5310 Operating	Yes	50%	0%	50%
<u>5311</u>	Yes	Admin 80%, Operating 50%	Admin 5%, Operating 0%	Admin 15%, Operating 50%
Urban Advanced Technology	-	-	-	-
Urban STI	-	-	-	-
Rural STI*	Yes	80 - 90%	0 - 10%	10 - 20%
Combined Capital	Yes	80%	0 - 10%	10 - 20%
ConCPT CN	3-system coordination required	0%	50%	50%
ConCPT CO	2-system coordination required	0%	50%	50%
RO	-	-	-	-
ROAP**	Yes - May be suballocat- ed through the County	0%	EDTAP 100%, EMPL 100%, RGP 100%	EDTAP 0%, EMPL 0%, RGP 0%
SMAP	-	-	-	-
TDM	-	-	-	-
<u>Travelers' Aid</u>	Yes	0%	50%	50%
Urban State Match	-	-	-	-
Non-STI Rural Expansion Vehicle	Yes	80%	0%	20%
Mobility Manager	Yes	80%	10%	10%
Capital Cost of Contracting	Yes	0 - 80% (Varies by Types of Contract)	0-10%	10% - 90% (Varies by Types of Contract)

Eligible Sources of Local Match

<sup>\*</sup> State funding is subject to State appropriations and availability of funds. State funding is not guaranteed until appropriated and disbursed.

<sup>\*\*</sup> ROAP grant has a different application and award schedule, which is subject to an approved State budget before disbursements can be made. ROAP funding goes to each individual County.

# **Anson County (Rural System) Funding Eligibility**

#### 1.2.2.1 Transit System Funding Eligibility Table

Funding Program	Eligibility	Federal Share	State Share	Local Match
5303	-	-	-	-
Capital - Purchase of Service	-	-	-	-
5310 Operating	Yes	50%	0%	50%
<u>5311</u>	Yes	Admin 80%, Operating 50%	Admin 5%, Operating 0%	Admin 15%, Operating 50%
Urban Advanced Technology	-	-	-	-
Urban STI	-	=	-	<del>-</del>
Rural STI*	Yes	80 - 90%	0 - 10%	10 - 20%
Combined Capital	Yes	80%	0 - 10%	10 - 20%
ConCPT CN	3-system coordination required	0%	50%	50%
ConCPT CO	2-system coordination required	0%	50%	50%
RO	-	-	-	-
ROAP**	Yes - May be suballocat- ed through the County	0%	EDTAP 100%, EMPL 100%, RGP 100%	EDTAP 0%, EMPL 0%, RGP 0%
SMAP	-	-	-	-
TDM	-	-	<del>-</del>	-
Travelers' Aid	Yes	0%	50%	50%
Urban State Match	-	=	-	-
Non-STI Rural Expansion Vehicle	Yes	80%	0%	20%
Mobility Manager	Yes	80%	10%	10%
Capital Cost of Contracting	Yes	0 - 80% (Varies by Types of Contract)	0-10%	10% - 90% (Varies by Types of Contract)

Eligible Sources of Local Match

<sup>\*</sup> State funding is subject to State appropriations and availability of funds. State funding is not guaranteed until appropriated and disbursed.

<sup>\*\*</sup> ROAP grant has a different application and award schedule, which is subject to an approved State budget before disbursements can be made. ROAP funding goes to each individual County.

## **Burlington Link Transit (Small Urban System) Funding Eligibility**

#### 1.2.2.1 Transit System Funding Eligibility Table

Funding Program	Eligibility	Federal Share	State Share	Local Match
5303	-	-	-	-
Capital - Purchase of Service	-	-	<del>-</del>	<del>-</del>
5310 Operating	-	-	-	-
5311	-	-	-	-
Urban Advanced Technology	-	-	-	-
<u>Urban STI</u> *	Yes	80%	0 - 10%	10 - 20%
Rural STI	-	-	-	-
Combined Capital	-	-	-	-
ConCPT CN	3-system coordination required	0%	50%	50%
ConCPT CO	2-system coordination required	0%	50%	50%
RO	-	-	-	-
ROAP	-	-	-	-
SMAP**	Yes	0%	50%	50%
TDM	-	-	-	-
Travelers' Aid	Yes	0%	50%	50%
<u>Urban State Match</u>	Yes	0%	10%	Variable
Non-STI Rural Expansion Vehicle	-	-	-	-
Mobility Manager	-	-	<del>-</del>	<del>-</del>
Capital Cost of Contracting	-	-	-	-

Eligible Sources of Local Match

<sup>\*</sup> State funding is subject to State appropriations and availability of funds. State funding is not guaranteed until appropriated and disbursed.

<sup>\*\*</sup> SMAP grant has a different application and award schedule, which is subject to an approved State budget before disbursements can be made.

# **Cabarrus County (Rural System) Funding Eligibility**

#### 1.2.2.1 Transit System Funding Eligibility Table

Funding Program	Eligibility	Federal Share	State Share	Local Match
5303	-	-	-	-
Capital - Purchase of Service	-	-	-	-
5310 Operating	Yes	50%	0%	50%
<u>5311</u>	Yes	Admin 80%, Operating 50%	Admin 5%, Operating 0%	Admin 15%, Operating 50%
Urban Advanced Technology	-	-	-	-
Urban STI	-	-	-	-
Rural STI*	Yes	80 - 90%	0 - 10%	10 - 20%
Combined Capital	Yes	80%	0 - 10%	10 - 20%
ConCPT CN	3-system coordination required	0%	50%	50%
ConCPT CO	2-system coordination required	0%	50%	50%
RO	-	-	-	-
ROAP**	Yes - May be suballocated through the County	0%	EDTAP 100%, EMPL 100%, RGP 100%	EDTAP 0%, EMPL 0%, RGP 0%
SMAP	-	-	-	-
TDM	-	-	-	-
Travelers' Aid	Yes	0%	50%	50%
Urban State Match	-	-	-	-
Non-STI Rural Expansion Vehicle	Yes	80%	0%	20%
Mobility Manager	Yes	80%	10%	10%
Capital Cost of Contracting	Yes	0 - 80% (Varies by Types of Contract)	0-10%	10% - 90% (Varies by Types of Contract)

Eligible Sources of Local Match

<sup>\*</sup> State funding is subject to State appropriations and availability of funds. State funding is not guaranteed until appropriated and disbursed.

<sup>\*\*</sup> ROAP grant has a different application and award schedule, which is subject to an approved State budget before disbursements can be made. ROAP funding goes to each individual County.

# **Caswell County (Rural System) Funding Eligibility**

#### 1.2.2.1 Transit System Funding Eligibility Table

Funding Program	Eligibility	Federal Share	State Share	Local Match
5303	-	-	-	-
Capital - Purchase of Service	-	-	-	-
5310 Operating	Yes	50%	0%	50%
<u>5311</u>	Yes	Admin 80%, Operating 50%	Admin 5%, Operating 0%	Admin 15%, Operating 50%
Urban Advanced Technology	-	-	-	-
Urban STI	-	-	-	-
Rural STI*	Yes	80 - 90%	0 - 10%	10 - 20%
Combined Capital	Yes	80%	0 - 10%	10 - 20%
ConCPT CN	3-system coordination required	0%	50%	50%
ConCPT CO	2-system coordination required	0%	50%	50%
RO	-	-	-	-
ROAP**	Yes - May be suballocat- ed through the County	0%	EDTAP 100%, EMPL 100%, RGP 100%	EDTAP 0%, EMPL 0%, RGP 0%
SMAP	-	-	-	-
TDM	-	-	-	-
<u>Travelers' Aid</u>	Yes	0%	50%	50%
Urban State Match	-	-	-	-
Non-STI Rural Expansion Vehicle	Yes	80%	0%	20%
Mobility Manager	Yes	80%	10%	10%
Capital Cost of Contracting	Yes	0 - 80% (Varies by Types of Contract)	0-10%	10% - 90% (Varies by Types of Contract)

Eligible Sources of Local Match

<sup>\*</sup> State funding is subject to State appropriations and availability of funds. State funding is not guaranteed until appropriated and disbursed.

<sup>\*\*</sup> ROAP grant has a different application and award schedule, which is subject to an approved State budget before disbursements can be made. ROAP funding goes to each individual County.

### **Charlotte Area Transit System** (Urban System) Funding Eligibility

#### 1.2.2.1 Transit System Funding Eligibility Table

Funding Program	Eligibility	Federal Share	State Share	Local Match
<u>5303</u>	Yes - May be suballo- cated through MPO	80%	0 - 10%	10 - 20%
Capital - Purchase of Service	-	-	-	<del>-</del>
5310 Operating - Direct Apportionment	Yes - Direct appor- tionment [not NCDOT]	50%	0%	50%
5311	-	-	-	-
<u>Urban Advanced Technology</u>	Yes	-	90%	10%
<u>Urban STI</u> *	Yes	80%	0 - 10%	10 - 20%
Rural STI*	-	-	-	-
Combined Capital	-	-	-	-
ConCPT CN	3-system coordination required	0%	50%	50%
ConCPT CO	2-system coordination required	0%	50%	50%
RO	-	-	-	-
ROAP	-	-	-	=
SMAP**	Yes	0%	50%	50%
<u>TDM</u>	Yes	There	will be a separate application fo	r FY26
Travelers' Aid	Yes	0%	50%	50%
<u>Urban State Match</u>	Yes	0%	10%	Variable
Non-STI Rural Expansion Vehicle	-	-	-	-
Mobility Manager	-	-	-	-
Capital Cost of Contracting	-	-	-	-

**Eligible Sources of Local Match** 

<sup>\*</sup> State funding is subject to State appropriations and availability of funds. State funding is not guaranteed until appropriated and disbursed.

<sup>\*\*</sup> SMAP grants have a different application and award schedule, which is subject to an approved State budget before disbursements can be made.

# **Cleveland County (Rural System) Funding Eligibility**

#### 1.2.2.1 Transit System Funding Eligibility Table

Funding Program	Eligibility	Federal Share	State Share	Local Match
5303	-	-	-	-
Capital - Purchase of Service	<del>-</del>	-	-	-
5310 Operating	Yes	50%	0%	50%
<u>5311</u>	Yes	Admin 80%, Operating 50%	Admin 5%, Operating 0%	Admin 15%, Operating 50%
Urban Advanced Technology	-	-	-	-
Urban STI	<del>-</del>	-	-	-
Rural STI*	Yes	80 - 90%	0 - 10%	10 - 20%
Combined Capital	Yes	80%	0 - 10%	10 - 20%
ConCPT CN	3-system coordination required	0%	50%	50%
ConCPT CO	2-system coordination required	0%	50%	50%
RO	-	-	-	-
ROAP**	Yes - May be suballocat- ed through the County	0%	EDTAP 100%, EMPL 100%, RGP 100%	EDTAP 0%, EMPL 0%, RGP 0%
SMAP	-	-	-	-
TDM	-	-	-	-
Travelers' Aid	Yes	0%	50%	50%
Urban State Match	-	=	-	-
Non-STI Rural Expansion Vehicle	Yes	80%	0%	20%
Mobility Manager	Yes	80%	10%	10%
Capital Cost of Contracting	Yes	0 - 80% (Varies by Types of Contract)	0-10%	10% - 90% (Varies by Types of Contract)

Eligible Sources of Local Match

<sup>\*</sup> State funding is subject to State appropriations and availability of funds. State funding is not guaranteed until appropriated and disbursed.

<sup>\*\*</sup> ROAP grant has a different application and award schedule, which is subject to an approved State budget before disbursements can be made. ROAP funding goes to each individual County.

## **Concord CK Rider (Urban System) Funding Eligibility**

#### 1.2.2.1 Transit System Funding Eligibility Table

Funding Program	Eligibility	Federal Share	State Share	Local Match
<u>5303</u>	Yes - May be suballo- cated through MPO	80%	0 - 10%	10 - 20%
Capital - Purchase of Service	-	=	<del>-</del>	<del>-</del>
5310 Operating - Direct Apportionment	Yes - Direct appor- tionment [not NCDOT]	50%	0%	50%
5311	-	-	-	-
<u>Urban Advanced Technology</u>	Yes	-	90%	10%
<u>Urban STI</u> *	Yes	80%	0 - 10%	10 - 20%
Rural STI*	-	-	-	-
Combined Capital	-	-	-	-
ConCPT CN	3-system coordination required	0%	50%	50%
ConCPT CO	2-system coordination required	0%	50%	50%
RO	-	-	-	-
ROAP	-	-	-	-
SMAP**	Yes	0%	50%	50%
<u>TDM</u>	Yes	There	will be a separate application fo	r FY26
Travelers' Aid	Yes	0%	50%	50%
<u>Urban State Match</u>	Yes	0%	10%	Variable
Non-STI Rural Expansion Vehicle	-	-	-	-
Mobility Manager	-	-	-	-
Capital Cost of Contracting	-	-	-	-

Eligible Sources of Local Match

<sup>\*</sup> State funding is subject to State appropriations and availability of funds. State funding is not guaranteed until appropriated and disbursed.

<sup>\*\*</sup> SMAP grants have a different application and award schedule, which is subject to an approved State budget before disbursements can be made.

# Davidson County (Rural System) Funding Eligibility

#### 1.2.2.1 Transit System Funding Eligibility Table

Funding Program	Eligibility	Federal Share	State Share	Local Match
5303	-	-	-	-
Capital - Purchase of Service	-	-	-	-
5310 Operating	Yes	50%	0%	50%
<u>5311</u>	Yes	Admin 80%, Operating 50%	Admin 5%, Operating 0%	Admin 15%, Operating 50%
Urban Advanced Technology	-	-	-	-
Urban STI	-	-	-	-
Rural STI*	Yes	80 - 90%	0 - 10%	10 - 20%
Combined Capital	Yes	80%	0 - 10%	10 - 20%
ConCPT CN	3-system coordination required	0%	50%	50%
ConCPT CO	2-system coordination required	0%	50%	50%
RO	-	-	-	-
ROAP**	Yes - May be suballocat- ed through the County	0%	EDTAP 100%, EMPL 100%, RGP 100%	EDTAP 0%, EMPL 0%, RGP 0%
SMAP	-	-	-	-
TDM	-	-	-	-
<u>Travelers' Aid</u>	Yes	0%	50%	50%
Urban State Match	-	-	-	-
Non-STI Rural Expansion Vehicle	Yes	80%	0%	20%
Mobility Manager	Yes	80%	10%	10%
Capital Cost of Contracting	Yes	0 - 80% (Varies by Types of Contract)	0-10%	10% - 90% (Varies by Types of Contract)

Eligible Sources of Local Match

<sup>\*</sup> State funding is subject to State appropriations and availability of funds. State funding is not guaranteed until appropriated and disbursed.

<sup>\*\*</sup> ROAP grant has a different application and award schedule, which is subject to an approved State budget before disbursements can be made. ROAP funding goes to each individual County.

# Gaston County (Rural System) Funding Eligibility

#### 1.2.2.1 Transit System Funding Eligibility Table

Funding Program	Eligibility	Federal Share	State Share	Local Match
5303	-	-	-	-
Capital - Purchase of Service	-	-	-	-
5310 Operating	Yes	50%	0%	50%
<u>5311</u>	Yes	Admin 80%, Operating 50%	Admin 5%, Operating 0%	Admin 15%, Operating 50%
Urban Advanced Technology	-	-	-	-
Urban STI	-	-	-	-
Rural STI*	Yes	80 - 90%	0 - 10%	10 - 20%
Combined Capital	Yes	80%	0 - 10%	10 - 20%
ConCPT CN	3-system coordination required	0%	50%	50%
ConCPT CO	2-system coordination required	0%	50%	50%
RO	-	-	-	-
ROAP**	Yes - May be suballocated through the County	0%	EDTAP 100%, EMPL 100%, RGP 100%	EDTAP 0%, EMPL 0%, RGP 0%
SMAP	-	-	-	-
TDM	-	-	-	-
Travelers' Aid	Yes	0%	50%	50%
Urban State Match	-	-	-	-
Non-STI Rural Expansion Vehicle	Yes	80%	0%	20%
Mobility Manager	Yes	80%	10%	10%
Capital Cost of Contracting	Yes	0 - 80% (Varies by Types of Contract)	0-10%	10% - 90% (Varies by Types of Contract)

Eligible Sources of Local Match

<sup>\*</sup> State funding is subject to State appropriations and availability of funds. State funding is not guaranteed until appropriated and disbursed.

<sup>\*\*</sup> ROAP grant has a different application and award schedule, which is subject to an approved State budget before disbursements can be made. ROAP funding goes to each individual County.

# **Gastonia City (Urban System) Funding Eligibility**

#### 1.2.2.1 Transit System Funding Eligibility Table

Funding Program	Eligibility	Federal Share	State Share	Local Match
<u>5303</u>	Yes - May be suballo- cated through MPO	80%	0 - 10%	10 - 20%
Capital - Purchase of Service	-	-	-	<del>-</del>
5310 Operating - Direct Apportionment	Yes - Direct appor- tionment [not NCDOT]	50%	0%	50%
5311	-	-	-	-
<u>Urban Advanced Technology</u>	Yes	-	90%	10%
<u>Urban STI</u> *	Yes	80%	0 - 10%	10 - 20%
Rural STI*	-	-	-	-
Combined Capital	-	-	-	-
ConCPT CN	3-system coordination required	0%	50%	50%
ConCPT CO	2-system coordination required	0%	50%	50%
RO	-	-	-	-
ROAP	-	-	-	-
SMAP**	Yes	0%	50%	50%
<u>TDM</u>	Yes	There	will be a separate application fo	r FY26
Travelers' Aid	Yes	0%	50%	50%
<u>Urban State Match</u>	Yes	0%	10%	Variable
Non-STI Rural Expansion Vehicle	-	-	-	-
Mobility Manager	-	=	<del>-</del>	-
Capital Cost of Contracting	-	-	-	-

Eligible Sources of Local Match

<sup>\*</sup> State funding is subject to State appropriations and availability of funds. State funding is not guaranteed until appropriated and disbursed.

<sup>\*\*</sup> SMAP grants have a different application and award schedule, which is subject to an approved State budget before disbursements can be made.

## **Greensboro Transit Authority (Urban System) Funding Eligibility**

#### 1.2.2.1 Transit System Funding Eligibility Table

Funding Program	Eligibility	Federal Share	State Share	Local Match
<u>5303</u>	Yes - May be suballo- cated through MPO	80%	0 - 10%	10 - 20%
Capital - Purchase of Service	-	-	-	<del>-</del>
5310 Operating - Direct Apportionment	Yes - Direct appor- tionment [not NCDOT]	50%	0%	50%
5311	-	-	-	-
<u>Urban Advanced Technology</u>	Yes	-	90%	10%
<u>Urban STI</u> *	Yes	80%	0 - 10%	10 - 20%
Rural STI*	-	-	-	-
Combined Capital	-	-	-	-
ConCPT CN	3-system coordination required	0%	50%	50%
ConCPT CO	2-system coordination required	0%	50%	50%
RO	-	-	-	-
ROAP	-	-	-	=
SMAP**	Yes	0%	50%	50%
<u>TDM</u>	Yes	There	will be a separate application fo	r FY26
Travelers' Aid	Yes	0%	50%	50%
<u>Urban State Match</u>	Yes	0%	10%	Variable
Non-STI Rural Expansion Vehicle	-	-	-	-
Mobility Manager	-	-	-	-
Capital Cost of Contracting	-	-	-	-

Eligible Sources of Local Match

<sup>\*</sup> State funding is subject to State appropriations and availability of funds. State funding is not guaranteed until appropriated and disbursed.

<sup>\*\*</sup> SMAP grants have a different application and award schedule, which is subject to an approved State budget before disbursements can be made.

# **Guilford County (TAMS)** (Rural System) Funding Eligibility

#### 1.2.2.1 Transit System Funding Eligibility Table

Funding Program	Eligibility	Federal Share	State Share	Local Match
5303	-	-	-	-
Capital - Purchase of Service	-	-	-	-
5310 Operating	Yes	50%	0%	50%
<u>5311</u>	Yes	Admin 80%, Operating 50%	Admin 5%, Operating 0%	Admin 15%, Operating 50%
Urban Advanced Technology	-	-	-	-
Urban STI	-	-	-	-
Rural STI*	Yes	80 - 90%	0 - 10%	10 - 20%
Combined Capital	Yes	80%	0 - 10%	10 - 20%
ConCPT CN	3-system coordination required	0%	50%	50%
ConCPT CO	2-system coordination required	0%	50%	50%
RO	-	-	-	-
ROAP**	Yes - May be suballocat- ed through the County	0%	EDTAP 100%, EMPL 100%, RGP 100%	EDTAP 0%, EMPL 0%, RGP 0%
SMAP	-	-	-	-
TDM	-	-	-	-
<u>Travelers' Aid</u>	Yes	0%	50%	50%
Urban State Match	-	-	-	-
Non-STI Rural Expansion Vehicle	Yes	80%	0%	20%
Mobility Manager	Yes	80%	10%	10%
Capital Cost of Contracting	Yes	0 - 80% (Varies by Types of Contract)	0-10%	10% - 90% (Varies by Types of Contract)

Eligible Sources of Local Match

<sup>\*</sup> State funding is subject to State appropriations and availability of funds. State funding is not guaranteed until appropriated and disbursed.

<sup>\*\*</sup> ROAP grant has a different application and award schedule, which is subject to an approved State budget before disbursements can be made. ROAP funding goes to each individual County.

# **High Point Transit (Small Urban System) Funding Eligibility**

#### 1.2.2.1 Transit System Funding Eligibility Table

Funding Program	Eligibility	Federal Share	State Share	Local Match
5303	-	-	-	-
Capital - Purchase of Service	-	-	-	-
5310 Operating	-	-	-	-
5311	-	-	-	<del>-</del>
Urban Advanced Technology	-	-	-	-
<u>Urban STI</u> *	Yes	80%	0 - 10%	10 - 20%
Rural STI	-	-	-	-
Combined Capital	-	-	<del>-</del>	<del>-</del>
ConCPT CN	3-system coordination required	0%	50%	50%
ConCPT CO	2-system coordination required	0%	50%	50%
RO	-	-	-	-
ROAP	-	-	-	-
SMAP**	Yes	0%	50%	50%
TDM	-	-	-	<del>-</del>
Travelers' Aid	Yes	0%	50%	50%
<u>Urban State Match</u>	Yes	0%	10%	Variable
Non-STI Rural Expansion Vehicle	Yes	80%	0%	20%
Mobility Manager	-	-	-	-
Capital Cost of Contracting	-	-	-	-

Eligible Sources of Local Match

<sup>\*</sup> State funding is subject to State appropriations and availability of funds. State funding is not guaranteed until appropriated and disbursed.

<sup>\*\*</sup> SMAP grant has a different application and award schedule, which is subject to an approved State budget before disbursements can be made.

## **Iredell County (ICATS) (Rural System) Funding Eligibility**

#### 1.2.2.1 Transit System Funding Eligibility Table

Funding Program	Eligibility	Federal Share	State Share	Local Match
5303	-	-	-	-
Capital - Purchase of Service	<del>-</del>	-	-	-
5310 Operating	Yes	50%	0%	50%
<u>5311</u>	Yes	Admin 80%, Operating 50%	Admin 5%, Operating 0%	Admin 15%, Operating 50%
Urban Advanced Technology	-	-	-	-
Urban STI	<del>-</del>	-	-	-
Rural STI*	Yes	80 - 90%	0 - 10%	10 - 20%
Combined Capital	Yes	80%	0 - 10%	10 - 20%
ConCPT CN	3-system coordination required	0%	50%	50%
ConCPT CO	2-system coordination required	0%	50%	50%
RO	-	-	-	-
ROAP**	Yes - May be suballocat- ed through the County	0%	EDTAP 100%, EMPL 100%, RGP 100%	EDTAP 0%, EMPL 0%, RGP 0%
SMAP	-	-	-	-
TDM	-	=	-	<del>-</del>
Travelers' Aid	Yes	0%	50%	50%
<u>Urban State Match</u>	Yes	0%	10%	Variable
Non-STI Rural Expansion Vehicle	Yes	80%	0%	20%
Mobility Manager	Yes	80%	10%	10%
Capital Cost of Contracting	Yes	0 - 80% (Varies by Types of Contract)	0-10%	10% - 90% (Varies by Types of Contract)

Eligible Sources of Local Match

<sup>\*</sup> State funding is subject to State appropriations and availability of funds. State funding is not guaranteed until appropriated and disbursed.

<sup>\*\*</sup> ROAP grant has a different application and award schedule, which is subject to an approved State budget before disbursements can be made. ROAP funding goes to each individual County.

### Mecklenburg County (Urban System) Funding Eligibility

#### 1.2.2.1 Transit System Funding Eligibility Table

Funding Program	Eligibility	Federal Share	State Share	Local Match
<u>5303</u>	Yes - May be suballo- cated through MPO	80%	0 - 10%	10 - 20%
Capital - Purchase of Service	-	-	-	<del>-</del>
5310 Operating - Direct Apportionment	Yes - Direct appor- tionment [not NCDOT]	50%	0%	50%
5311	-	-	-	-
<u>Urban Advanced Technology</u>	Yes	-	90%	10%
<u>Urban STI</u> *	Yes	80%	0 - 10%	10 - 20%
Rural STI*	-	-	-	-
Combined Capital	-	-	-	-
ConCPT CN	3-system coordination required	0%	50%	50%
ConCPT CO	2-system coordination required	0%	50%	50%
RO	-	-	-	-
ROAP	-	-	-	=
SMAP**	Yes	0%	50%	50%
<u>TDM</u>	Yes	There	will be a separate application fo	r FY26
Travelers' Aid	Yes	0%	50%	50%
<u>Urban State Match</u>	Yes	0%	10%	Variable
Non-STI Rural Expansion Vehicle	-	-	-	-
Mobility Manager	-	-	-	-
Capital Cost of Contracting	-	-	-	-

**Eligible Sources of Local Match** 

<sup>\*</sup> State funding is subject to State appropriations and availability of funds. State funding is not guaranteed until appropriated and disbursed.

<sup>\*\*</sup> SMAP grants have a different application and award schedule, which is subject to an approved State budget before disbursements can be made.

### PART (Urban System) Funding Eligibility

#### 1.2.2.1 Transit System Funding Eligibility Table

Funding Program	Eligibility	Federal Share	State Share	Local Match
<u>5303</u>	Yes - May be suballo- cated through MPO	80%	0 - 10%	10 - 20%
Capital - Purchase of Service	-	-	-	<del>-</del>
5310 Operating - Direct Apportionment	Yes - Direct appor- tionment [not NCDOT]	50%	0%	50%
5311	-	-	-	-
<u>Urban Advanced Technology</u>	Yes	-	90%	10%
<u>Urban STI</u> *	Yes	80%	0 - 10%	10 - 20%
Rural STI*	-	-	-	-
Combined Capital	-	-	-	-
ConCPT CN	3-system coordination required	0%	50%	50%
ConCPT CO	2-system coordination required	0%	50%	50%
RO	-	-	-	-
ROAP	-	-	-	=
SMAP**	Yes	0%	50%	50%
<u>TDM</u>	Yes	There	will be a separate application fo	r FY26
Travelers' Aid	Yes	0%	50%	50%
<u>Urban State Match</u>	Yes	0%	10%	Variable
Non-STI Rural Expansion Vehicle	-	-	-	-
Mobility Manager	-	-	-	-
Capital Cost of Contracting	-	-	-	-

Eligible Sources of Local Match

<sup>\*</sup> State funding is subject to State appropriations and availability of funds. State funding is not guaranteed until appropriated and disbursed.

<sup>\*\*</sup> SMAP grants have a different application and award schedule, which is subject to an approved State budget before disbursements can be made.

# Randolph County (RCATS) (Rural System) Funding Eligibility

#### 1.2.2.1 Transit System Funding Eligibility Table

Funding Program	Eligibility	Federal Share	State Share	Local Match
5303	-	-	-	-
Capital - Purchase of Service	<del>-</del>	-	-	-
5310 Operating	Yes	50%	0%	50%
<u>5311</u>	Yes	Admin 80%, Operating 50%	Admin 5%, Operating 0%	Admin 15%, Operating 50%
Urban Advanced Technology	-	-	-	-
Urban STI	-	=	-	-
Rural STI*	Yes	80 - 90%	0 - 10%	10 - 20%
Combined Capital	Yes	80%	0 - 10%	10 - 20%
ConCPT CN	3-system coordination required	0%	50%	50%
ConCPT CO	2-system coordination required	0%	50%	50%
<u>RO</u>	Yes	0%	50%	50%
ROAP**	Yes - May be suballocat- ed through the County	0%	EDTAP 100%, EMPL 100%, RGP 100%	EDTAP 0%, EMPL 0%, RGP 0%
SMAP	-	-	-	-
TDM	-	-	-	-
Travelers' Aid	Yes	0%	50%	50%
Urban State Match	-	=	-	-
Non-STI Rural Expansion Vehicle	Yes	80%	0%	20%
Mobility Manager	Yes	80%	10%	10%
Capital Cost of Contracting	Yes	0 - 80% (Varies by Types of Contract)	0-10%	10% - 90% (Varies by Types of Contract)

**Eligible Sources of Local Match** 

<sup>\*</sup> State funding is subject to State appropriations and availability of funds. State funding is not guaranteed until appropriated and disbursed.

<sup>\*\*</sup> ROAP grant has a different application and award schedule, which is subject to an approved State budget before disbursements can be made. ROAP funding goes to each individual County.

## Rockingham (ADTS) (Rural System) Funding Eligibility

#### 1.2.2.1 Transit System Funding Eligibility Table

Funding Program	Eligibility	Federal Share	State Share	Local Match	
5303	-	-	-	-	
Capital - Purchase of Service	-	-	-	-	
5310 Operating	Yes	50%	0%	50%	
<u>5311</u>	Yes	Admin 80%, Operating 50%	Admin 5%, Operating 0%	Admin 15%, Operating 50%	
Urban Advanced Technology	-	-	-	-	
Urban STI	-	-	-	-	
Rural STI*	Yes	80 - 90%	0 - 10%	10 - 20%	
Combined Capital	Yes	80%	0 - 10%	10 - 20%	
ConCPT CN	3-system coordination required	0%	0% 50%		
ConCPT CO	2-system coordination required	0%	50%	50%	
RO	-	-	-	-	
ROAP**	Yes - May be suballocated through the County	0%	EDTAP 100%, EMPL 100%, RGP 100%	EDTAP 0%, EMPL 0%, RGP 0%	
SMAP	-	-	-	-	
TDM	-	-	-	-	
Travelers' Aid	Yes	0%	50%	50%	
Urban State Match	-	-	-	-	
Non-STI Rural Expansion Vehicle	Yes	80%	0%	20%	
Mobility Manager	Yes	80%	10%	10%	
Capital Cost of Contracting	Yes	0 - 80% (Varies by Types of Contract)	0-10%	10% - 90% (Varies by Types of Contract)	

Eligible Sources of Local Match

<sup>\*</sup> State funding is subject to State appropriations and availability of funds. State funding is not guaranteed until appropriated and disbursed.

<sup>\*\*</sup> ROAP grant has a different application and award schedule, which is subject to an approved State budget before disbursements can be made. ROAP funding goes to each individual County.

### Rowan Transit System (RTS) (Rural System) Funding Eligibility

#### 1.2.2.1 Transit System Funding Eligibility Table

Funding Program	Eligibility	Federal Share	State Share	Local Match	
5303	-	-	-	-	
Capital - Purchase of Service	al - Purchase of Service		-	-	
5310 Operating	Yes	50%	0%	50%	
<u>5311</u>	Yes	Admin 80%, Operating 50%	Admin 5%, Operating 0%	Admin 15%, Operating 50%	
Urban Advanced Technology	-	-	-	-	
Urban STI	-	-	-	-	
Rural STI*	Yes	80 - 90%	0 - 10%	10 - 20%	
Combined Capital	Yes	80%	0 - 10%	10 - 20%	
ConCPT CN	3-system coordination required	0%	50%	50%	
ConCPT CO	2-system coordination required	0%	50%	50%	
RO	-	-	-	-	
ROAP**	Yes - May be suballocat- ed through the County	0%	EDTAP 100%, EMPL 100%, RGP 100%	EDTAP 0%, EMPL 0%, RGP 0%	
SMAP	-	-	-	-	
TDM	-	-	-	-	
<u>Travelers' Aid</u>	Yes	0%	50%	50%	
Urban State Match	-	-	-	-	
Non-STI Rural Expansion Vehicle	Yes	80%	0%	20%	
Mobility Manager	Yes	80%	10%	10%	
Capital Cost of Contracting	Yes	0 - 80% (Varies by Types of Contract)	0-10%	10% - 90% (Varies by Types of Contract)	

Eligible Sources of Local Match

<sup>\*</sup> State funding is subject to State appropriations and availability of funds. State funding is not guaranteed until appropriated and disbursed.

<sup>\*\*</sup> ROAP grant has a different application and award schedule, which is subject to an approved State budget before disbursements can be made. ROAP funding goes to each individual County.

# Salisbury Transit System (STS) (Urban System) Funding Eligibility

#### 1.2.2.1 Transit System Funding Eligibility Table

Funding Program	Eligibility	Federal Share	State Share	Local Match
<u>5303</u>	Yes - May be suballo- cated through MPO	80%	0 - 10%	10 - 20%
Capital - Purchase of Service	-	-	-	<del>-</del>
5310 Operating - Direct Apportionment	Yes - Direct appor- tionment [not NCDOT]	50%	0%	50%
5311	-	-	-	-
<u>Urban Advanced Technology</u>	Yes	-	90%	10%
<u>Urban STI</u> *	Yes	80%	0 - 10%	10 - 20%
Rural STI*	-	-	-	-
Combined Capital	-	-	-	-
ConCPT CN	3-system coordination required	0%	50%	50%
ConCPT CO	2-system coordination required	0%	50%	50%
RO	-	-	-	-
ROAP	-	-	-	=
SMAP**	Yes	0%	50%	50%
<u>TDM</u>	Yes	There	will be a separate application fo	r FY26
Travelers' Aid	Yes	0%	50%	50%
<u>Urban State Match</u>	Yes	0%	10%	Variable
Non-STI Rural Expansion Vehicle	-	-	-	-
Mobility Manager	-	-	-	-
Capital Cost of Contracting	-	-	-	-

Eligible Sources of Local Match

<sup>\*</sup> State funding is subject to State appropriations and availability of funds. State funding is not guaranteed until appropriated and disbursed.

<sup>\*\*</sup> SMAP grants have a different application and award schedule, which is subject to an approved State budget before disbursements can be made.

# Stanly County (SCUSA) (Rural System) Funding Eligibility

#### 1.2.2.1 Transit System Funding Eligibility Table

Funding Program	Eligibility	Federal Share	State Share	Local Match	
5303	-	-	-	-	
Capital - Purchase of Service	al - Purchase of Service		-	-	
5310 Operating	Yes	50%	0%	50%	
<u>5311</u>	Yes	Admin 80%, Operating 50%	Admin 5%, Operating 0%	Admin 15%, Operating 50%	
Urban Advanced Technology	-	-	-	-	
Urban STI	-	-	-	-	
Rural STI*	Yes	80 - 90%	0 - 10%	10 - 20%	
Combined Capital	Yes	80%	0 - 10%	10 - 20%	
ConCPT CN	3-system coordination required	0%	50%	50%	
ConCPT CO	2-system coordination required	0%	50%	50%	
RO	-	-	-	-	
ROAP**	Yes - May be suballocat- ed through the County	0%	EDTAP 100%, EMPL 100%, RGP 100%	EDTAP 0%, EMPL 0%, RGP 0%	
SMAP	-	-	-	-	
TDM	-	-	-	-	
<u>Travelers' Aid</u>	Yes	0%	50%	50%	
Urban State Match	-	-	-	-	
Non-STI Rural Expansion Vehicle	Yes	80%	0%	20%	
Mobility Manager	Yes	80%	10%	10%	
Capital Cost of Contracting	Yes	0 - 80% (Varies by Types of Contract)	0-10%	10% - 90% (Varies by Types of Contract)	

Eligible Sources of Local Match

<sup>\*</sup> State funding is subject to State appropriations and availability of funds. State funding is not guaranteed until appropriated and disbursed.

<sup>\*\*</sup> ROAP grant has a different application and award schedule, which is subject to an approved State budget before disbursements can be made. ROAP funding goes to each individual County.

# **Union County (Rural System) Funding Eligibility**

#### 1.2.2.1 Transit System Funding Eligibility Table

Funding Program	Eligibility	Federal Share	State Share	Local Match
5303	-	-	-	-
Capital - Purchase of Service	<del>-</del>	-	-	-
5310 Operating	Yes	50%	0%	50%
<u>5311</u>	Yes	Admin 80%, Operating 50%	Admin 5%, Operating 0%	Admin 15%, Operating 50%
Urban Advanced Technology	-	-	-	-
Urban STI	<del>-</del>	-	-	-
Rural STI*	Yes	80 - 90%	0 - 10%	10 - 20%
Combined Capital	Yes	80%	0 - 10%	10 - 20%
ConCPT CN	3-system coordination required	0%	50%	50%
ConCPT CO	2-system coordination required	0%	50%	50%
RO	-	-	-	-
ROAP**	Yes - May be suballocat- ed through the County	0%	EDTAP 100%, EMPL 100%, RGP 100%	EDTAP 0%, EMPL 0%, RGP 0%
SMAP	-	-	-	-
TDM	-	-	-	-
Travelers' Aid	Yes	0%	50%	50%
Urban State Match	-	=	-	-
Non-STI Rural Expansion Vehicle	Yes	80%	0%	20%
Mobility Manager	Yes	80%	10%	10%
Capital Cost of Contracting	Yes	0 - 80% (Varies by Types of Contract)	0-10%	10% - 90% (Varies by Types of Contract)



Eligible Sources of Local Match

<sup>\*</sup> State funding is subject to State appropriations and availability of funds. State funding is not guaranteed until appropriated and disbursed.

<sup>\*\*</sup> ROAP grant has a different application and award schedule, which is subject to an approved State budget before disbursements can be made. ROAP funding goes to each individual County.

### WSTA (Urban System) Funding Eligibility

#### 1.2.2.1 Transit System Funding Eligibility Table

Funding Program	Eligibility	Federal Share	State Share	Local Match
<u>5303</u>	Yes - May be suballo- cated through MPO	80%	0 - 10%	10 - 20%
Capital - Purchase of Service	-	=	<del>-</del>	=
5310 Operating - Direct Apportionment	Yes - Direct appor- tionment [not NCDOT]	50%	0%	50%
5311	-	-	<del>-</del>	<del>-</del>
<u>Urban Advanced Technology</u>	Yes	-	90%	10%
<u>Urban STI</u> *	Yes	80%	0 - 10%	10 - 20%
Rural STI*	-	-	-	-
Combined Capital	<del>-</del>	-	<del>-</del>	<del>-</del>
ConCPT CN	3-system coordination required	0%	50%	50%
ConCPT CO	2-system coordination required	0%	50%	50%
RO	-	-	-	-
ROAP**	Yes - May be suballocat- ed through the County	0%	EDTAP 100%, EMPL 100%, RGP 100%	EDTAP 0%, EMPL 0%, RGP 0%
SMAP**	Yes	0%	50%	50%
<u>TDM</u>	Yes	There	will be a separate application fo	r FY26
<u>Travelers' Aid</u>	Yes	0%	50%	50%
<u>Urban State Match</u>	Yes	0%	10%	Variable
Non-STI Rural Expansion Vehicle	-	-	-	-
Mobility Manager	-	-	-	-
Capital Cost of Contracting	-	-	-	-

Eligible Sources of Local Match

<sup>\*</sup> State funding is subject to State appropriations and availability of funds. State funding is not guaranteed until appropriated and disbursed.

<sup>\*\*</sup> ROAP and SMAP grants have a different application and award schedule, which is subject to an approved State budget before disbursements can be made. ROAP funding goes to each individual County.

### YVEDDI (Rural System) Funding Eligibility

#### 1.2.2.1 Transit System Funding Eligibility Table

Funding Program	Eligibility	Federal Share	State Share	Local Match
5303	-	-	-	-
Capital - Purchase of Service	-	-	-	-
5310 Operating	Yes	50%	0%	50%
<u>5311</u>	Yes	Admin 80%, Operating 50%	Admin 5%, Operating 0%	Admin 15%, Operating 50%
Urban Advanced Technology	-	-	-	-
Urban STI	-	=	-	-
Rural STI*	Yes	80 - 90%	0 - 10%	10 - 20%
Combined Capital	Yes	80%	0 - 10%	10 - 20%
ConCPT CN	3-system coordination required	0%	50%	50%
ConCPT CO	2-system coordination required	0%	50%	50%
<u>RO</u>	Yes	0%	50%	50%
ROAP**	Yes - May be suballocat- ed through the County	0%	EDTAP 100%, EMPL 100%, RGP 100%	EDTAP 0%, EMPL 0%, RGP 0%
SMAP	-	-	-	-
TDM	-	-	-	-
Travelers' Aid	Yes	0%	50%	50%
Urban State Match	-	=	-	-
Non-STI Rural Expansion Vehicle	Yes	80%	0%	20%
Mobility Manager	Yes	80%	10%	10%
Capital Cost of Contracting	Yes	0 - 80% (Varies by Types of Contract)	0-10%	10% - 90% (Varies by Types of Contract)

**Eligible Sources of Local Match** 

<sup>\*</sup> State funding is subject to State appropriations and availability of funds. State funding is not guaranteed until appropriated and disbursed.

<sup>\*\*</sup> ROAP grant has a different application and award schedule, which is subject to an approved State budget before disbursements can be made. ROAP funding goes to each individual County.

### **Other Agency Funding Eligibility**

### 1.2.3 Other Agency Funding Eligibility

hat funding prog gibility Table):	rams could you manage directly as a non-transit agency? (click the buttons below				ow to open the	Other Agend	су	

# **Other Agency Funding Eligibility**

## 1.2.3.1 Other Agency Funding Eligibility Table

Funding Program	Eligibility	Federal Share	State Share	Local Match	
5303	-	-	-	-	
Capital - Purchase of Service	Yes	80%	0 - 10%	10 - 20%	
5310 Operating	-	-	-	-	
5311	-	<del>-</del>	-	-	
Urban Advanced Technology	-	-	-	-	
Urban STI	-	-	-	-	
Rural STI	-	-	-	-	
Combined Capital	-	<del>-</del>	-	-	
ConCPT CN					
ConCPT CO					
RO	-	-	-	-	
ROAP					
SMAP	-	-	-	-	
<u>TDM</u>	Maybe	There will be a separate application for FY26			
Travelers' Aid	Yes	0%	50%	50%	
Urban State Match	-	-	-	-	
Non-STI Rural Expansion Vehicle	-	-	-	-	
Mobility Manager	-	-	<del>-</del>	<del>-</del>	
Capital Cost of Contracting	-	-	-	-	

Eligible Sources of Local Match

Other Non-USDOT Federal Funds for Local Match

### 1.3 Program Overview / Funding Formula

As described in Parts 1.1 and 1.2 of this guidance, IMD provides access for public transportation systems and partners to receive public transportation funding from both the state and federal government. As an administrator of state and federal public transportation funds, NCDOT administers the application process, application review, contracting, compliance, and claims processes associated with each state or federal public transportation funding source listed below.

Refer to Part 1.2 for your particular eligibility for the public transportation funding programs listed below.

Click the buttons below to access information about particular public transportation funding sources administered by NCDOT.

## **5303 Program Overview**

#### 1.3.1 Purpose of Funding Source

The Section 5303 program provides funding for multi-modal transportation planning in metropolitan areas and states. Planning needs to be cooperative, continuous, and comprehensive resulting in long-range plans and short-range programs reflecting transportation investment priorities.

#### 1.3.2 Notes on Eligible Projects

IMD will provide one half the local match (10%) for FTA Section 5303 funded transit planning tasks if State funds are available. No state match will be provided for Section 5303 funds used for highway planning.

If the Section 5303 allocation for your urbanized area does not provide adequate funding to address the area's transit planning tasks, please indicate the additional source of funds in your Unified Planning Work Program (UPWP), such as Section 5307 Planning, Section 104(f) (PL), or local funds.

Note all of the Section 5303 and 5307 funds to be used for planning tasks must be shown in the UPWP.

#### 1.3.3 Priority of Grant Award

Each urbanized area receives a Section 5303 allocation from NCDOT for MPO transit planning activities. The allocations are provided in the <u>5303 Allocation Table</u>.

5303 Allocation Table

MPO/RPO Important Dates

# **Capital Purchase of Service Program Overview**

#### 1.3.1 Purpose of Funding Source

The goal of the Section 5310 program is to improve mobility for seniors and individuals with disabilities by removing barriers to transportation services and expanding the transportation mobility options available. Toward this goal, FTA provides financial assistance for transportation services planned, designed, and carried out to meet the special transportation needs of seniors and individuals with disabilities in all areas. A senior is an individual who is 65 years of age or older and the term 'disability' is defined in section 3(1) of the Americans with Disabilities Act (ADA) of 1990 (42 U.S.C. 12102). NCDOT provides access to Section 5310 funding for capital purchase of service expenditures through this application.

#### 1.3.2 Notes on Eligible Projects

Eligible projects include the purchase of public transportation trips/fares towards meeting the goals of the Section 5310 Program.

- ▶ Public transportation projects planned, designed, and carried out to meet the special needs of seniors and individuals with disabilities;
- ▶ Public transportation projects that exceed the requirements of the ADA of 1990 (42 U.S.C. 12101 et seq.);
- ▶ Public transportation projects that improve access to fixed route service and decrease reliance on complementary paratransit; and
- ▶ Alternatives to public transportation projects that assist seniors and individuals with disabilities with transportation.

The applicant must be the one administering the project, determining eligibility, arranging transit services, and/or operating the funded service. Passing through grant funding to another entity will not be allowed.

### 1.3.3 Priority of Grant Award

In determining a fair and equitable process for project selection, IMD considers the needs of projects that are currently in operation and the need to allow for the implementation of new projects. To that end, IMD has created a systematic set of scoring criteria that will be used to determine an overall point value per project score submitted by transit subrecipients across the state. This comprehensive scoring selection process has been created in conjunction with the overall program goals and to advance transportation services for elderly and disabled individuals in North Carolina. This scoring and evaluation framework for Section 5310 projects will result in an overall composite score that is used to make funding determinations per project.

# 5310 Operating Program Overview (1/2)

#### 1.3.1 Purpose of Funding Source

The goal of the Section 5310 program is to improve mobility for seniors and individuals with disabilities by removing barriers to transportation services and expanding the transportation mobility options available. Toward this goal, FTA provides financial assistance for transportation services planned, designed, and carried out to meet the special transportation needs of seniors and individuals with disabilities in all areas. A senior is an individual who is 65 years of age or older and the term 'disability' is defined in section 3(1) of the Americans with Disabilities Act (ADA) of 1990 (42 U.S.C. 12102). NCDOT provides access to Section 5310 funding for rural and small urban transit systems for operating expenditures through this application.

### 1.3.2 Notes on Eligible Projects

The Section 5310 "Other Section 5310 Projects" provides grant funds for capital and operating expenses to recipients for:

- ▶ Public transportation projects planned, designed, and carried out to meet the special needs of seniors and individuals with disabilities;
- ▶ Public transportation projects that exceed the requirements of the ADA of 1990 (42 U.S.C. 12101 et seq.);
- ▶ Public transportation projects that improve access to fixed route service and decrease reliance on complementary paratransit; and
- ▶ Alternatives to public transportation projects that assist seniors and individuals with disabilities with transportation.

Only applications from Community Transportation systems proposing projects benefiting seniors and individuals with disabilities living in rural areas and/or small urban areas, or non-transit systems such as an RPO applying for volunteer reimbursement projects will be reviewed for funding with this application. If you are interested in 5310 funding for services in a large urbanized area, you must contact your MPO to find out how their FTA-appropriated large urban 5310 funds are awarded.

The applicant must be the one administering the project, determining eligibility, arranging transit services, and/or operating the funded service. Passing through grant funding to another entity will not be allowed.

#### Continues on next page

# 5310 Operating Program Overview (2/2)

#### 1.3.3 Priority of Grant Award

In determining a fair and equitable process for project selection, IMD considers the needs of projects that are currently in operation and the need to allow for the implementation of new projects. To that end, IMD has created a systematic set of scoring criteria that will be used to determine an overall point value per project score submitted by transit subrecipients across the state. This comprehensive scoring selection process has been created in conjunction with the overall program goals and to advance transportation services for elderly and disabled individuals in North Carolina. This scoring and evaluation framework for Section 5310 projects will result in an overall composite score that is used to make funding determinations per project.

If operating projects are approved, they will be approved on a cost-per-trip reimbursement basis (50/50 cost sharing ratio – no state match will be provided for operating projects).

# **5311 Non-Urbanized Area Formula Program Overview**

#### 1.3.1 Purpose of Funding Source

Section 5311 funding is a federal formula grant for rural areas established to provide assistance to support public transportation in areas with populations of less than 50,000. This funding is provided to address the needs of rural area residents who often rely on public transit to reach their destinations.

#### 1.3.2 Notes on Eligible Projects

Eligible transportation systems (see Part 1.2) can use Section 5311 funds for public transportation projects in non-urbanized areas. Because most rural trips end in urbanized areas, Section 5311 funds can be used for portions of trips in urbanized areas; however, the primary beneficiary of Section 5311-funded transportation activity must be rural areas. A rural transit provider should consider designing its Section 5311-funded services to maximize use by members of the general public who are transportation disadvantaged such as elderly people and people with disabilities.

#### 1.3.3 Priority of Grant Award

North Carolina's coordinated approach to service delivery currently allows for the award of a single application (as a sub-recipient of NCDOT) within each designated service area as identified in the transit system's Transportation Development Plan (TDP) currently on-file with NCDOT. Section 5311 funding is only provided to a single sub-recipient within each geographical area (county or counties served by a regional transit system) as identified in that transit system's TDP. IMD will implement the adoption of a Governing Board resolution that designates the single designated 5311 applicant on a 5-year cycle. NCDOT's cycle is 2018, 2023, 2028 and so forth.

For the FY26 Call for Projects, the 5-year funding allocation formula developed for FY 2023 will continue to be used. The funding formula for FY26 provides 1) a base level of \$30,000 for each county in the 5311-funded transit system's service area, 2) a performance bonus carved from a 10% performance set-aside from the overall formula, and 3) a final apportionment based on the amount of funds that were generated by each transit system. The remaining funds are distributed based on the FTA apportionment formula which is how FTA determines the apportionment to each state. If the formula amount apportioned to a transit system was below FY 2023 totals, state or other federal funds were added to equal no more than a 10% reduction. This 10% reduction will continue each year until the funding matches the earned amounts. Ten percent (10%) of the funding will be based on performance as well. If you were above the apportioned amount, you will receive a slight increase. This funding formula allows for the future incorporation of performance criteria.

Identifying Your Reimbursable Operating Expenditure Amount

# **Urban Advanced Technology Program Overview**

#### 1.3.1 Purpose of Funding Source

Urban Advanced Technology funding is used to benefit transit systems in North Carolina utilizing a wide selection of technologies available today, enhancing the passenger experience enabling transit systems to improve safety and efficiencies in their operations. IMD encourages North Carolina's transit systems to employ advanced technologies fostering increased efficiencies throughout the state.

### 1.3.2 Notes on Eligible Projects

IMD administers the Urban Advanced Technology grant available to the urban and regional transit systems of North Carolina on a competitive basis. Urban Advanced Technology grants provide funding for technology projects meeting the following criteria:

- ▶ The project must be included in the Regional Intelligent Transportation System (ITS) Strategic Deployment Plans
- ▶ Depicts an understanding and implementation of the NCDOT/ITRE Definitions for Implementing Technologies
- ► Adheres to the Advanced Technology Policy
- ► Submits a Memorandum of Understanding for execution with IMD related to initial implementation and on-going maintenance of technologies purchased with funding from this program.
- ► Adopts a resolution authorizing the transit system to enter into an agreement with NCDOT and verified in the local share certificate

Projects may request up to 90% state match with a 10% local share.

#### 1.3.3 Priority of Grant Award

Funding is awarded to projects that can be completed within the period of performance and are ready to move forward as soon as the project period of performance begins. Proof of these activities must be submitted prior to the project being released. If this requirement cannot be met, the application should be postponed to future years. If you have active projects and are unable to complete another project on time or have not started your current project(s), please wait on another application cycle to apply.

Applications are evaluated based on:

- ▶ Addressing NCDOT mission, goals, values, and meeting focus areas of application
- ▶ Application quality, project goals, and measurements of success
- ▶ Past successes in project management and completions
- ► Successful past project management experience

## **Urban STI Program Overview**

#### 1.3.1 Purpose of Funding Source

Systems awarded a grant through NCDOT's Prioritization Process must complete an application in the fiscal year they are using the funds to receive the state match of Highway Trust Funds. The Urban-STI application is used by direct recipients of federal funds from the FTA to apply for and receive reimbursement of the State portion of STI.

#### 1.3.2 Notes on Eligible Projects

Transit systems have the opportunity to apply for an expansion vehicle using the Urban STI Capital application after successfully working with the local RPO, MPO, or NCDOT Division Engineer to submit for and win award of funding through NCDOT's Prioritization Process. The entire project must be submitted for funding consideration through this program (partial phases cannot be submitted for funding e.g., engineering and design). However, a segment including all phases (ROW, Utilities, Design, and Construction) for a fixed guideway project can be submitted. Only projects with a total cost of \$40,000 or greater are eligible.

Note that technology projects are not eligible to be submitted as an STI project. This includes projects such as transit signal prioritization and cameras.

Click the box to the right to see the summary of Urban-STI projects programmed in FY26.

#### 1.3.3 Priority of Grant Award

Funding allocations made through this program will be considered on a competitive basis and are not guaranteed.

STIP Approved Project List

## **Rural STI Program Overview**

#### 1.3.1 Purpose of Funding Source

Systems awarded a grant through STI in NCDOT's Prioritization Process must complete an application in the fiscal year they are using the funds to receive the state match of Highway Trust Funds. The Rural-STI application allows systems to add federal funds where IMD has oversight of the application for the project and receives reimbursement.

#### 1.3.2 Notes on Eligible Projects

Transit systems have the opportunity to apply for an expansion vehicle using the Rural STI Capital application after successfully working with the local RPO, MPO, or NCDOT Division Engineer to submit for and win award of funding through NCDOT's Prioritization Process. The entire project must be submitted for funding consideration through this program (partial phases cannot be submitted for funding e.g., engineering and design). However, a segment including all phases (ROW, Utilities, Design, and Construction) for a fixed guideway project can be submitted. Only projects with a total cost of \$40,000 or greater are eligible.

Note that technology projects are not eligible to be submitted as an STI project. This includes projects such as transit signal prioritization and cameras.

Click the box to the right to see the summary of Rural-STI projects programmed in FY26.

#### 1.3.3 Priority of Grant Award

Funding allocations made through this program will be considered on a competitive basis and are not guaranteed.

STIP Approved Project List

## **Combined Capital Overview**

#### 1.3.1 Purpose of Funding Source

The Combined Capital program allows identified rural and small urban systems the opportunity to apply for funding for capital projects in a single application. This provides IMD the flexibility to fund the approved projects with the type of federal funding programs that best suit the desired projects while managing the funds in the most efficient and effective manner. The Combined Capital application utilizes funds from the 5311, 5307, and 5339 federal programs.

#### 1.3.2 Notes on Eligible Projects

Section 5311 grantees and/or small urban Section 5307 grantees are allowed to request vehicles based on the replacement schedule provided by their assigned Regional Grant Specialist (RGS).

Replacement vehicles must meet the minimum useful life mileage outlined in Capital Replacement Schedule. Click the box to the right to access the Capital Replacement Schedule. Vehicles must meet useful life by June 30, 2024 to be replaced in FY26. Vehicles applied for that do not meet the required mileage criteria will be withdrawn from the list and from the system's individual application. Vehicles will not be replaced due to the age of the vehicle. Note in particular that assets that have met useful life will not automatically be replaced.

Systems can apply for EV's but are only eligible if they have initiated a feasibility study and EV infrastructure design OR already have charging infrastructure in place. Funding for the feasibility study may or may not be included in the grant award. Charging infrastructure must be used for transit vehicles only.

Applicants should consult the FY26 Technology Specification (Click the box to the right) before requesting any replacements of Other Capital Technology or Advanced Baseline Technology.

Transit systems should not use this application for expansion vehicle needs. Transit systems have the opportunity to apply for an expansion vehicle using either the Non-STI Rural Expansion Vehicle application or the Rural STI Capital application. Note that the Rural STI application is applicable only where an applicant has successfully worked with their local RPO, MPO, or NCDOT Division Engineer to submit for and win award of funding through NCDOT's Prioritization Process.

This application excludes Direct Purchase of Service requests, which should be included in the Capital Purchase of Service application.

### 1.3.2 Priority of Grant Award

Please note that this is a competitive program and, while every effort will be made to fund eligible capital needs identified through the application process, overall program funding is limited and award of all funding requests is not guaranteed.

Capital Replacement Schedule

FY26 Technology Specifications\*

\* The list of replacement vehicles won't be available in the EBS applications until mid-to-late July.

## **ConCPT CN Program Overview (1/2)**

#### 1.3.1 Purpose of Funding Source

The purpose of the consolidation portion (CN) of the ConCPT funding is to reduce the number of NCDOT IMD grantees while expanding the level of services offered in our communities. Funding will be provided for full-consolidations where two or more public transportation grantees merge into a single grantee.

#### 1.3.2 Notes on Eligible Projects

ConCPT funds must be directly applied to public transportation projects and cannot be used to offset local funding. Consolidation funds may only be used for operating expenses. The lead agency will be the applicant/recipient of the funds.

ConCPT funding is limited to a maximum of \$200,000 per year for each grantee involved in the consolidation project. However, the actual funding levels will be based on the local funds used to pay for expenses according to the most recent NC Operating Statistics (OpStats) for the individual public transportation systems involved in the project. For FY26 applications, Fiscal Year 2022 Operating Statics will be used. The figures in Table 1 show the maximum funding level and are based on each individual system's OpStats data, not the combined total after consolidation. Thus, the maximum available funding is the sum of the figures for each system involved in the consolidation. For example, two-system consolidation where one system has greater than \$800,000 in local funding and the other has system has \$250,000 in funding will receive a maximum of \$325,000. Funds may be reduced depending on the number and quality of applications received.

Table 1. Maximum Funding Per Consolidating System

Local Funding (OpStats)	ConCPT Funding (Maximum)		
>\$800,000	\$200,000		
\$601,000-\$800,000	\$175,000		
\$400,001-\$600,000	\$150,000		
\$200,000-\$400,000	\$125,000		
<\$200,000	1/2 of Local Funding		

#### Continues on next page

## **ConCPT CN Program Overview (2/2)**

### 1.3.3 Priority of Grant Award

Consolidation plans will be evaluated according to their potential for reducing the number of NCDOT IMD grantees while improving the quality of services in the local areas.

Because it is unlikely applications received will perfectly align to the targeted expenditure level (based on quality and quantity of applications), NCDOT reserves the right to adjust the funding levels below the maximum to enable all funds to be expended on projects meeting the goals of the ConCPT program.

## **ConCPT CO Program Overview**

#### 1.3.1 Purpose of Funding Source

The purpose of the coordination portion (CO) of the ConCPT funding is to enhance coordination between NCDOT IMD grantees. Funding will be provided for coordination activities where three or more public transportation grantees agree to establish formal relationships to maximize resources, gain efficiencies, and improve access to public transportation. The primary goal of this ConCPT funding is to establish formal relationships between the transit systems for long-distance routes.

#### 1.3.2 Notes on Eligible Projects

ConCPT funds must be directly applied to public transportation projects and cannot be used to offset local funding. Coordination funds may only be used for operating expenses. The lead agency will be the applicant/recipient of the funds.

The routes should include at least three transit systems and must operate every weekday using a published schedule. The routes should be designed to provide access to major medical destinations and nearby regional and intercity transportation facilities such as multi-modal centers and intercity bus stops. Service to other regional destinations such as community colleges should also be considered.

NCDOT IMD's preferred method of reimbursement is to agree with the lead agency on the cost of service to be provided (miles/hours, hours and a wait time hourly rate) and agree on the base route of the service to be provided, preferably two times per day. Then, with appropriate documentation, NCDOT IMD will pay for ½ of the service provided.

ConCPT funding is limited to a maximum of \$200,000 per year for each grantee involved in the coordination project. However, it is anticipated that most projects will be funded at levels lower than the maximum.

### 1.3.3 Priority of Grant Award

Criteria for evaluating the plans will be based on the increased mobility and cost savings the proposed service will provide.

Because it is unlikely applications received will perfectly align to the targeted expenditure level (based on quality and quantity of applications), NCDOT reserves the right to adjust the funding levels below the maximum to enable all funds to be expended.

# Rural State Operating Funds Program Overview

#### 1.3.1 Purpose of Funding Source

The Rural State Operating (RO) grants are available to Small Fixed Route, Regional, and Rural/Urban Consolidated systems to assist in delivering important transit service beyond that which is supported by federal formula funding programs. The purpose of the RO funding program is to extend general transportation opportunities and increase ridership in our rural areas.

#### 1.3.2 Notes on Eligible Projects

The RO grant is made up of state and local dollars. The state share will be 50% and the local share will also be 50%. Reimbursement will either be by route or trip as selected in the application. The state will pay 50% of the net operating expenses.

#### 1.3.3 Priority of Grant Award

Click the box to the right to see the instructions for identifying your reimbursable operating expenditure amount.



RO grants depend on the state funding availability. Funding might not be available for a certain fiscal year. How to Calculate Net Operating Expense

**RO Funding Availabliity** 

# Rural Operating Assistance Program Overview (1/2)

#### 1.3.1 Purpose of Funding Source

NCDOT provides state-funded transportation assistance for rural transit providers through the Rural Operating Assistance Program (ROAP). ROAP has three components outlined below:

Elderly and Disabled Transportation Assistance Program (EDTAP):

Provides operating assistance for the transportation of the state's elderly and disabled citizens

Employment and Transportation Assistance Program (EMPL):

- 1) Intended to help DSS clients that transitioned off Work First or Temporary Assistance for Needy Families (TANF) in the previous 12 months; or Workforce Development Program participants; or
- 2) Intended to help the transportation of disadvantaged public; and/or
- 3) Intended to help the general public travel to work, employment training, and/or other employment-related destinations

#### Rural General Public Program (RGP):

Intended to provide transportation services for individuals from the county who do NOT have a human service agency or organization that will pay for the transportation service.

- 1) The passenger's origin or destination must be in the rural area.
- 2) RGP trips can be coordinated on vehicles with other human services trips.

#### 1.3.2 Notes on Eligible Projects

A county which uses any ROAP funds for non-public transportation trips will not receive further disbursements of ROAP funding until the amount of ROAP funds misspent has been repaid. ROAP funds spent will be accounted for by program on the monthly ROAP report form through Smartsheet.

The county or eligible authority may choose to maintain control of the ROAP funds and reimburse sub-recipients for trip-based services after they have been provided. Or, the county or eligible authority may disburse the ROAP funds to the sub-recipients prior to trips being provided, assuming the county or authority plans to monitor throughout the period of performance whether the trips and transportation services are being provided to eligible individuals and whether all expenditures are allowable.

#### Continues on next page

# **Rural Operating Assistance Program Overview (2/2)**

#### 1.3.3 Priority of Grant Award

The ROAP funding formulas remain the same as in previous years and are distributed across the following three funding project categories EDTAP, EMPL, and RGP. ROAP is a disbursement program and, as such, differs from other funding programs defined by this Unified Grant Application process.

\*Refer to the ROAP guidance available on <u>Connect NCDOT Website</u> for the FY26 application. The guidance will be posted after the State budget is approved and certified.

## **SMAP Program Overview**

#### 1.3.1 Purpose of Funding Source

The intention of this State Maintenance Assistance Program (SMAP) is to provide operating assistance to urban, small-urban, and urban regional fixed route and commuter bus systems through a state-funded disbursement that functions with low overhead and paperwork.

#### 1.3.2 Notes on Eligible Projects

Eligible uses of the funds are limited to a system's operating costs. Operating expenses are defined in the FTA Circular 9030.1E for the Section 5307 program. Preventive maintenance and ADA service costs now defined for federal grants as capital eligible expenses are still considered operating expenses for SMAP funds. Note: SMAP funds cannot be used as a local match to other state-funded programs, such as the Urban Technology Program grants or the Transportation Demand Management program. These funds support statewide mobility interests including cross-jurisdictional travel.

#### 1.3.3 Priority of Grant Award

The grant will be disbursed as follows:

- 10% equal share
- 30% local commitment
- 60% performance
  - o 30% trips relative to the statewide average
  - o 30% net cost per trip relative to the statewide average
  - o Total expenses minus fares and other operating revenues divided by total trips
  - o Regional providers handled separately

The connectivity portion of the formula is \$2M and distributed proportionally.

SMAP is a disbursement program and, as such, differs from other funding programs defined by this Unified Grant Application process.

\*Refer to the SMAP guidance available on <u>Connect NCDOT Website</u> for the FY26 application. The guidance will be posted after the State budget is approved and certified.

# **Transportation Demand Management Application Overview**

#### 1.3.1 Purpose of Funding Source

Transportation Demand Management (TDM) programs promote alternative transportation options to the single occupant vehicle. Included among these alternatives are carpooling, vanpooling, telecommuting, transit, bicycle, flexible work hours, compressed workweeks and parking policies/pricing structures. NCDOT IMD is funding these TDM programs to continue supporting the provisions of the Ambient Air Quality Improvement Act of 1999 (Senate Bill 953), which addressed concerns over ground level ozone pollution from motor vehicles and the need to deal with increasing vehicle miles traveled (VMT) and nitrous oxide (NOx) emissions. The bill established a goal of reducing the growth of commuter VMT in the state by 25 percent from 2000 until 2009, which was achieved. Continuing strides have been made in the years following this achievement.

Urban and rural areas in the state interested in a TDM Program who do not currently receive state TDM funds should contact their regional planner (Regional Contact Information).

## **Travelers' Aid Program Overview**

#### 1.3.1 Purpose of Funding Source

The mission of the Travelers' Aid program is to advance and support a network of human service providers committed to assisting individuals and families who are in transition or crisis and are disconnected from their support systems. Travelers' Aid programs consist of a diverse group of human service non-profit organizations and a network of transportation providers. While each agency shares the core service of helping stranded travelers, many Travelers' Aid agencies provide shelter for the homeless, transitional housing, job training, counseling, local transportation assistance, and other programs to help people in crisis.

#### 1.3.2 Notes on Eligible Projects

The overall purpose of the Travelers' Aid Program is to provide intercity bus and/or train tickets for disadvantaged individuals, victims of domestic violence, and stranded travelers in need of transportation to other locations in times of distress.

# **Urban State Match Program Overview**

#### 1.3.1 Purpose of Funding Source

NCDOT IMD responds to requests for Urban State Match Funding to be used as a match for both federal (FTA and FHWA) and locally funded urban transit projects. Federal funding sources which can be matched through these requests include 5307 Urbanized Area Formula Grants, 5339 Bus and Bus Facilities, 5337 State of Good Repair Grants, 5310 Elderly and Disabled, and Discretionary grants from the FTA. In addition, locally funded projects are eligible for a state match. Urban State Match funds are available from the upcoming State Fiscal Year 2026 appropriations and must be used in the fiscal year they are received.

#### 1.3.2 Notes on Eligible Projects

Only facility projects included in the STIP in FY 2013 or before and not part of the STI Process are eligible for state match. Facility projects are limited to costs associated with a new building or rehabilitation/renovation of an existing building. They do not include other projects such as park and ride lots, bus shelters, etc. Vehicle replacements prioritized through the STI process are not eligible for state match.

Note that any project where reimbursement requests will not be made during FY26 (July 1, 2025 to June 30, 2026) is not eligible for FY26 state match. Those projects can be submitted for a state match request during a year in which claims will be submitted. Urban State Match money must be spent in the fiscal year it is acquired.

### 1.3.3 Priority of Grant Award

Projects will be evaluated based on transit system operating performance factors and vehicle fleet characteristics. In addition, whether the transit system has received state match funds over the past two years will be considered. Flexibility is important in the analysis of project submissions due to individual transit system characteristics and funding amounts of individual project submissions in relation to limits on funding totals.



Application should be summitted only when receiving a vehicle during this fiscal year

# Non-STI Rural Expansion Vehicle Program Overview

#### 1.3.1 Purpose of Funding Source

This funding opportunity is for rural systems who are interested in applying for an expansion vehicle. State matching funds will not be provided for projects funded through this program.

#### 1.3.2 Notes on Eligible Projects

Eligible projects are expansion vehicles and the security cameras, lettering and logos, and other such additions to the vehicle only. Computers, furniture, and other capital requests are not eligible under this grant.

All projects eligible for STI to be funded with FTA Section 5311 funds or 5307 funds must be submitted and scored under STI.

### 1.3.3 Priority of Grant Award

The opportunity for funding requests made through this program will only be considered after all Combined Capital funding requests. NCDOT will prioritize the funding of vehicle replacement requests over any requests made through this program. Funding allocations made through this program will be considered on a competitive basis.

# **Mobility Manager Program Overview**

#### 1.3.1 Purpose of Funding Source

The Mobility Manager Program consists of short-range planning and management activities, projects for improving coordination among public transportation and other transportation-service providers carried out by a recipient or sub-recipient through an agreement entered into with a person, including a government entity, under 49 U.S.C. Chapter 53 (other than Section 5309).

#### 1.3.2 Notes on Eligible Projects

General marketing and administrative duties are not eligible activities for the Mobility Manager position. The Mobility Manager Program does not include operating public transportation services. Funds from the Rural Operating Assistance Program cannot be used as a match for a Mobility Manager project.

#### 1.3.3 Priority of Grant Award

NCDOT IMD will consider all the Mobility Manager project applications, but may not fund all of them, if it is determined that funding more than one creates a duplication of effort within the same geographic and/or service area. Funding is not guaranteed for the Mobility Manager Program, and if a project is selected it could be partially funded.

In determining a fair and equitable process for project selection, IMD considers the needs of projects that are currently in operation and the need to allow for the implementation of new projects. To that end, IMD has created a systematic set of scoring criteria that will be used to determine an overall point value per project score submitted by transit subrecipients across the state. This comprehensive scoring selection process has been created in conjunction with the overall program goals and to advance transportation services for elderly and disabled individuals in North Carolina. This scoring and evaluation framework for Section 5310 projects will result in an overall composite score that is used to make funding determinations per project.

# **Capital Cost of Contracting Program Overview**

### 1.3.1 Purpose of Funding Source

The Integrated Mobility Division (IMD) has created a separate grant for Capital activities related to Capital Cost of Contracting. This grant opportunity is a sub-section of the State's allocation of Section 5311 or 5339 funding and has been developed to promote the development and expansion of microtransit systems across the state.

Capital cost of contracting is used in cases when transit agencies elect to work with a contractor to provide transit operations or maintenance services or vehicles that will be used in public transportation service. The Federal Transit Administration (FTA) will provide funding assistance for the capital used for these types of transit service contracts with a private company. The capital consumed during the contract period typically includes a proportionate share of funding provided by the FTA, the private contractor along with the transit agency. FTA refers to this concept of assisting with the capital used in the contract period as "Capital Cost of Contracting."

Only costs that are attributed to the privately owned assets by contractor are eligible for funding assistance. Capital items, like rolling stock, purchased with federal, state or local funding assistance are not eligible expenses for capital cost of contracting.

#### 1.3.2 Notes on Eligible Projects

Current Section 5311 sub-recipients are eligible to apply for funding for Capital Cost of Contracting, but application restrictions, i.e., complete project, duplicate project, regional participation, may apply. Transit agencies may utilize Capital Cost of Contracting when offering additional types of transit service like microtransit, that have not been traditionally offered in a particular location.

IMD Capital Cost of Contracting Toolkit

# PART 2 Eligible Expenditures

# PART 2 Eligible Expenditures

#### 2.1 G Codes & UPTAS Compliance

All community transportation systems are required to utilize the Uniform Public Transportation Accounting

System (UPTAS) for budgeting and reporting. NCDOT created and maintains UPTAS to communicate in a standardized language with transportation partners (to include local governments and transit authorities) through a unified set of accounting codes specific to transportation expenditures. UPTAS outlines the codes to be used by applicants so that applicants can communicate with NCDOT accountants for budgeting, accounting, invoicing, and reporting purposes. Please refer to the UPTAS guidance (link at right) for further details.

In the following Part 2.2, this guidance document will detail which codes, as outlined in UPTAS, are eligible by associated public transportation grant funding source. Part 2.2 details the accounting codes that should be used when creating, submitting, and reporting on your public transportation grant applications. Although not detailed in the linked UPTAS document, Part 2.2 also provides information for programs that utilize M-Codes and other accounting mechanisms where managed by NCDOT.

**UPTAS** 

# PART 2 Eligible Expenditures

#### 2.2 Eligible Expenses

While an applicant's governing body will determine the particular items for expenditure for any particular funding source within identified eligibility for each funding source; applicant reporting on expenditures/desired expenditures will need to utilize the correct UPTAS codes associated with those expenditures.

Based on the public transportation grants for which you will apply, click the links in the cells below to identify eligible expenditures listed by the associated UPTAS accounting codes. Note that reference to these applicable codes will be necessary in order to submit an application through the online application submittal process (through Electronic Business System or EBS). Please refer to the UPTAS guidance (link at right) for further details.

Disclaimer: Eligible expenses may vary from what is stated in this guidance document.

5303	Capital Purchase of Service	5310 Operating	5311*	Urban Advanced Technology	Urban STI
• 5303 Eligible Planning Expenses [link]	Capital Purchase of Service Eligible Expenses [link]	• 5310 Eligible Operating Expenses [link]	5311 Eligible     Administration     Expenses [link]     5311 Eligible     Operating Expenses     [link]	Urban Advanced     Technology Eligible     Capital Expenses [link]	• Urban STI Eligible Capital Expenses [link]
Rural STI	Combined Capital	ConCPT CN	ConCPT CO	RO	Travelers' Aid
• Rural STI Eligible Capital Expenses [link]	Combined Capital Eligible Expenses (Rural System) [link]     Combined Capital Eligible Expenses (Small Urban System)	ConCPT CN Eligible     Administration     Expenses [link]     ConCPT CN Eligible     Operating Expenses     [link]	ConCPT CO Eligible     Operating Expenses     [link]	RO Eligible Operating Expenses [link]	• Travelers' Aid Eligible Capital Expenses [link]
Urban State Match	Non-STI Rural	Mobility Manager	Capital Cost of Contracting		
Urban State Match Eligible Capital Expenses [link]	Non-STI Rural Eligible Capital Expenses [link]	Mobility Manager Eligible Capital Expenses [link]	Capital Cost of Contracting Expenses [link]		

#### **UPTAS**

\* May use 5311 allocation for any combination of Administrative and Operating expenses.

## **5303 Eligible Planning Expenses**

#### 2.2.1 5303 Eligible Planning Expenses

Applicants eligible for Section 5303 funding may apply for eligible planning expenses. State funding is not guaranteed until programmed and is only partially reimbursed depending on the availability. Use this information below to identify your desired 5303 expenditures by M-Code.

Applications not using valid FTA task codes will not be approved. Please be sure that codes used match FTA codes currently in use. Check the FTA website for possible updates to FTA codes prior to application submission: <a href="https://www.transit.dot.gov/funding/grantee-resources/teamtrams/scope-activity-line-item-tree">https://www.transit.dot.gov/funding/grantee-resources/teamtrams/scope-activity-line-item-tree</a>

In addition, please make sure these codes match the ones used in the budget within your EBS application.

#### **Metropolitan Planning**

M-Code - FTA task code - Description

M302 - 442100 - Program Support Administration

M303 - 442200 - General Development / Comprehensive Planning

M304 - 442301 - Longterm Trans Plan - System Level

M305 - 442302 - Longterm Trans Plan - Project Level

M306 - 442400 - Short Range Transportation Planning

M307 - 442500 - Transportation Improvement Program

M308 - 442612 - Coordination of Non- Emergency Human Service Transportation

M309 - 442613 - Participation of Transit Operators in Metropolitan

& Statewide Planning
M310 - 442614 - Planning for Transit Systems Management /

M310 - 442614 - Planning for Transit Systems Management / Operations to Increase Ridership

M311 - 442615 - Support Transit Capital Investment Decisions through Effective Systems Planning

M312 - 442616 - Incorporating Safety & Security in Transp Planning

M313 - 442700-Other Activities

## **PART 2 Eligible Expenditure**

# **Capital Purchase of Service Eligible Expenses**

#### 2.2.1 Capital Purchase of Service Eligible Expenses

Funding for the Capital Purchase of Service Program comes from the state's allocation of Section 5310. Funding is not guaranteed and will only be approved for the codes listed below. If an application is approved, full documentation will be required when submitting claims for reimbursement.

#### **G600 Contracts, Grants, Subsidies and Allocations**

G610 Private Operator Contracts
G611 Direct Purchase of Service (Private)
G640 Public Operator Contracts
G641 Direct Purchase of Service (Public)

**UPTAS** 

## **5310 Eligible Operating Expenses**

#### 2.2.1 5310 Eligible Operating Expenses

Applicants eligible for Section 5310 funding may apply for eligible operating expenses. State funding is not guaranteed until programmed and is only partially reimbursed depending on the availability. Use this information below to identify your desired 5310 expenditures by G-Code.

#### **G300 Current Obligations And Services**

G310 Travel and Transportation
G313 Transportation of Clients / Others for transit systems

#### **G600 Contracts, Grants, Subsidies and Allocations**

G620 Purchased Transportation Services G621 Volunteer Reimbursement **UPTAS** 

## **5311 Eligible Admin Expenses**

#### 2.2.1 5311 Eligible Administration Expenses (1/2)

Applicants eligible for Section 5311 funding may apply to use their allocated funding for either administration expenses, operating expenses, or a combination of both administration and operating expenses. The total of an applicant's Section 5311 Administration and Section 5311 Operating expenses cannot exceed the amount allocated to that applicant for Section 5311.

#### **G100 Personal Services (All)**

G120 Salaries and Wages

G121 Salaries and Wages - Full-time

G122 Salaries and Wages - Overtime

G125 Salaries and Wages - Part-time (Receives Benefits)

G126 Salaries and Wages-temp. & Part-time (No Benefits)

G127 Salaries and Wages - Longevity

G180\* Fringe Benefit

G181 Social Security Contribution

**G182 Retirement Contribution** 

G183\* Hospitalization Insurance Contribution

G184 Disability Insurance Contribution

G185 Unemployment Compensation
Contribution

G186 Worker's Compensation Contribution

G189\* Other (Physicals, Bonus, Insurance, Etc.) Fringe Benefits

G190 Professional Services

G191 Accounting

G192 Legal

G195 Management Consultant

**G196 Drug Testing Contract** 

G197 Drug Tests

G198 Medical Review Officer

G199 Other - Professional Services

#### **G200 Supplies And Materials**

G210 Household and Cleaning Supplies

G211 Janitorial Supplies - (House-

keeping)

G212 Uniforms

G260 Office Supplies and Materials

G261 Office Supplies and Materials

G270 Donated/Contributed Supplies /

Equipment

G271 Donated / Contributed Supplies/ Equipment

G280 Heating and Utility Supplies

G281 Air Conditioner / Furnace Filters

G290 Other Supplies and Materials G291 Computer Supplies

#### **G300 Current Obligations And Services**

G310 Travel and Transportation

G311 Travel

G312 Travel Subsistence

G320 Communications

G321 Telephone Service

G322 Internet Service Provider Fee

G323 Combined Service Fee

G325 Postage

G329 Other Communications

G330 Utilities

G331 Electricity

G332 Fuel Oil

G333 Natural Gas

G334 Water

G335 Sewer

G336 Trash Collection

G337 Single / Combined Utility Bill

G339 Other Utilities

G340 Printing and Binding

G341 Printing & Reproduction

G349 Other Printing & Binding

G350 Repairs and Maintenance

G354\* Shop Equipment

G355 Office & Computer Equipment

G357 Communications Equipment

G358 Other Repairs and Maintenance

Office Related

G359 Other Repairs and Maintenance

G360 Donated / Contributed Labor/

Services

G361 Donated / Contributed Labor/

Services

G370 Advertising / Promotion Media

G371 Marketing - Paid Advertisements

G372\* Promotional Items

G373 Other Advertising/Promotion Media (Specify)

# Eligible Sources of Local Match

- \* G180 Benefits can only be reimbursable for the positions specifically listed in the grant
- \* G183 Hospitalization is only for the associated employee cost; family coverage is not eligible
- \* G189 Applicants must list specifically what the other fringe benefits are (for example, list the company name e.g. "Charles Schwab" and the type e.g." 401k"). Applicants can also list other insurance types such as "vision" or "dental" without the company name listed.
- \* G354 Must have on-site maintenance shop
- \* G372 Promotional items may make up a maximum of 25% of the requested amount of the overall application budget. (EBS will auto-calculate maximum)

List continues on next page

## **5311 Eligible Admin Expenses**

#### 2.2.1 5311 Eligible Administration Expenses (2/2)

G380 Computer Support Services

G381 Computer Programming Services

G382 Computer Support / Technical
Assistance Services

G390 Other Services

G391 Legal Advertising

G392 Laundry and Dry Cleaning

G393 Temporary Help Services

G394 Cleaning Services

G395 Training - Employee Education Expense

G396 Management Services

G398 Security Services

G399 Other Services

#### **G400 Fixed Charges And Other Services**

G410 Rental of Real Property

G412 Rent of Building

G413 Rent of Offices

G419 Other Rentals

G420 Lease of Computer Equipment

G421 Lease of Computer Hardware

G422 Lease of Computer Software

G430 Lease of Other Equipment

G431 Lease of Reproduction Equipment

G432 Lease of Postal Meter

G433 Lease of Communication

Equipment

G439 Lease Other Equipment

G440 Services And Maintenance Contracts

G441 Maintenance Contracts -

Communications Equipment

G442 Maintenance Contracts - Office

Equipment

G443 Maintenance Contracts - Reproduction Equipment

G444 Maintenance Contracts - Vehicles

G448 Other Service and Maintenance

Contracts - Office Related

G449 Other Service and Maintenance

Contracts

G450 Insurance and Bonding

G451 Insurance - Property and General

Liability

G452 Insurance - Vehicles

G453 Insurance - Fidelity

G454 Insurance - Professional Liabilities

G455 Insurance - Special Liabilities

G480\* Indirect Costs

**G481 Central Services** 

G490 Other Fixed Charges / Current

Expenses

G491 Dues and Subscriptions

G499 Other Fixed Charges / Current

Expenses

# Eligible Sources of Local Match

\* G480 - Indirect costs must be verified by our compliance officer. Contact IMD's compliance officer during the application process if there is a desire to use this G-Code.

## **5311 Eligible Operating Expenses**

#### 2.2.1 5311 Eligible Operating Expenses

Applicants eligible for Section 5311 funding may apply to use their allocated funding for either administration expenses, operating expenses, or a combination of both administration and operating expenses. The total of an applicant's Section 5311 Administration and Section 5311 Operating expenses cannot exceed the amount allocated to that applicant for Section 5311.

Only net operating expenses are eligible for reimbursement. Click the link in the blue box below and to the right for detailed instructions to identify reimbursable operating expenses.

#### **G300 Current Obligations and Services**

G313 Transportation of Clients / Others for transit systems

**UPTAS** 

Eligible Sources of Local Match

Identifying your Reimbursable Operating Expenditure Amount

### **PART 2 Eligible Expenditure**

# **Urban Advanced Technology Eligible Capital Expenses**

#### 2.2.1 Urban Advanced Technology Eligible Capital Expenses

Applicants eligible for Urban Advanced Technology funding may apply for capital expenses. Use this information below to identify your desired Urban Advanced Technology expenditures by G-Code. Eligible expenditures may include but are not limited to:

- 1. Technologies designed to enhance safety and customer experience
- 2. Technologies designed to improve operational efficiency including advanced scheduling software and integration of on-demand micro-transit solutions (refer to Technology RFP)
- 3. Technologies designed to reduce the impacts of COVID-19 on passengers (i.e., contactless payment system, etc.)
- 4. Camera systems

#### **G500 Capital Outlay**

G520 Technology
G523 Computer Software
G524 Scheduling Software for AT
G525 Network Server
G527 Automatic Vehicle Location
G528 Data Communication Device

**UPTAS** 

## **Urban STI Eligible Capital Expenses**

#### 2.2.1 Urban STI Eligible Capital Expenses

Applicants eligible for Urban STI funding may apply for eligible capital expenses. State funding is not guaranteed until programmed and is only partially reimbursed depending on the availability. Use this information below to identify your desired Urban STI expenditures by M-Code.

Applications not using valid FTA task codes will not be approved. Please be sure that codes used match FTA codes currently in use. Check the FTA website for possible updates to FTA codes prior to application submission: <a href="https://www.transit.dot.gov/funding/grantee-resources/teamtrams/scope-activity-line-item-tree">https://www.transit.dot.gov/funding/grantee-resources/teamtrams/scope-activity-line-item-tree</a>

In addition, please make sure these codes match the ones used in the budget within your EBS application.

#### **Bus Rolling Stock**

#### **Buy Replacements - Capital Bus**

M100 - 111201 - Buy Bus 40ft Replacements

M101 - 111202 - Buy Bus 35ft Replacements

M102 - 111203 - Buy Bus 30ft Replacements

M103 - 111204 - Buy Bus < 30ft Replacements

M105 - 111207 - Buy Bus Commuter / Suburban Replacements

M106 - 111209 - Buy Bus Trolley Replacements

M107 - 111215 - Buy Vans Replacements

M108 - 111216 - Buy Sedan / Station Wagon Replacements

#### **Bus Stations/ Stops / Terminals**

M165 - 113301 - Construction of Bus Terminal

M175 - 113401 - Rehab / Renovation of Bus Terminal

#### **Bus Support Equipments / Facilities**

#### Acquisition

M216 - 114209 - Acquisition of Surveillance / Security

#### Construction

M221 - 114301 - Construction of Admin Building

M222 - 114302 - Construction of Maintenance Facility

M223 - 114303 - Construction of Admin / Maintenance Facility

M224 - 114304 - Construction of Storage Facility

M225 - 114305 - Construction of Yards & Shops

#### Rehab / Renovation

M234 - 114401 - Rehab / Renovation of Admin Building

M235 - 114402 - Rehab / Renovation of Maintenance Facility

M236 - 114403 - Rehab / Renovation of Admin / Maintenance Facility

M237 - 114404 - Rehab / Renovation of Storage Facility

M238 - 114405 - Rehab / Renovation of Yards & Shops

## **Rural STI Eligible Capital Expenses**

#### 2.2.1 Rural STI Eligible Capital Expenses

Applicants eligible for Rural STI funding may apply for eligible capital expenses. State funding is not guaranteed until programmed and is only partially reimbursed depending on the availability. Use this information below to identify your desired Rural STI expenditures by G-Code.

#### **G500 Capital Outlay**

G530 New Construction and Land Purchase

G531 New Construction of Transit Facility

G532 Purchase Of Modular Structure

G535 Land Acquisition

G550 Other Equipment

**G557 Fareboxes** 

G560 Motor Vehicles for Expansion of Services

G561 30 - to 40-ft Transit Bus W/lift (Expansion)

G562 30 - to 40-ft Transit Bus W/lift (Expansion)

G563 25-ft Light Transit Vehicle (Expansion)

G565 Van Conversion (Expansion)

G566 Standard Van (Expansion)

G567 25-ft Light Transit Vehicle W/lift (Expansion)

G568 Lift-equipped Van (Expansion)

G570 Other Motor Vehicles

G572 Mini-van (Expansion)

G574 Support Vehicle (Specify Replacement or Expansion)

G578 20-ft Light Transit Vehicle W/lift (Specify Replacement or Expansion)

G579 22-ft Light Transit Vehicle W/lift (Expansion)

G580 Facility Acquisitions and Improvement

G581 Construction / Project Management Services

G582 Facility Acquisition

G583\* Bus Stop Shelters / Benches

G584 Park and Ride Lots

G588 Engineering & Design Services

G590 Other Improvements and Capital Outlay

G591 Vehicle Lettering and Logos G595 Service Vehicle G596 Vehicle Security / Surveillance Equipment

**UPTAS** 

Eligible Sources of Local Match

\* G583 - Must be \$40,000 or greater, or bundled along corridor

### **Combined Capital Eligible Expenses**

### 2.2.1 Combined Capital Eligible Expenses (Rural System)

This program allows eligible transit systems an opportunity to apply for funding capital projects on a single application while providing IMD the flexibility to fund the approved projects in the most efficient manner possible. Funding is prioritized for requests made for vehicles based on the replacement schedule provided by IMD. Other capital needs are funded on an as-available basis at the discretion of IMD.

#### **G500 Capital Outlay**

G510 Office Furniture and Equipment

G511 Office Furniture

G512 Office Equipment

G513 Audio Visual Equipment

G514 Micro Portable Projector / Laptop

G520 Technology

G521 Personal Computer System

G522 Printer

**G523 Computer Software** 

G524 Telephone System

G525 Network Server

G526 Mobile Data Devices

G527 Automatic Vehicle Location

G528 Data Communication Device

G529 Other Technology

G530 New Construction and Land Purchase

G531\* New Construction of Transit

Facility

G532\* Purchase Of Modular Structure

G533 Legal Fees, Appraisal, Survey

G535\* Land Acquisition

G536 Sitework / Grading

G537 Utility Work / Hook-ups

G538 Fencing / Lighting

G539 Landscaping / Accessway / Signage

G540 Motor Vehicles for Replacement of

**Existing Vehicle** 

G541 30- to 40-ft Transit Bus W/lift (Replacement)

G542 30- to 40-ft Transit Bus W/lift (Replacement)

G543 25-ft Light Transit Vehicle

(Replacement)

G545 Van Conversion (Replacement)

G546 Standard Van (Replacement)

G547 25-ft Light Transit Vehicle W/lift (Replacement)

G548 Lift-equipped Conversion Van (Replacement)

G550 Other Equipment

G551\* Vehicle Spare Parts

G552\* Shop Equipment

**G553** Repeater Station

G554 Radio Base Station

G555 Radio Unit (Mobile or Hand-held)

**G556 Telephone Equipment** 

G557 Fare boxes

G558 Telephone System

G559 Other Equipment

(Specify)

G570 Other Motor Vehicles

G571 Mini-van (Replacement)

G573 Allowable Alternate Vehicle (Specify Rep/exp)

G575 20-ft Light Transit Vehicle (Specify

Replacement or Expansion)

G576 22-ft Light Transit Vehicle W/lift (Replacement)

G577 Other Transit Vehicle (Specify Rep/ exp)

G580 Facility Acquisition and Improvements

G581\* Construction / Project Management Services

G582\* Facility Acquisition

G583 Bus Stop Shelters / Benches

G584 Park and Ride Lots

G585 Bus Stop Signs

G586 Building Security / Surveillance Equipment

G587 Paving / Resurfacing

G588\* Engineering & Design Services

G589\* Facility Improvement

G590 Other Improvements and Capital Outlay

G591 Vehicle Lettering and Logos

G592 Other Advanced Technology Items - Advance Technology

G596 Vehicle Security / Surveillance Equipment

#### **UPTAS**

Eligible Sources of Local Match

Capital Replacement Schedule

FY26 Technology Specifications

\* G551; G552 - Require on-site maintenance shop

\* G531; G532; G535; G581; G582; G588 - Must be approved through STI and initiate a feasibility study and NEPA process to be included in the capital budget.

\* G589 - Charging infrastructure must be used for transit vehicles only.

Note - Systems can apply for EV's but are only eligible if they have initiated a feasibility study and EV infrastructure design OR already have charging infrastructure in place.

### **Combined Capital Eligible Expenses**

### 2.2.1 Combined Capital Eligible Expenses (Small Urban System)

This program allows eligible transit systems an opportunity to apply for funding capital projects on a single application while providing IMD the flexibility to fund the approved projects in the most efficient manner possible. Funding is prioritized for requests made for vehicles based on the replacement schedule provided by IMD. Other capital needs are funded on an as-available basis at the discretion of IMD.

Applications not using valid FTA task codes will not be approved. Please be sure that codes used match FTA codes currently in use. Check the FTA website for possible updates to FTA codes prior to application submission: <a href="https://www.transit.dot.gov/funding/grantee-resources/teamtrams/scope-activity-line-item-tree">https://www.transit.dot.gov/funding/grantee-resources/teamtrams/scope-activity-line-item-tree</a>

In addition, please make sure these codes match the ones used in the budget within your EBS application.

#### **Bus Rolling Stock**

#### **Buy Replacements - Capital Bus**

M100 - 111201 - Buy Bus 40ft Repl

M101 - 111202 - Buy Bus 35ft Repl

M102 - 111203 - Buy Bus 30ft Repl

M103 - 111204 - Buy Bus <30ft Repl

M104 - 111205 - Buy School Bus Repl

M105 - 111207 - Buy Bus C/S Repl

M106 - 111209 - Buy Bus Trley Repl

M107 - 111215 - Buy Vans Repl

M108 - 111216 - Buy Sdan/S-wgn Repl

M112 - 111303 - Buy Bus 30ft Exp

#### **Bus Stations/ Stops / Terminals**

M160 - 113207 - Acq Surv/Sec Sys

M175 - 113401 - Reh/Ren Bus Trml

### **Bus Support Equipments / Facilities**

#### Construction

M221 - 114301 - Const Admin Bldg

M222 - 114302 - Const Maint Fac

M223 - 114303 - Const Adm/mnt Fac

M224 - 114304 - Const Storage Fac

M225 - 114305 - Const Yards&shops

M226 - 114306 - Const Shop Equip

M227 - 114307 - Const Adp Hardware

M228 - 114308 - Const Adp Software

Eligible Sources of Local Match

Capital Replacement Schedule

FY26 Technology Specifications

### **ConCPT CN Eligible Expenses**

### 2.2.1 ConCPT CN Eligible Administration/Operating Expenses (1/2)

Applicants eligible for ConCPT CN funding may apply for eligible administration/operating expenses. State funding is not guaranteed until programmed and is only partially reimbursed depending on the availability. Use this information below to identify your desired ConCPT CN expenditures by G-Code.

#### **G100 Personal Services (All)**

G120 Salaries and Wages

G121 Salaries and Wages - Full-time

G122 Salaries and Wages - Overtime

G125 Salaries and Wages - Part-time (Receives Benefits)

G126 Salaries and Wages-temp. & Part-time (No Benefits)

G127 Salaries and Wages - Longevity

G180\* Fringe Benefit

G181 Social Security Contribution

**G182 Retirement Contribution** 

G183\* Hospitalization Insurance
Contribution

G184 Disability Insurance Contribution

G185 Unemployment Compensation Contribution

G186 Worker's Compensation Contribution

G189\* Other (Physicals, Bonus, Insurance, Etc.) Fringe Benefits

G190 Professional Services

G191 Accounting

G192 Legal

G195 Management Consultant

**G196 Drug Testing Contract** 

G197 Drug Tests

G198 Medical Review Officer

G199 Other - Professional Services

#### **G200 Supplies And Materials**

G210 Household and Cleaning Supplies

G211 Janitorial Supplies - (House-

keeping)

G212 Uniforms

G260 Office Supplies and Materials

G261 Office Supplies and Materials

G270 Donated/Contributed Supplies /

Equipment

G271 Donated / Contributed Supplies/ Equipment

G280 Heating and Utility Supplies

G281 Air Conditioner / Furnace Filters

G290 Other Supplies and Materials G291 Computer Supplies

#### **G300 Current Obligations And Services**

G310 Travel and Transportation

G311 Travel

G312 Travel Subsistence

G320 Communications

G321 Telephone Service

G322 Internet Service Provider Fee

G323 Combined Service Fee

G325 Postage

G329 Other Communications

G330 Utilities

G331 Electricity

G332 Fuel Oil

G333 Natural Gas

G334 Water

G335 Sewer

G336 Trash Collection

G337 Single / Combined Utility Bill

G339 Other Utilities

G340 Printing and Binding

G341 Printing & Reproduction

G349 Other Printing & Binding

G350 Repairs and Maintenance

G354\* Shop Equipment

G355 Office & Computer Equipment

G357 Communications Equipment

G358 Other Repairs and Maintenance

- Office Related

G359 Other Repairs and Maintenance

G360 Donated / Contributed Labor/

Services

G361 Donated / Contributed Labor/

Services

G370 Advertising / Promotion Media

G371 Marketing - Paid Advertisements

G372\* Promotional Items

G373 Other Advertising/Promotion Media (Specify)

Local Match

**Eligible Sources of** 

- \* G180 Benefits can only be reimbursable for the positions specifically listed in the grant
- \* G183 Hospitalization is only for the associated employee cost; family coverage is not eligible
- \* G189 Applicants must list specifically what the other fringe benefits are (for example, list the company name e.g. "Charles Schwab" and the type e.g." 401k"). Applicants can also list other insurance types such as "vision" or "dental" without the company name listed.
- \* G354 Must have on-site maintenance shop
- \* G372 Promotional items may make up a maximum of 25% of the requested amount of the overall application budget. (EBS will auto-calculate maximum)

List continues on next page

### **ConCPT CN Eligible Expenses**

### 2.2.1 ConCPT CN Eligible Administration/Operating Expenses (2/2)

G380 Computer Support Services
G381 Computer Programming Services

G382 Computer Support / Technical

Assistance Services

G390 Other Services

G391 Legal Advertising

G392 Laundry and Dry Cleaning

G393 Temporary Help Services

G394 Cleaning Services

G395 Training - Employee Education Expense

G396 Management Services

G398 Security Services

G399 Other Services

#### **G400 Fixed Charges And Other Services**

G410 Rental of Real Property

G412 Rent of Building

G413 Rent of Offices

G419 Other Rentals

G420 Lease of Computer Equipment

G421 Lease of Computer Hardware

G422 Lease of Computer Software

G430 Lease of Other Equipment

G431 Lease of Reproduction Equipment

G432 Lease of Postal Meter

G433 Lease of Communication

Equipment

G439 Lease Other Equipment

G440 Services And Maintenance Contracts

G441 Maintenance Contracts -

Communications Equipment

G442 Maintenance Contracts - Office

Equipment

G443 Maintenance Contracts - Reproduction Equipment

G444 Maintenance Contracts - Vehicles

G448 Other Service and Maintenance

Contracts - Office Related

G449 Other Service and Maintenance

Contracts

G450 Insurance and Bonding

G451 Insurance - Property and General

Liability

G452 Insurance - Vehicles

G453 Insurance - Fidelity

G454 Insurance - Professional Liabilities

G455 Insurance - Special Liabilities

G480\* Indirect Costs

**G481 Central Services** 

G490 Other Fixed Charges / Current

Expenses

G491 Dues and Subscriptions

G499 Other Fixed Charges / Current

Expenses

# Eligible Sources of Local Match

\* G480 - Indirect costs must be verified by our compliance officer. Contact IMD's compliance officer during the application process if there is a desire to use this G-Code.

# **ConCPT CO Eligible Expenses**

### 2.2.1 ConCPT CO Eligible Operating Expenses

Applicants eligible for ConCPT CO funding may apply for eligible operating expenses. State funding is not guaranteed until programmed and is only partially reimbursed depending on the availability. Use this information below to identify your desired ConCPT CO expenditures by G-Code.

#### **G300 Current Obligations and Services**

G310 Travel and Transportation
G313 Transportation of Clients / Others for Transit Systems

**UPTAS** 

Eligible Sources of Local Match

# **RO Eligible Operating Expenses**

### 2.2.1 RO Eligible Operating Expenses

Applicants eligible for RO funding may apply for eligible operating expenses. State funding is not guaranteed until programmed and is only partially reimbursed depending on the availability. Use this information below to identify your desired RO expenditures by G-Code.

#### **G300 Current Obligations and Services**

G310 Travel and Transportation G313 Transportation of Clients / Others for Transit Systems **UPTAS** 

Eligible Sources of Local Match

How to Calculate Net Operating Expense

### **PART 2 Eligible Expenditure**

# **Travelers' Aid Eligible Capital Expenses**

### 2.2.1 Travelers' Aid Eligible Expenses

Applicants eligible for Travelers' Aid funding may apply for eligible capital expenses. State funding is not guaranteed until programmed and is only partially reimbursed depending on the availability. Use this information below to identify your desired Travelers' Aid expenditures by G-Code.

**G600 Contracts, Grants, Subsidies and Allocations** 

G610 Private Operator Contracts G612 User Subsidy

**UPTAS** 

Eligible Sources of Local Match

### **Urban State Match Eligible Expenses**

### 2.2.1 Urban State Match Eligible Expenses

Applicants eligible for Urban State Match funding may apply for eligible capital expenses. State funding is not guaranteed until programmed and is only partially reimbursed depending on the availability. Use this information below to identify your desired Urban State Match expenditures by M-Code.

Applications not using valid FTA task codes will not be approved. Please be sure that codes used match FTA codes currently in use. Check the FTA website for possible updates to FTA codes prior to application submission: <a href="https://www.transit.dot.gov/funding/grantee-resources/teamtrams/scope-activity-line-item-tree">https://www.transit.dot.gov/funding/grantee-resources/teamtrams/scope-activity-line-item-tree</a>

In addition, please make sure these codes match the ones used in the budget within your EBS application.

#### **Bus Rolling Stock**

#### **Buy Replacements - Capital Bus**

M100 - 111201 - Buy Bus 40ft Replacements

M101 - 111202 - Buy Bus 35ft Replacements

M102 - 111203 - Buy Bus 30ft Replacements

M103 - 111204 - Buy Bus <30ft Replacements

M105 - 111207 - Buy Bus Commuter / Suburban Replacements

M106 - 111209 - Buy Bus Trolley Replacements

M107 - 111215 - Buy Vans Replacements

M108 - 111216 - Buy Sedan / Station Wagon Replacements

#### **Bus Stations / Stops / Terminals**

M165 - 113301 - Construction of Bus Terminal

M175 - 113401 - Rehab / Renovation of Bus Terminal

#### **Bus Support Equipments / Facilities**

#### Construction

M221 - 114301 - Construction of Admin Building

M222 - 114302 - Construction of Maintenance Facility

M223 - 114303 - Construction of Admin / Maintenance Facility

M224 - 114304 - Construction of Storage Facility

M225 - 114305 - Construction of Yards & Shops

#### Rehab / Renovation

M234 - 114401 - Rehab / Renovation of Admin Building

M235 - 114402 - Rehab / Renovation of Maintenance Facility

M236 - 114403 - Rehab / Renovation of Admin / Maintenance Facility

M237 - 114404 - Rehab / Renovation of Storage Facility

M238 - 114405 - Rehab / Renovation of Yards & Shops

Eligible Sources of Local Match

### **PART 2 Eligible Expenditure**

# Non-STI Rural Eligible Capital Expenses

### 2.2.1 Non-STI Rural Eligible Capital Expenses

Applicants eligible for Non-STI Rural funding may apply for eligible capital expenses. State funding is not guaranteed until programmed and is only partially reimbursed depending on the availability. Use this information below to identify your desired Non-STI Rural expenditures by G-Code.

#### **G500 Capital Outlay**

G520 Technology

G526\* Mobile Data Devices

G527\* Automatic Vehicle Location

G550 Other Equipment

G554 Radio Base Station

G555 Radio Unit (Mobile or Hand-held)

**G557 Fareboxes** 

G558 Telephone System

G560 Motor Vehicles for Expansion Of Services

G561 30 - To 40-ft Transit Bus W/lift (Expansion)

G562 30 - To 40-ft Transit Bus W/lift (Expansion)

G563 25-ft Light Transit Vehicle (Expansion)

G565 Van Conversion (Expansion)

G566 Standard Van (Expansion)

G567 25-ft Light Transit Vehicle W/lift (Expansion)

G568 Lift-equipped Van (Expansion)

G570 Other Motor Vehicles

G572 Mini-van (Expansion)

G578 20-ft Light Transit Vehicle W/lift (Specify Replacement or

Expansion)

G579 22-ft Light Transit Vehicle W/lift (Expansion)

G590 Other Improvements and Capital Outlay

G591 Vehicle Lettering and Logos

G595 Service Vehicle

G596 Vehicle Security / Surveillance Equipment

**UPTAS** 

Eligible Sources of Local Match

\* G526; G527 - require ITRE pre-approval

### **Mobility Manager Eligible Expenses**

### 2.2.1 Mobility Manager Eligible Capital Expenses

Applicants eligible for Mobility Manager funding may apply for eligible capital expenses. State funding is not guaranteed until programmed and is only partially reimbursed depending on the availability. Use this information below to identify your desired Mobility Manager expenditures by G-Code.

#### **G100 Personal Services**

G120 Salaries and Wages

G121 Salaries and Wages - Full-Time

G122 Salaries and Wages - Overtime

G125 Salaries and Wages - Part-Time (Receives Benefits)

G126 Salaries and Wages-Temp. & Part-Time (No Benefits)

G127 Salaries and Wages - Longevity

G129 Salaries, Travel and Other Administrative Costs

G180\* Fringe Benefit

G181 Social Security Contribution

**G182 Retirement Contribution** 

G183\* Hospitalization Insurance Contribution

G184 Disability Insurance Contribution

G185 Unemployment Compensation Contribution

G186 Worker's Compensation Contribution

G187 Payment for Released Time

G188 Flexible Benefit Administration Fee (Fringe Benefit

Allocated)

G189\* Other (Physicals, Bonus, Insurance, Etc.) Fringe Benefits

#### **G200 Supplies And Materials**

G261 Office Supplies and Materials

#### **G300 Current Obligations And Services**

G311 Travel

G312 Travel Subsistence

# Eligible Sources of Local Match

- \* G180 Benefits can only be reimbursable for the positions specifically listed in the grant
- \* G183 Hospitalization is only for the associated employee cost; family coverage is not eligible
- \* G189 Applicants must list specifically what the other fringe benefits are (for example, list the company name e.g. "Charles Schwab" and the type e.g. "401k"). Applicants can also list other insurance types such as "vision" or "dental" without the company name listed.

# **Capital Cost of Contracting Eligible Expenses**

### 2.2.1 Capital Cost of Contracting Eligible Expenses

The Capital Cost of Contracting grant is targeted to project-specific activities typically included in common transit service contracts with a private provider. Both FTA and IMD will allow a transit agency to fund a percentage of leased service or contracted maintenance capital costs. The percentages are shown in the table below are based on the type of contract exercised by the transit agency. The allowed percent of funding assistance is based on the traditional 80 percent federal share, typical for most capital purchases. The percentages apply whether the service is local, express, shuttle, paratransit or demand-responsive service.

The eligible activities and the corresponding allowed funding percentages are found in <u>Appendix F of the FTA Section 5311 circular 9040.1G</u>, Formula Grants for Rural Areas and are included in the table below.

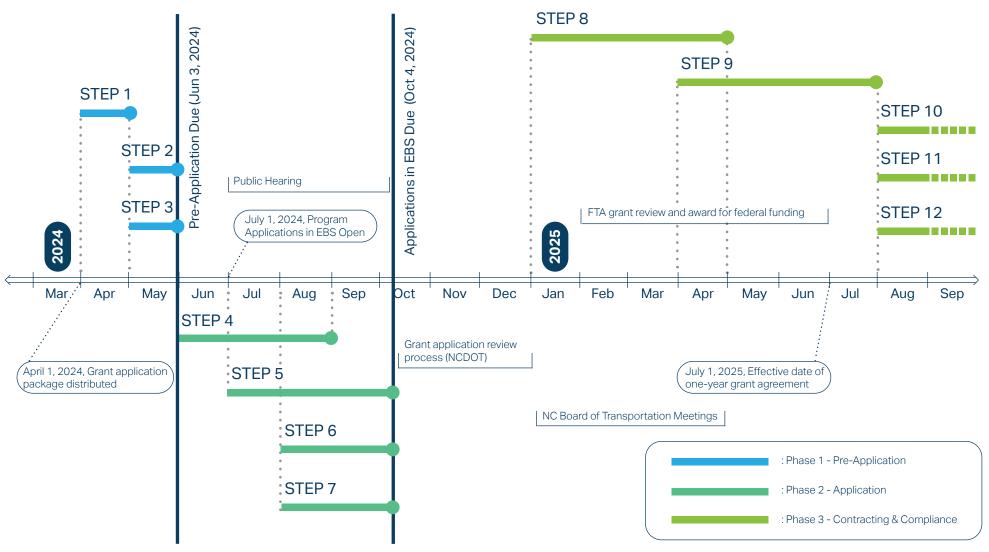
State funding is not guaranteed until programmed and is only partially reimbursed depending on the availability. Use this information below to identify your desired Capital Cost of Contracting eligible expenditures by G-Code.

Type of Contract	EBS G-Code	Federal Participation	State Participation	Local Funding Participation
Service Contract (Contractor provides maintenance and transit service; recipient provides vehicles)	G-600	32%	10%	58%
Service Contract (Contractor provides transit service only; recipient provides vehicles and maintenance)	N/A	0%	10%	90%
3. Vehicle Maintenance Contract (Contractor provides maintenance; recipient provides vehicles and transit service)	G-601	80%	10%	10%
Vehicle Lease Contract (Contractor provides vehicles; recipient provides maintenance and transit service)	G-602	80%	10%	10%
5. Maintenance/Lease Contract (Contractor provides vehicles and maintenance; recipient provides transit service)	G-603	80%	10%	10%
6. Turnkey Contract (Contractor provides vehicles, maintenance, and transit service)	G-604	40%	10%	50%
7. Vehicle/Service Contract (Contractor provides vehicles and transit service; recipient provides maintenance)	G-605	8%	10%	82%

IMD Capital Cost of Contracting Toolkit

Eligible Sources of Local Match

### 3.1 Overall Program Timeline



Note: Several programs may have a different schedule or a rolling grant award schedule. These programs include: TDM, ConCPT CN, ConCPT CO, and others. Contact your RGS for more information about the timelines for these programs.

# **Key Dates Timetable**

DATES	TASK/EVENT
April 1, 2024	Grant Application Package Distributed
April 1 – October 4, 2024	Regional Grant Specialists Available to Assist Grantees with Questions
June 3, 2024	Pre-Application Due to NCDOT
July 1, 2024	Program Applications in EBS Open
October 4, 2024	Program Applications in EBS Due to NCDOT
October – December 2024	Grant Application Review Process
January – April 2025	IMD makes funding recommendation to NCDOT Board of Transportation
February – June 2025	FTA grant review and award for federal funding
July 1, 2025	Effective date of one-year grant agreement

### 3.2 Generalized Unified Grant Application Process

Below you will find a graphic which displays an overview of the three-phase process defining the application process for the grants listed below in Part 3.2.

Pre-Application Phase

Application Phase

NCDOT Application Submittal

Application Phase

Contracting & Compliance Phase

During this phase, applicants will gather and prepare to submit the following types of information:

- Administrative Documents
- Policies
- Pre-Application Forms

During this phase, applicants will gather and prepare to submit the following types of information:

- EBS Application
- Supplemental Documents

During this phase, applicants will gather and prepare to submit the following types of information:

- Signed Agreement
- Compliance Documentation
- Procurement Coordination
- EBS Claims Reporting

### 3.3 Fund-Specific Grant Application Processes

Click on the buttons below to access step-by-step instructions for how to apply for and receive each of the funds below. As a reminder, refer to Part 1 of this guidance document to identify your eligibility for any of these funds and Part 2 for the eligible expenditures for the use of these funds.

**Note**: Refer to Connect NCDOT Website for 5303, ROAP, SMAP, and TDM guidance. The guidance will be posted separately after the FTA 5303 allocation amount is received or the State budget is approved and certified.

# **Capital Purchase of Service Program**



Pre-Application Phase

Application Phase Contracting & Compliance Phase

Apr

# STEP 1

Pre-Application Registration Form

### Steps to Success



If you have submitted this Pre-Application Registration Form for any other FY26 application you can skip directly to Step 4.

- 1-1. Access the FY26 Unified Grant Application Pre-Application Registration Form by clicking <a href="here">here</a>.
- 1-2. Complete all the required fields in the form and hit submit in order to be registered as a pre-applicant for FY26. If you have any trouble accessing this form, contact your RGS (see note to the right if you need assistance identifying contact information for your RGS).
- 1-3. Await an email from NCDOT with the subject line "FY26 Unified Grant Application Pre-Application Registration". This email will contain three key pieces of information:
  - (1) Confirmation of your registration as a pre-applicant.
  - (2) Contact information for your assigned RGS who will also be cc'd on the email.
  - (3) A hyperlink to a customized FY26 Application Submission Workspace assigned specifically to your organization. Note that this hyperlink is specifically customized to your organization and will allow you to upload information and documents specifically to your organization's digital file. Your FY26 Application Submission Workspace will include instructions for all of your required submittals.

### **Notes or Quick Tips**

- If you cannot complete the Pre-Application by the due date, June 3, 2024, you can request a deadline exemption by providing the details (e.g. documents need approval from the board of commissioners) in the Part 3 of the Pre-Application Registration Form. Your RGS will inform you whether you are approved for the exemption or not.
- If you are not the only contact who will be uploading documents for the Pre-Application, you can and should note this in the Pre-Application Registration form.
- New Applicants who want to apply for a funding program must receive a favorable pre-award audit.

- ► <u>FY26 Unified Grant Application Pre-Application</u> Registration Form
- ► Regional Grant Specialist Contact Information

# **Capital Purchase of Service Program**



Pre-Application Phase

Application Phase Contracting & Compliance Phase

### May

STEP 2

# **Gathering Pre-Application Materials**

### Steps to Success

- 2-1. On <u>UGA webpage</u> you will find the link to the Mater Document zipped folder. This zipped folder contains templates for the required FY26 Unified Grant Application Pre-Application Documents.
- 2-2. Create a file folder on your server named "YOURSYSTEMNAME FY26 Unified Grant Application Pre-Application Documents".
- 2-3. Click on each of the hyperlinks to the right in order to preview the submittal instructions for each document/set of documents for your FY26 Unified Grant Application Pre-Application Documents submittal (this links to the folder described in 2-1). Prepare documents for each as instructed.
- 2-4. Save each document prepared as described in Step 2-3 in the folder created in Step 2-2:
  - Transportation Advisory Board Composition
  - Conflict of Interest Policy
  - UEI Annual Registration
- 2-5. Ensure you submitted the following information through the FY26 Pre-Application Materials Smartsheet form using this <u>link</u>. You will receive emails with prepopulated PDF forms from your RGS for signature.
  - DBE Certification Form
  - Equal Employment Opportunity (EEO) Form
  - Title VI Certification
  - Delegation of Authority
  - Anticipated DBE/MBE/WBE/HUB Vendor Award
- 2-6. If you are a non-profit, click <u>here</u> to identify the list of documents that are additionally required for you to save in this folder.

### **Notes or Quick Tips**

 Unless otherwise noted, Pre-Application
 Documents are not archived from prior annual submittals and must be submitted annually.

- ► Requirement for TAB or Governing Board
- ► <u>Transportation Advisory Board Composition List Instructions</u>
- ► Conflict of Interest Policy Instructions
- ► UEI Annual Registration Instructions
- ► <u>DBE Certification Form Instructions</u>
- ► Equal Employment Opportunity (EEO) Form
- ► Title VI Certification Instructions
- ► <u>Delegation of Authority Form Instructions</u>
- ► Anticipated DBE/MBE/WBE/HUB Vendor Award Instructions
- ► Non-Profit Additional Required Submittals

# **Capital Purchase of Service Program**



STEP 3 Pre-Application
Submittal

Pre-Application Phase

Application Phase Contracting & Compliance Phase

### Steps to Success

May

- 3-1. Upload all documents as instructed on your customized FY26 Application Submission Workspace. IMD will be notified each time you upload a new or revised document and will provide comments if any changes are required through your customized FY26 Application Submission Workspace. (see Resources and Links to the right if you need assistance uploading documents to a Smartsheet grid).
- 3-2. You have now completed the submittal of your FY26 Unified Grant Application Pre-Application—await further instructions from your RGS with a Pre-Application Approval Letter.

### **Notes or Quick Tips**

■ If you need to make any changes on your
FY26 Unified Grant Application Pre-Application
document submittals you can make revisions
directly in your FY26 Application Submission
Workspace by clicking the direct link to your FY26
Application Submission Workspace from the email
received in Step 1-3.

- ► Regional Grant Specialist Contact Information
- ► Smartsheet Quick Reference Guide

# **Capital Purchase of Service Program**



Pre-Application

Application Phase

Contracting & Compliance Phase



STEP 4

# Coordination for Application Development

### Steps to Success

- 4-1. Create a file folder on your server named "YourSystemName.FY26.Capital Purchase of Service Application"
- 4-2. Check to confirm that you have the required EBS Access. Access the EBS portal by using the URL <a href="https://www.ebs.nc.gov/irj/portal">https://www.ebs.nc.gov/irj/portal</a>. Enter your EBS User ID and Password, then click 'Log On' (see note to the right if you have trouble logging in).
- 4-3. Identify your organization's FY26 trip reimbursement request for this Capital Purchase of Service application (note that funding is not guaranteed until programmed and is only partially reimbursed). Use this information to identify your desired Capital Purchase of Service expenditures by G-Code and applicable local, state, and federal match allocations (see Part 1.2.2.1 for additional assistance).
- 4-4. Draft the Public Transportation Program Resolution and applicable attachments towards obtaining your local Governing Body's approval for signed and notarized submittal by the application deadline (Click on the hyperlink to the right in order to preview the submittal instructions for this document).
- 4-5. Draft and publish your public hearing notice in advance of the public hearing held during your local Governing Body's upcoming meeting (Click on the hyperlink to the right in order to preview the submittal instructions for this document).
- 4-6. As a recommended but optional activity, prepare to bring the Public Transportation Program Resolution and applicable attachments for consideration to your upcoming TAB meeting for feedback in advance of your local Governing Body's meeting and public hearing.

### **Notes or Quick Tips**

- If you forget your User ID, Password, or PIN number, call the NCDOT Help Desk at (919) 707-7000 or 800-368-2778. Please let the Help Desk technician know that you are an external user for the Grants System. You will be asked to provide the security code that you entered on the security form.
- If you need help identifying which G-Codes to use, return to 2.2 Eligible Expenses.

- ► <u>Public Hearing Notice</u>
- ► Program Resolution

# **Capital Purchase of Service Program**





STEP 5

### **TAB Meeting & Governing Board Authorization**

**Application Phase** 

### Steps to Success

- 5-1. Conduct your TAB Meeting (optional but recommended, see Step 4-6) and obtain TAB approvals towards forwarding the draft Public Transportation Program Resolution and applicable attachments to your local Governing Board.
- 5-2. Host a public hearing (as advertised through Step 4) and obtain approval of your draft Public Transportation Program Resolution and applicable attachments from your local Governing Board. The Program Resolution, Public Hearing Record, and Public Hearing Notice must all have notarized signatures (see note to the right for detailed instructions on preparing for and appropriately documenting your public hearing and obtaining your local Governing Body's necessary approvals).
- 5-3. Prepare the local Governing Board approval documentation as outlined below (click on the hyperlinks to the right in order to preview the submittal instructions for these documents) and place in the file folder you created in 4-1:
  - Public Hearing Notice
  - Public Hearing Affidavit
  - Program Resolution
  - · Public Hearing Record
  - Public Hearing Outreach
  - Local Share Certification for Funding
  - Public Hearing Meeting Minutes
- 5-4. Continue on to Step 6; however, continue to prepare to submit a notarized copy of the Public Hearing Minutes to document comments made at the public hearing. You will be required to submit a notarized copy of your Public Hearing Minutes as soon as they are available and before your application can be approved.

### **Notes or Quick Tips**

- Click <u>here</u> to see the requirement for TAB or **Governing Board**
- Click here for counties list that must publish a public hearing notice in English and other languages.

- ► Public Hearing Notice
- Public Hearing Affidavit
- **Program Resolution**
- Public Hearing Record
- **Public Hearing Outreach**
- Local Share Certification for Funding
- ► Public Hearing Meeting Minutes

# **Capital Purchase of Service Program**





STEP 6

# Organizing Submittal Materials

Pre-Application Phase Application Phase

Contracting & Compliance Phase

### Steps to Success


- 6-1. Review your Pre-Application Approval Letter received in Step 3. Gather additional materials noted in the letter as required for your FY26 Capital Purchase of Service Application and place in the file folder you created in 4-1.
- 6-2. Gather the additional materials noted below (click on the hyperlinks to the right in order to preview the submittal instructions for these documents), name the files as outlined below and place each in the file folder you created in 4-1:
  - 5310 Application Capital Purchase of Service
  - MPO/RPO Letter(s) of Support
  - Copy of the Locally Coordinated Human Service Plan
- 6-3. Complete/gather the following documents as needed (see note to the right for further details on the requirements for these documents).
  - Estimate(s) or Proposal(s)
- 6-4. Upload all documents as instructed to your customized FY26 Application Submission Workspace.

### **Notes or Quick Tips**

- If your Public Hearing Meeting Minutes are draft and have not been approved by your local Governing Board, you may submit a draft copy of minutes with your application. If this is the case, you must submit an approved official copy of your minutes through EBS when they become available.
- Optional materials such as map(s) of service area, charts/graphs, route schedules, pictures, etc.
   can help illustrate your funding needs. Consider attaching any of these optional submittal materials to strengthen your application.

- ► <u>Smartsheet Quick Reference Guide</u>
- ➤ <u>5310 Application Capital Purchase of Service</u>
- ► MPO/RPO Letter(s) of Support
- ► Copy of the Locally Coordinated Human Service
  Plan
- ► Estimate(s) or Proposal(s)

# **Capital Purchase of Service Program**





STEP 7

EBS Application Submittal Pre-Applicatior Phase Application Phase

Contracting & Compliance Phase

### Steps to Success

- 7-1. Access the EBS portal by using the URL <a href="https://www.ebs.nc.gov/irj/portal">https://www.ebs.nc.gov/irj/portal</a>. Enter your EBS User ID and Password, then click 'Log On' (see note to the right if you have trouble logging in). Access your FY26 Capital Purchase of Service Application by clicking 'New Application' to access the search application pop-up. Click 'Search'. Select the 'P2026\_Capital Purchase of Service'
- 7-2. Ensure all contact information is correctly entered into EBS so that, through subsequent steps, your agreement can be quickly and correctly routed for signatures (see note to the right).
- 7-3. In the online budget in your EBS application, submit budgeted numbers as approved by your board in Step 5. Complete the online budget in your EBS application (see note to the right for detailed EBS instructions). Click 'Check' to ensure you have completed all required fields. Click 'Save' to save your work.
- 7-4. Once you are satisfied with all of the entries in your EBS application and you require no further revisions, click 'Submit' in order to finalize your FY26 Capital Purchase of Service EBS application. Await further instructions from NCDOT or contact your RGS to continue on to Step 8.




You no longer need to attach documents from Step 6 to the EBS portal. Your RGS will review the documents through Application Submission Workspace.

### **Notes or Quick Tips**

- If you forget your EBS User ID, Password, or PIN number, call the NCDOT Help Desk at (919) 707-7000 or 1-800-368-2778. Please let the Help Desk technician know that you are an external user for EBS. You will be asked to provide the security code that you entered on the security form.
- To ensure that the application approval and agreement is routed correctly for your organization's signatures, enter the contact information for (1) the main application contact (likely yourself); (2) the authorized official for signatures; and (3) the local clerk to your Governing Board who can attest the authorized signature. Contact Faye McCullen if there are any changes so that NCDOT's Authorized Official Database can be updated.
- Your Approved 'Proposed Project Funding' total should match the anticipated allocation amount identified in Step 4, whereas your federal, NCDOT, and local amounts should match the percentage of the expenditure type you have chosen as identified in Part 1.2.2.1
- Click <u>here</u> for the FY26 Capital Purchase of Service EBS PDF budget application form

# **Capital Purchase of Service Program**





STEP 8

# Federal and State Certifications & Assurances

Pre-Application
Phase

Application Phase

Contracting & Compliance Phase

### Steps to Success

- 8-1. Await an email from IMD with the following attached documents (typically these will arrive after the first of the year):
  - Federal Certifications and Assurances
  - Applicant and Attorney Affirmations
  - Certifications and Restrictions on Lobbying
  - Special Section 5333(b) Warranty
  - Certification of Equivalent Service (if applicable)
- 8-2. Present all documentation to the local governing board for approval within 90 days.
- 8-3. Upload the documents to FY26 Application Submission Workspace.

### **Notes or Quick Tips**

If your organization has a vehicle fleet you will need to submit "Certification of Equivalent Service" if either (a) you are purchasing a non-lift equipped vehicle, or (b) your fleet includes at least one (1) non-lift equipped vehicle.

### Resources and Links

► Certifications and Assurances

# **Capital Purchase of Service Program**



Apr May Jun Jul

STEP 9

# **Electronic Agreement Signature**

Pre-Applicatior Phase Application Phase Contracting & Compliance Phase

### Steps to Success

- 9-1. Verify that the Delegation of Authority (DoA) form submitted in Step 2 is updated with the correct contact. If not, revise. (see Resources and Links to the right for access to the DoA Smartsheet form).
- 9-2. Access your draft agreement by awaiting an email notification from DocuSign; the agreement will come to you for electronic signature only after NCDOT's BOT has approved a program of projects and NCDOT leadership has reviewed a draft agreement. (See note to the right if your organization's legal counsel rejects use of NCDOT's DocuSign). NOTE OF CAUTION: If you apply for multiple funding sources from NCDOT, you will receive multiple different contracts that each need to be signed in order to receive a notice to proceed (NTP) to expend funds. For FY26 Capital Purchase of Service funds, check that you have received and duly process the FY26 Capital Purchase of Service agreement for your organization.
- 9-3. A signatory authority from your organization must electronically sign the agreement using DocuSign as instructed in the email from DocuSign referenced in 9-2. This signature must also be attested by your local Governing Board's clerk. After the signature has been electronically submitted, it will automatically be routed for further NCDOT signatures.
- 9-4. The application will now be reviewed by NCDOT again prior to final approval of the agreement. After approval, an email notification from DocuSign will be sent to you. This email will contain a finalized Agreement ID along with the agreement.


### **Notes or Quick Tips**

Does your organization have issues with NCDOT's DocuSign process? If so, contact the NCDOT Accounting Specialist assigned to your organization (their name and contact information can be found in the email you received from DocuSign).

### Resources and Links

► Delegation of Authority Form Instructions

# **Capital Purchase of Service Program**





# STEP 10

# **Prepare Workplan to Ensure Grant Agreement Compliance**

Pre-Application Phase

Application Phase Contracting & Compliance Phase

### Steps to Success


- 10-1. After receipt of your approved executed agreement through DocuSign (9-4), complete the activities below to prepare for program auditing before expenditure of any grant funds. Completion of the activities outlined in Step 10 will include a review and potentially a revision to your internal organizational workplan. If your organization does not maintain a vehicle fleet, skip steps 10-2, 10-3, 10-5 & 10-6 below.
- 10-2. Implement automated scheduling software or ensure your existing automated scheduling software is in compliance with state requirements.
- 10-3. Update EAM (formerly known as AssetWorks) and implement a workplan to ensure 80% or greater continued compliance.
- 10-4. Implement a workplan to ensure invoices are submitted on a monthly or quarterly basis.
- 10-5. Prepare for grant oversight by IMD. Refer to the Business Guide for additional information. (see Resources and Links to the right)
- 10-6. Review procurement guidance to ensure all procurement processes follow state and federal standards (see note to the right).
- 10-7. Review your Safety and Security Plan. Identify your Safety Officer and Accountable Executive and ensure they are prepared to lead Safety and Security activities as outlined in your Safety and Security Plan.
- 10-8. Ensure compliance with Federal Drug & Alcohol Testing Requirements. If you only receive Section 5310 assistance, refer to Resources and Links for Federal Motor Carrier Safety Administration rule.
- 10-9. If the proposed service is within and urbanized area, confirm with your MPO that this project is included in the MTIP.

### **Notes or Quick Tips**

- Do NOT expend funds without a signed agreement (see Step 9-4) and explicit approval from NCDOT.
- Procurement and third party contracting activities are primarily the responsibility of the sub-recipient and must be completed according to federal and state guidelines. All procurements >\$10,000 must be reviewed and approved by NCDOT's procurement section in order to be eligible for reimbursement.

- NCDOT Business Guide
- ► <u>Procurement Guidance</u>
- ► Federal Motor Carrier Safety Administration rule

**Capital Purchase of Service Program** 





**STEP 11** 

**Expend Grant Funds** 

Pre-Application Phase

Application Phase Contracting & Compliance Phase


### Steps to Success

- 11-1. After receipt of your approved executed agreement through DocuSign (9-4), and preparation of your internal organizational workplan through Step 10, expend grant funds according to approved budget and agreement.
- 11-2. Follow your updated internal organizational workplan to ensure grant agreement compliance and to prepare for NCDOT program auditing.

### **Notes or Quick Tips**

■ Do NOT expend funds without a signed agreement (see Step 9-4) and explicit approval from NCDOT.

# **Capital Purchase of Service Program**





# **STEP 12**

### **Submit Claims**

#### Pre-Applicatior Phase

#### Application Phase

Contracting & Compliance Phase

### Steps to Success

- 12-1. Access the EBS portal by using the URL <a href="https://www.ebs.nc.gov/irj/portal">https://www.ebs.nc.gov/irj/portal</a>. Enter your EBS User ID and Password, then click 'Log On' (see note to the right if you have trouble logging in).
- 12-2. Click 'PTD Claim' to access 'Request for Reimbursement' page. Click 'Create' button to submit a new claim.
- 12-3. Complete the blank items in the Claim Form to include: the invoice number, date prepared, invoice period, final invoice (yes or no), DBE/ MBE/WBE information, Expenses, and Revenue and Other Sources for Local Share Amount, Click 'Save'.
- 12-4. Prepare all required claim attachments correctly (See note to the right for detailed instructions on submittal of claim attachments). Attach all claim documents on "Attachment and Submit" tab by clicking '+' on 'Attachments' panel.
- 12-5. Click the check box beside "The information supplied in this claim is true to the best of my knowledge, and conforms with the terms and conditions of this agreement."
- 12-6. Click 'Check' to validate all entries. Click 'Submit'.
- 12-7. The required Project Progress Report will be submitted as part of the claim process in EBS. This report is now an automated action within each claim, noting information, included but limited to, the status of project milestones and anticipated dates for completion.

### **Notes or Quick Tips**

- If you forget your EBS User ID, Password, or PIN number, call the NCDOT Help Desk at (919) 707-7000 or 1-800-368-2778. Please let the Help Desk technician know that you are an external user for EBS. You will be asked to provide the security code that you entered on the security form.
- Click <u>here</u> for detailed instructions on the preparation of documentation (attachments) for your claims.
- Do NOT expend funds without a signed agreement (see Step 9-4) and explicit approval from NCDOT.

### Resources and Links

► <u>Fiori Training Material - How to submit a claim in</u> the Grant Management System



Pre-Application Phase

Application Phase Contracting & Compliance Phase

Apr

# STEP 1

Pre-Application Registration Form

### Steps to Success



If you have submitted this Pre-Application Registration Form for any other FY26 application you can skip directly to Step 4.

- 1-1. Access the FY26 Unified Grant Application Pre-Application Registration Form by clicking <a href="here">here</a>.
- 1-2. Complete all the required fields in the form and hit submit in order to be registered as a pre-applicant for FY26. If you have any trouble accessing this form, contact your RGS (see note to the right if you need assistance identifying contact information for your RGS).
- 1-3. Await an email from NCDOT with the subject line "FY26 Unified Grant Application Pre-Application Registration". This email will contain three key pieces of information:
  - (1) Confirmation of your registration as a pre-applicant.
  - (2) Contact information for your assigned RGS who will also be cc'd on the email.
  - (3) A hyperlink to a customized FY26 Application Submission Workspace assigned specifically to your organization. Note that this hyperlink is specifically customized to your organization and will allow you to upload information and documents specifically to your organization's digital file. Your FY26 Application Submission Workspace will include instructions for all of your required submittals.

### **Notes or Quick Tips**

- If you cannot complete the Pre-Application by the due date, June 3, 2024, you can request a deadline exemption by providing the details (e.g. documents need approval from the board of commissioners) in the Part 3 of the Pre-Application Registration Form. Your RGS will inform you whether you are approved for the exemption or not.
- If you are not the only contact who will be uploading documents for the Pre-Application, you can and should note this in the Pre-Application Registration form.
- New Applicants who want to apply for a funding program must receive a favorable pre-award audit.

- ► <u>FY26 Unified Grant Application Pre-Application</u> <u>Registration Form</u>
- ► Regional Grant Specialist Contact Information

# **5310 Operating Program**



STEP 2

# **Gathering Pre-Application Materials**

Pre-Application Phase

Applicatior Phase Contracting & Compliance Phase


### Steps to Success

- 2-1. On <u>UGA webpage</u> you will find the link to the Mater Document zipped folder. This zipped folder contains templates for the required FY26 Unified Grant Application Pre-Application Documents.
- 2-2. Create a file folder on your server named "YOURSYSTEMNAME FY26 Unified Grant Application Pre-Application Documents".
- 2-3. Click on each of the hyperlinks to the right in order to preview the submittal instructions for each document/set of documents for your FY26 Unified Grant Application Pre-Application Documents submittal. Prepare documents for each as instructed.
- 2-4. Save each document prepared as described in Step 2-3 in the folder created in Step 2-2.
  - Transportation Advisory Board Composition
  - Conflict of Interest Policy
  - UEI Annual Registration
- 2-5. Ensure you submitted the following information through the FY26 Pre-Application Materials Smartsheet using this <u>link</u>. You will receive emails with prepopulated PDF forms from your RGS for signature.
  - DBE Certification Form
  - Equal Employment Opportunity (EEO) Form
  - Title VI Certification
  - Delegation of Authority
  - Anticipated DBE/MBE/WBE/HUB Vendor Award
- 2-6. If you are a non-profit, click <u>here</u> to identify the list of documents that are additionally required for you to save in this folder.

### **Notes or Quick Tips**

 Unless otherwise noted, Pre-Application
 Documents are not archived from prior annual submittals and must be submitted annually.

- ► Requirement for TAB or Governing Board
- ► <u>Transportation Advisory Board Composition List Instructions</u>
- ► Conflict of Interest Policy Instructions
- ► UEI Annual Registration Instructions
- ► DBE Certification Form Instructions
- ► Equal Employment Opportunity (EEO) Form
- ► Title VI Certification Instructions
- ► <u>Delegation of Authority Form Instructions</u>
- ► Anticipated DBE/MBE/WBE/HUB Vendor Award Instructions
- ► Non-Profit Additional Required Submittals



Pre-Application Phase

Application Phase Contracting & Compliance Phase

# May

STEP 3

Pre-Application Submittal

### Steps to Success

- 3-1. Upload all documents as instructed on your customized FY26 Application Submission Workspace. IMD will be notified each time you upload a new or revised document and will provide comments if any changes are required through your customized FY26 Application Submission Workspace (see Resources and Links to the right if you need assistance uploading documents to a Smartsheet grid).
- 3-2. You have now completed the submittal of your FY26 Unified Grant Application Pre-Application—await further instructions from your RGS with a Pre-Application Approval Letter.

### **Notes or Quick Tips**

■ If you need to make any changes on your
FY26 Unified Grant Application Pre-Application
document submittals you can make revisions
directly in your FY26 Application Submission
Workspace by clicking the direct link to your FY26
Application Submission Workspace from the email
received in Step 1-3.

- ► Regional Grant Specialist Contact Information
- ► Smartsheet Quick Reference Guide





STEP 4

# Coordination for Application Development

Pre-Applicatior Phase Application Phase

Contracting & Compliance Phase

### Steps to Success

- 4-1. Create a file folder on your server named "YourSystemName.FY26.5310 Operating Application"
- 4-2. Check to confirm that you have the required EBS Access. Access the EBS portal by using the URL <a href="https://www.ebs.nc.gov/irj/portal">https://www.ebs.nc.gov/irj/portal</a>. Enter your EBS User ID and Password, then click 'Log On' (see note to the right if you have trouble logging in).
- 4-3. Identify your organization's FY26 trip reimbursement request for this 5310 Operating application (note that there will be a maximum of 50% cost sharing potentially available which is not guaranteed until programmed). Use this information to identify your desired 5310 Operating expenditures by G-Code and applicable local, state, and federal match allocations (see Part 1.2.2.1 for additional assistance).
- 4-4. Draft the Public Transportation Program Resolution and applicable attachments towards obtaining your local Governing Body's approval for signed and notarized submittal by the application deadline (Click on the hyperlink to the right in order to preview the submittal instructions for this document).
- 4-5. Draft and publish your public hearing notice in advance of the public hearing held during your local Governing Body's upcoming meeting (Click on the hyperlink to the right in order to preview the submittal instructions for this document).
- 4-6. As a recommended but optional activity, prepare to bring the Public Transportation Program Resolution and applicable attachments for consideration to your upcoming TAB meeting for feedback in advance of your local Governing Body's meeting and public hearing.

### **Notes or Quick Tips**

- If you forget your User ID, Password, or PIN number, call the NCDOT Help Desk at (919) 707-7000 or 800-368-2778. Please let the Help Desk technician know that you are an external user for the Grants System. You will be asked to provide the security code that you entered on the security form.
- If you need help identifying which G-Codes to use, return to 2.2 Eligible Expenses.

- ► <u>Public Hearing Notice</u>
- Program Resolution





STEP 5

# TAB Meeting & Governing Board Authorization

Pre-Application Phase

Application Phase

Contracting & Compliance Phase

### Steps to Success


- 5-1. Conduct your TAB Meeting (optional but recommended, see Step 4-6) and obtain TAB approvals towards forwarding the draft Public Transportation Program Resolution and applicable attachments to your local Governing Board.
- 5-2. Host a public hearing (as advertised through Step 4) and obtain approval of your draft Public Transportation Program Resolution and applicable attachments from your local Governing Board. The Program Resolution, Public Hearing Record, and Public Hearing Notice must all have notarized signatures (see note to the right for detailed instructions on preparing for and appropriately documenting your public hearing and obtaining your local Governing Body's necessary approvals).
- 5-3. Prepare the local Governing Board approval documentation as outlined below (click on the hyperlinks to the right in order to preview the submittal instructions for these documents) and place in the file folder you created in 4-1:
  - Public Hearing Notice
  - Public Hearing Affidavit
  - Program Resolution
  - Public Hearing Record
  - Public Hearing Outreach
  - Local Share Certification for Funding
  - Public Hearing Meeting Minutes
- 5-4. Continue on to Step 6; however, continue to prepare to submit a notarized copy of the Public Hearing Minutes to document comments made at the public hearing. You will be required to submit a notarized copy of your Public Hearing Minutes as soon as they are available and before your application can be approved.

### **Notes or Quick Tips**

- Click <u>here</u> to see the requirement for TAB or Governing Board
- Click <u>here</u> for counties list that must publish a public hearing notice in English and other languages.

- ► <u>Public Hearing Notice</u>
- ► Public Hearing Affidavit
- ► Program Resolution
- ► Public Hearing Record
- Public Hearing Outreach
- Local Share Certification for Funding
- ► Public Hearing Meeting Minutes

# **5310 Operating Program**





STEP 6

# Organizing Submittal Materials

Pre-Application Phase Application Phase

Contracting & Compliance Phase

### Steps to Success

- 6-1. Review your Pre-Application Approval Letter received in Step 3. Gather additional materials noted in the letter as required for your FY26 5310 Operating Application and place in the file folder you created in 4-1.
- 6-2. Gather the additional materials noted below (click on the hyperlinks to the right in order to preview the submittal instructions for these documents), name the files as outlined below and place each in the file folder you created in 4-1:
  - 5310 Application Operating
  - MPO/RPO Letter(s) of Support
  - Copy of the Locally Coordinated Human Service Plan
- 6-3. Zip your folder named "YourSystemName.FY26.5310 Operating Application" in preparation for attachment to your 5310 Operating application submittal.
- 6-4. Upload all documents as instructed to your customized FY26 Application Submission Workspace.

### **Notes or Quick Tips**

- If your Public Hearing Meeting Minutes are draft and have not been approved by your local Governing Board, you may submit a draft copy of minutes with your application. If this is the case, you must submit an approved official copy of your minutes through EBS when they become available.
- Optional materials such as job description, letter of support, marketing plan, charts/graphs, route schedules, pictures, etc. can help illustrate your funding needs. Consider attaching any of these optional submittal materials to strengthen your application.

- ► Smartsheet Quick Reference Guide
- ► 5310 Application Operating
- ► MPO/RPO Letter(s) of Support
- ► Copy of the Locally Coordinated Human Service
  Plan





STEP 7

**EBS Application Submittal** 

Pre-Application
Phase

Application Phase

Contracting & Compliance Phase

### Steps to Success

- 7-1. Access the EBS portal by using the URL <a href="https://www.ebs.nc.gov/irj/portal">https://www.ebs.nc.gov/irj/portal</a>. Enter your EBS User ID and Password, then click 'Log On' (see note to the right if you have trouble logging in). Access your FY26 5310 Operating Application by clicking 'New Application' to access the search application pop-up. Click 'Search'. Select the 'P2026\_5310 Operating'
- 7-2. Ensure all contact information is correctly entered into EBS so that, through subsequent steps, your agreement can be quickly and correctly routed for signatures (see note to the right).
- 7-3. In the online budget in your EBS application, submit budgeted numbers as approved by your board in Step 5. Complete the online budget in your EBS application (see note to the right for detailed EBS instructions). Click 'Check' to ensure you have completed all required fields. Click 'Save' to save your work.
- 7-4. Once you are satisfied with all of the entries in your EBS application and you require no further revisions, click 'Submit' in order to finalize your FY26 5310 Operating EBS application. Await further instructions from NCDOT or contact your RGS to continue on to Step 8.



You no longer need to attach documents from Step 6 to the EBS portal. Your RGS will review the documents through Application Submission Workspace.

### Notes or Quick Tips

- If you forget your EBS User ID, Password, or PIN number, call the NCDOT Help Desk at (919) 707-7000 or 1-800-368-2778. Please let the Help Desk technician know that you are an external user for EBS. You will be asked to provide the security code that you entered on the security form.
- To ensure that the application approval and agreement is routed correctly for your organization's signatures, enter the contact information for (1) the main application contact (likely yourself); (2) the authorized official for signatures; and (3) the local clerk to your Governing Board who can attest the authorized signature. Contact Faye McCullen if there are any changes so that NCDOT's Authorized Official Database can be updated.
- Your Approved 'Proposed Project Funding' total should match the anticipated allocation amount identified in Step 4, whereas your federal, NCDOT, and local amounts should match the percentage of the expenditure type you have chosen as identified in Part 1.2.2.1
- Click <u>here</u> for the FY26 5310 Operating EBS PDF budget application form





STEP 8

# Federal and State Certifications & Assurances

Pre-Application Phase Application Phase

Contracting & Compliance Phase

### Steps to Success

- 8-1. Await an email from IMD with the following attached documents (typically these will arrive after the first of the year):
  - Federal Certifications and Assurances
  - Applicant and Attorney Affirmations
  - Certifications and Restrictions on Lobbying
  - Special Section 5333(b) Warranty
  - Certification of Equivalent Service (if applicable)
- 8-2. Present all documentation to the local governing board for approval within 90 days.
- 8-3. Upload the documents to FY26 Application Submission Workspace.

### **Notes or Quick Tips**

If your organization has a vehicle fleet you will need to submit "Certification of Equivalent Service" if either (a) you are purchasing a non-lift equipped vehicle, or (b) your fleet includes at least one (1) non-lift equipped vehicle.

### Resources and Links

► Certifications and Assurances





STEP 9

# **Electronic Agreement Signature**

Pre-Application
Phase

Application Phase Contracting & Compliance Phase

### Steps to Success

- 9-1. Verify that the Delegation of Authority (DoA) form submitted in Step 2 is updated with the correct contact. If not, revise. (see Resources and Links to the right for access to the DoA Smartsheet form).
- 9-2. Access your draft agreement by awaiting an email notification from DocuSign; the agreement will come to you for electronic signature only after NCDOT's BOT has approved a program of projects and NCDOT leadership has reviewed a draft agreement. (See note to the right if your organization's legal counsel rejects use of NCDOT's DocuSign). NOTE OF CAUTION: If you apply for multiple funding sources from NCDOT, you will receive multiple different contracts that each need to be signed in order to receive a notice to proceed (NTP) to expend funds. For FY26 5310 Operating funds, check that you have received and duly process the FY26 5310 Operating agreement for your organization.
- 9-3. A signatory authority from your organization must electronically sign the agreement using DocuSign as instructed in the email from DocuSign referenced in 9-2. This signature must also be attested by your local Governing Board's clerk. After the signature has been electronically submitted, it will automatically be routed for further NCDOT signatures.
- 9-4. The application will now be reviewed by NCDOT again prior to final approval of the agreement. After approval, an email notification from DocuSign will be sent to you. This email will contain a finalized Agreement ID along with the agreement.


### **Notes or Quick Tips**

Does your organization have issues with NCDOT's DocuSign process? If so, contact the NCDOT Accounting Specialist assigned to your organization (their name and contact information can be found in the email you received from DocuSign).

### Resources and Links

► <u>Delegation of Authority Form Instructions</u>

## **5310 Operating Program**





STEP 10

# **Prepare Workplan to Ensure Grant Agreement Compliance**

Pre-Application Phase

Application Phase Contracting & Compliance Phase

#### Steps to Success

- 10-1. After receipt of your approved executed agreement through DocuSign (9-4), complete the activities below to prepare for program auditing before expenditure of any grant funds. Completion of the activities outlined in Step 10 will include a review and potentially a revision to your internal organizational workplan.
- 10-2. Implement automated scheduling software or ensure your existing automated scheduling software is in compliance with state requirements.
- 10-3. Update EAM (formerly known as AssetWorks) and implement a workplan to ensure 80% or greater continued compliance.
- 10-4. Implement a workplan to ensure invoices are submitted on a monthly or quarterly basis.
- 10-5. Prepare for grant oversight by IMD. Refer to the Business Guide for additional information. (see Resources and Links to the right)
- 10-6. Review procurement guidance to ensure all procurement processes follow state and federal standards (see note to the right).
- 10-7. Review your Safety and Security Plan. Identify your Safety Officer and Accountable Executive and ensure they are prepared to lead Safety and Security activities as outlined in your Safety and Security Plan.
- 10-8. Ensure compliance with Federal Drug & Alcohol Testing Requirements. If you only receive Section 5310 assistance, refer to Resources and Links for Federal Motor Carrier Safety Administration rule.
- 10-9. If the proposed service is within and urbanized area, confirm with your MPO that this project is included in the MTIP.

#### **Notes or Quick Tips**

- Do NOT expend funds without a signed agreement (see Step 9-4) and explicit approval from NCDOT.
- Procurement and third party contracting activities are primarily the responsibility of the sub-recipient and must be completed according to federal and state guidelines. All procurements >\$10,000 must be reviewed and approved by NCDOT's procurement section in order to be eligible for reimbursement.

- ► NCDOT Business Guide
- ► <u>Procurement Guidance</u>
- ► Federal Motor Carrier Safety Administration rule

## **5310 Operating Program**





**STEP 11** 

## **Expend Grant Funds**

Pre-Application
Phase

Application Phase Contracting & Compliance Phase

#### Steps to Success

- 11-1. After receipt of your approved executed agreement through DocuSign (9-4), and preparation of your internal organizational workplan through Step 10, expend grant funds according to approved budget and agreement.
- 11-2. Follow your updated internal organizational workplan to ensure grant agreement compliance and to prepare for NCDOT program auditing.

#### **Notes or Quick Tips**

■ Do NOT expend funds without a signed agreement (see Step 9-4) and explicit approval from NCDOT.

## **5310 Operating Program**



Pre-Application

Application Phase Contracting & Compliance Phase



## **STEP 12**

#### **Submit Claims**

#### Steps to Success

- 12-1. Access the EBS portal by using the URL <a href="https://www.ebs.nc.gov/irj/portal">https://www.ebs.nc.gov/irj/portal</a>. Enter your EBS User ID and Password, then click 'Log On' (see note to the right if you have trouble logging in).
- 12-2. Click 'PTD Claim' to access 'Request for Reimbursement' page. Click 'Create' button to submit a new claim.
- 12-3. Complete the blank items in the Claim Form to include: the invoice number, date prepared, invoice period, final invoice (yes or no), DBE/ MBE/WBE information, Expenses, and Revenue and Other Sources for Local Share Amount, Click 'Save'.
- 12-4. Prepare all required claim attachments correctly (See note to the right for detailed instructions on submittal of claim attachments). Attach all claim documents on "Attachment and Submit" tab by clicking '+' on 'Attachments' panel.
- 12-5. Click the check box beside "The information supplied in this claim is true to the best of my knowledge, and conforms with the terms and conditions of this agreement."
- 12-6. Click 'Check' to validate all entries. Click 'Submit'.
- 12-7. The required Project Progress Report will be submitted as part of the claim process in EBS. This report is now an automated action within each claim, noting information, included but limited to, the status of project milestones and anticipated dates for completion.

#### **Notes or Quick Tips**

- If you forget your EBS User ID, Password, or PIN number, call the NCDOT Help Desk at (919) 707-7000 or 1-800-368-2778. Please let the Help Desk technician know that you are an external user for EBS. You will be asked to provide the security code that you entered on the security form.
- Click <u>here</u> for detailed instructions on the preparation of documentation (attachments) for your claims.
- Do NOT expend funds without a signed agreement (see Step 9-4) and explicit approval from NCDOT.

#### Resources and Links

► <u>Fiori Training Material - How to submit a claim in</u> the Grant Management System

# **5311 Non-Urbanized Area Formula Program**



STEP 1

Pre-Application Registration Form

Pre-Application Phase

Applicatior Phase Contracting & Compliance Phase

#### Steps to Success



Apr

If you have submitted this Pre-Application Registration Form for any other FY26 application you can skip directly to Step 4.

- 1-1. Access the FY26 Unified Grant Application Pre-Application Registration Form by clicking <a href="here">here</a>.
- 1-2. Complete all the required fields in the form and hit submit in order to be registered as a pre-applicant for FY26. If you have any trouble accessing this form, contact your RGS (see note to the right if you need assistance identifying contact information for your RGS).
- 1-3. Await an email from NCDOT with the subject line "FY26 Unified Grant Application Pre-Application Registration". This email will contain three key pieces of information:
  - (1) Confirmation of your registration as a pre-applicant.
  - (2) Contact information for your assigned RGS who will also be cc'd on the email.
  - (3) A hyperlink to a customized FY26 Application Submission Workspace assigned specifically to your organization. Note that this hyperlink is specifically customized to your organization and will allow you to upload information and documents specifically to your organization's digital file. Your FY26 Application Submission Workspace will include instructions for all of your required submittals.

#### **Notes or Quick Tips**

- If you cannot complete the Pre-Application by the due date, June 3, 2024, you can request a deadline exemption by providing the details (e.g. documents need approval from the board of commissioners) in the Part 3 of the Pre-Application Registration Form. Your RGS will inform you whether you are approved for the exemption or not.
- If you are not the only contact who will be uploading documents for the Pre-Application, you can and should note this in the Pre-Application Registration form.
- New Applicants who want to apply for a funding program must receive a favorable pre-award audit.

- ► <u>FY26 Unified Grant Application Pre-Application</u> Registration Form
- ► Regional Grant Specialist Contact Information

# **5311 Non-Urbanized Area Formula Program**



Pre-Application Phase

Application Phase

Contracting & Compliance Phase

### May

STEP 2

# **Gathering Pre-Application Materials**

#### Steps to Success

- 2-1. On <u>UGA webpage</u> you will find the link to the Mater Document zipped folder. This zipped folder contains templates for the required FY26 Unified Grant Application Pre-Application Documents.
- 2-2. Create a file folder on your server named "YOURSYSTEMNAME FY26 Unified Grant Application Pre-Application Documents".
- 2-3. Click on each of the hyperlinks to the right in order to preview the submittal instructions for each document/set of documents for your FY26 Unified Grant Application Pre-Application Documents submittal. Prepare documents for each as instructed.
- 2-4. Save each document prepared as described in Step 2-3 in the folder created in Step 2-2.
  - Transportation Advisory Board Composition
  - Conflict of Interest Policy
  - UEI Annual Registration
- 2-5. Ensure you submitted the following information through the FY26 Pre-Application Materials Smartsheet form using this <u>link</u>. You will receive emails with prepopulated PDF forms from your RGS for signature.
  - DBE Certification Form
  - Equal Employment Opportunity (EEO) Form
  - Title VI Certification
  - Delegation of Authority
  - Anticipated DBE/MBE/WBE/HUB Vendor Award
- 2-6. If you are a non-profit, click <u>here</u> to identify the list of documents that are additionally required for you to save in this folder.

#### **Notes or Quick Tips**

 Unless otherwise noted, Pre-Application
 Documents are not archived from prior annual submittals and must be submitted annually.

- ► Requirement for TAB or Governing Board
- ► <u>Transportation Advisory Board Composition List Instructions</u>
- ► Conflict of Interest Policy Instructions
- ► <u>UEI Annual Registration Instructions</u>
- ▶ DBE Certification Form Instructions
- ► Equal Employment Opportunity (EEO) Form
- ► Title VI Certification Instructions
- ► <u>Delegation of Authority Form Instructions</u>
- ► Anticipated DBE/MBE/WBE/HUB Vendor Award Instructions
- ► Non-Profit Additional Required Submittals

# **5311 Non-Urbanized Area Formula Program**



Pre-Application Phase

Application Phase Contracting & Compliance Phase

# May

# STEP 3

# Pre-Application Submittal

#### Steps to Success

- 3-1. Upload all documents as instructed on your customized FY26 Application Submission Workspace. IMD will be notified each time you upload a new or revised document and will provide comments if any changes are required through your customized FY26 Application Submission Workspace. (see Resources and Links to the right if you need assistance uploading documents to a Smartsheet grid).
- 3-2. You have now completed the submittal of your FY26 Unified Grant Application Pre-Application—await further instructions from your RGS with a Pre-Application Approval Letter.

#### **Notes or Quick Tips**

■ If you need to make any changes on your
FY26 Unified Grant Application Pre-Application
document submittals you can make revisions
directly in your FY26 Application Submission
Workspace by clicking the direct link to your FY26
Application Submission Workspace from the email
received in Step 1-3.

- ► Regional Grant Specialist Contact Information
- ► Smartsheet Quick Reference Guide

# **5311 Non-Urbanized Area Formula Program**





# Coordination for Application Development

Pre-Application Phase

Application Phase

Contracting & Compliance Phase

#### Steps to Success


- 4-1. Create a file folder on your server named "YourSystemName.FY26. 5311 Application"
- 4-2. Check to confirm that you have the required EBS Access. Access the EBS portal by using the URL <a href="https://www.ebs.nc.gov/irj/portal">https://www.ebs.nc.gov/irj/portal</a>. Enter your EBS User ID and Password, then click 'Log On' (see note to the right if you have trouble logging in).
- 4-3. Your RGS will contact you with your specific 5311 funding allocation. Use this information to identify your desired 5311 expenditures by G-Code and applicable local, state, and federal match allocations (see Part 1.2.2.1 for additional assistance).
- 4-4. Draft the Public Transportation Program Resolution and applicable attachments towards obtaining your local Governing Body's approval for signed and notarized submittal by the application deadline (Click on the hyperlink to the right in order to preview the submittal instructions for this document).
- 4-5. Draft and publish your public hearing notice in advance of the public hearing held during your local Governing Body's upcoming meeting (Click on the hyperlink to the right in order to preview the submittal instructions for this document).
- 4-6. As a recommended but optional activity, prepare to bring the Public Transportation Program Resolution and applicable attachments for consideration to your upcoming TAB meeting for feedback in advance of your local Governing Body's meeting and public hearing.

#### **Notes or Quick Tips**

- If you forget your User ID, Password, or PIN number, call the NCDOT Help Desk at (919) 707-7000 or 800-368-2778. Please let the Help Desk technician know that you are an external user for the Grants System. You will be asked to provide the security code that you entered on the security form.
- If you need help identifying which G-Codes to use, return to 2.2 Eligible Expenses.

- ► <u>Public Hearing Notice</u>
- Program Resolution

# **5311 Non-Urbanized Area Formula Program**







## STEP 5

# TAB Meeting & Governing Board Authorization

Pre-Application Phase

Application Phase

Contracting & Compliance Phase

#### Steps to Success

- 5-1. Conduct your TAB Meeting (optional but recommended, see Step 4-6) and obtain TAB approvals towards forwarding the draft Public Transportation Program Resolution and applicable attachments to your local Governing Board.
- 5-2. Host a public hearing (as advertised through Step 4) and obtain approval of your draft Public Transportation Program Resolution and applicable attachments from your local Governing Board. The Program Resolution, Public Hearing Record, and Public Hearing Notice must all have notarized signatures (see note to the right for detailed instructions on preparing for and appropriately documenting your public hearing and obtaining your local Governing Body's necessary approvals).
- 5-3. Prepare the local Governing Board approval documentation as outlined below (click on the hyperlinks to the right in order to preview the submittal instructions for these documents) and place in the file folder you created in 4-1:
  - Public Hearing Notice
  - Public Hearing Affidavit
  - Program Resolution
  - Public Hearing Record
  - Public Hearing Outreach
  - Local Share Certification for Funding
  - Public Hearing Meeting Minutes
- 5-4. Continue on to Step 6; however, continue to prepare to submit a notarized copy of the Public Hearing Minutes to document comments made at the public hearing. You will be required to submit a notarized copy of your Public Hearing Minutes as soon as they are available and before your application can be approved.

#### **Notes or Quick Tips**

- Click <u>here</u> to see the requirement for TAB or Governing Board
- Click <u>here</u> for counties list that must publish a public hearing notice in English and other languages.

- ► <u>Public Hearing Notice</u>
- ► Public Hearing Affidavit
- ► Program Resolution
- ► Public Hearing Record
- ► Public Hearing Outreach
- Local Share Certification for Funding
- ► Public Hearing Meeting Minutes

## 5311 Non-Urbanized Area **Formula Program**





STEP 6

### **Organizing Submittal Materials**

**Application Phase** 

#### Steps to Success

- 6-1. Review your Pre-Application Approval Letter received in Step 3. Gather additional materials noted in the letter as required for your FY26 5311 Application and place in the file folder you created in 4-1.
- 6-2. Gather the additional materials noted below (click on the hyperlinks to the right in order to preview the submittal instructions for these documents), and place each in the file folder you created in 4-1:
  - 5311 Designee Certification Form
  - Vehicle Insurance Certification
  - Insurance Auto Schedule
- 6-3. Complete/gather the following documents as needed (see note to the right for further details on the requirements for these documents).
  - IMD Approval Letter for Software
  - Job Description (if changed)
  - Retail Estimate(s) or Proposal(s)
  - Deviated Fixed Route Material
  - Cost Allocation/Indirect Cost Plan
  - Indirect Cost Rate Verification

Submission Workspace.

- Facility Insurance Verification
- Vehicle Lease Agreement
- Third Party Provider Contract
- Rental Lease Agreement
- Software Lease Agreement


# 6-4. Upload all documents as instructed to your customized FY26 Application

#### **Notes or Quick Tips**

■ If your Public Hearing Meeting Minutes are draft and have not been approved by your local Governing Board, you may submit a draft copy of minutes with your application. If this is the case, you must submit an approved official copy of your minutes through EBS when they become available.

- ► Smartsheet Quick Reference Guide
- 5311 Designee Certification Form
- Vehicle Insurance Certification
- Insurance Auto Schedule
- ► IMD Approval Letter for Software
- Job Description (if changed)
- Retail Estimate(s) or Proposal(s)
- **Deviated Fixed Route Material**
- Cost Allocation/Indirect Cost Plan
- **Indirect Cost Rate Verification**
- **Facility Insurance Verification**
- Vehicle Lease Agreement
- Third Party Provider Contract
- Rental Lease Agreement
- ► Software Lease Agreement

# **5311 Non-Urbanized Area Formula Program**





STEP 7

EBS Application Submittal Pre-Applicatior Phase Application Phase

Contracting & Compliance Phase

#### Steps to Success

- 7-1. Access the EBS portal by using the URL <a href="https://www.ebs.nc.gov/irj/portal">https://www.ebs.nc.gov/irj/portal</a>. Enter your EBS User ID and Password, then click 'Log On' (see note to the right if you have trouble logging in). Access your FY26 5311 Application by clicking 'New Application' to access the search application pop-up. Click 'Search'. Select the 'P2026\_5311\_ADMIN' or 'P2026\_5311\_OPERATING'
- 7-2. Ensure all contact information is correctly entered into EBS so that, through subsequent steps, your agreement can be quickly and correctly routed for signatures (see note to the right).
- 7-3. In the online budget in your EBS application, submit budgeted numbers as approved by your board in Step 5. Complete the online budget in your EBS application (see note to the right for detailed EBS instructions). Click 'Check' to ensure you have completed all required fields. Click 'Save' to save your work.
- 7-4. Once you are satisfied with all of the entries in your EBS application and you require no further revisions, click 'Submit' in order to finalize your FY26 5311 EBS application. Await further instructions from NCDOT or contact your RGS to continue on to Step 8.




You no longer need to attach documents from Step 6 to the EBS portal. Your RGS will review the documents through Application Submission Workspace.

#### **Notes or Quick Tips**

- If you forget your EBS User ID, Password, or PIN number, call the NCDOT Help Desk at (919) 707-7000 or 1-800-368-2778. Please let the Help Desk technician know that you are an external user for EBS. You will be asked to provide the security code that you entered on the security form.
- To ensure that the application approval and agreement is routed correctly for your organization's signatures, enter the contact information for (1) the main application contact (likely yourself); (2) the authorized official for signatures; and (3) the local clerk to your Governing Board who can attest the authorized signature. Contact Faye McCullen if there are any changes so that NCDOT's Authorized Official Database can be updated.
- Your Approved 'Proposed Project Funding' total should match the anticipated allocation amount identified in Step 4, whereas your federal, NCDOT, and local amounts should match the percentage of the expenditure type you have chosen as identified in Part 1.2.2.1
- Click <u>here</u> for the FY26 5311 EBS PDF budget application form

# **5311 Non-Urbanized Area Formula Program**





STEP 8

Federal and State
Certifications & Assurances

Pre-Application
Phase

Application Phase Contracting & Compliance Phase

#### Steps to Success

- 8-1. Await an email from IMD with the following attached documents (typically these will arrive after the first of the year):
  - Federal Certifications and Assurances
  - Applicant and Attorney Affirmations
  - Certifications and Restrictions on Lobbying
  - Special Section 5333(b) Warranty
  - Certification of Equivalent Service (if applicable)
- 8-2. Present all documentation to the local governing board for approval within 90 days.
- 8-3. Upload the documents to FY26 Application Submission Workspace.


#### **Notes or Quick Tips**

If your organization has a vehicle fleet you will need to submit "Certification of Equivalent Service" if either (a) you are purchasing a non-lift equipped vehicle, or (b) your fleet includes at least one (1) non-lift equipped vehicle.

#### Resources and Links

► Certifications and Assurances

# **5311 Non-Urbanized Area Formula Program**



Apr May ST

STEP 9

**Electronic Agreement Signature** 

Pre-Application Phase Application Phase

Contracting & Compliance Phase

#### Steps to Success

- 9-1. Verify that the Delegation of Authority (DoA) form submitted in Step 2 is updated with the correct contact. If not, revise. (see Resources and Links to the right for access to the DoA Smartsheet form).
- 9-2. Access your draft agreement by awaiting an email notification from DocuSign; the agreement will come to you for electronic signature only after NCDOT's BOT has approved a program of projects and NCDOT leadership has reviewed a draft agreement. (See note to the right if your organization's legal counsel rejects use of NCDOT's DocuSign). NOTE OF CAUTION: If you apply for multiple funding sources from NCDOT, you will receive multiple different contracts that each need to be signed in order to receive a notice to proceed (NTP) to expend funds. For FY26 5311 funds, check that you have received and duly process the FY26 5311 agreement for your organization.
- 9-3. A signatory authority from your organization must electronically sign the agreement using DocuSign as instructed in the email from DocuSign referenced in 9-2. This signature must also be attested by your local Governing Board's clerk. After the signature has been electronically submitted, it will automatically be routed for further NCDOT signatures.
- 9-4. The application will now be reviewed by NCDOT again prior to final approval of the agreement. After approval, an email notification from DocuSign will be sent to you. This email will contain a finalized Agreement ID along with the agreement.


#### **Notes or Quick Tips**

Does your organization have issues with NCDOT's DocuSign process? If so, contact the NCDOT Accounting Specialist assigned to your organization (their name and contact information can be found in the email you received from DocuSign).

#### Resources and Links

► <u>Delegation of Authority Form Instructions</u>

# **5311 Non-Urbanized Area Formula Program**





STEP 10

# **Prepare Workplan to Ensure Grant Agreement Compliance**

Pre-Application Phase Application Phase Contracting & Compliance Phase

#### Steps to Success


- 10-1. After receipt of your approved executed agreement through DocuSign (9-4), complete the activities below to prepare for program auditing before expenditure of any grant funds. Completion of the activities outlined in Step 10 will include a review and potentially a revision to your internal organizational workplan.
- 10-2. Implement automated scheduling software or ensure your existing automated scheduling software is in compliance with state requirements.
- 10-3. Update EAM (formerly known as AssetWorks) and implement a workplan to ensure 80% or greater continued compliance.
- 10-4. Implement a workplan to ensure invoices are submitted on a monthly or quarterly basis.
- 10-5. Prepare for grant oversight by IMD. Refer to the Business Guide for additional information. (see Resources and Links to the right)
- 10-6. Review procurement guidance to ensure all procurement processes follow state and federal standards (see note to the right).
- 10-7. Review your Safety and Security Plan. Identify your Safety Officer and Accountable Executive and ensure they are prepared to lead Safety and Security activities as outlined in your Safety and Security Plan.
- 10-8. Ensure compliance with Federal Drug & Alcohol Testing Requirements.

#### **Notes or Quick Tips**

- Do NOT expend funds without a signed agreement (see Step 9-4) and explicit approval from NCDOT.
- Procurement and third party contracting activities are primarily the responsibility of the sub-recipient and must be completed according to federal and state guidelines. All procurements >\$10,000 must be reviewed and approved by NCDOT's procurement section in order to be eligible for reimbursement.

- ► NCDOT Business Guide
- ► Procurement Guidance

**5311 Non-Urbanized Area** Formula Program





STEP 11

**Expend Grant Funds** 

Pre-Application Phase

Application Phase Contracting & Compliance Phase


#### Steps to Success

- 11-1. After receipt of your approved executed agreement through DocuSign (9-4), and preparation of your internal organizational workplan through Step 10, expend grant funds according to approved budget and agreement.
- 11-2. Follow your updated internal organizational workplan to ensure grant agreement compliance and to prepare for NCDOT program auditing.

#### **Notes or Quick Tips**

■ Do NOT expend funds without a signed agreement (see Step 9-4) and explicit approval from NCDOT.

# **5311 Non-Urbanized Area Formula Program**





**STEP 12** 

**Submit Claims** 

Pre-Application Phase

Application Phase Contracting & Compliance Phase

#### Steps to Success

- 12-1. Access the EBS portal by using the URL <a href="https://www.ebs.nc.gov/irj/portal">https://www.ebs.nc.gov/irj/portal</a>. Enter your EBS User ID and Password, then click 'Log On' (see note to the right if you have trouble logging in).
- 12-2. Click 'PTD Claim' to access 'Request for Reimbursement' page. Click 'Create' button to submit a new claim.
- 12-3. Complete the blank items in the Claim Form to include: the invoice number, date prepared, invoice period, final invoice (yes or no), DBE/ MBE/WBE information, Expenses, and Revenue and Other Sources for Local Share Amount, Click 'Save'.
- 12-4. Prepare all required claim attachments correctly (See note to the right for detailed instructions on submittal of claim attachments). Attach all claim documents on "Attachment and Submit" tab by clicking '+' on 'Attachments' panel.
- 12-5. Click the check box beside "The information supplied in this claim is true to the best of my knowledge, and conforms with the terms and conditions of this agreement."
- 12-6. Click 'Check' to validate all entries. Click 'Submit'.
- 12-7. The required Project Progress Report will be submitted as part of the claim process in EBS. This report is now an automated action within each claim, noting information, included but limited to, the status of project milestones and anticipated dates for completion.

#### **Notes or Quick Tips**

- If you forget your EBS User ID, Password, or PIN number, call the NCDOT Help Desk at (919) 707-7000 or 1-800-368-2778. Please let the Help Desk technician know that you are an external user for EBS. You will be asked to provide the security code that you entered on the security form.
- Click <u>here</u> for detailed instructions on the preparation of documentation (attachments) for your claims.
- Do NOT expend funds without a signed agreement (see Step 9-4) and explicit approval from NCDOT.

#### Resources and Links

► Fiori Training Material - How to submit a claim in the Grant Management System

# **Urban Advanced Technology Program**



Pre-Application Phase

Application Phase Contracting & Compliance Phase

Apr

## STEP 1

Pre-Application Registration Form

#### Steps to Success



If you have submitted this Pre-Application Registration Form for any other FY26 application you can skip directly to Step 4.


- 1-1. Access the FY26 Unified Grant Application Pre-Application Registration Form by clicking <a href="here">here</a>.
- 1-2. Complete all the required fields in the form and hit submit in order to be registered as a pre-applicant for FY26. If you have any trouble accessing this form, contact your RGS (see note to the right if you need assistance identifying contact information for your RGS).
- 1-3. Await an email from NCDOT with the subject line "FY26 Unified Grant Application Pre-Application Registration". This email will contain three key pieces of information:
  - (1) Confirmation of your registration as a pre-applicant.
  - (2) Contact information for your assigned RGS who will also be cc'd on the email.
  - (3) A hyperlink to a customized FY26 Application Submission Workspace assigned specifically to your organization. Note that this hyperlink is specifically customized to your organization and will allow you to upload information and documents specifically to your organization's digital file. Your FY26 Application Submission Workspace will include instructions for all of your required submittals.

#### **Notes or Quick Tips**

- If you cannot complete the Pre-Application by the due date, June 3, 2024, you can request a deadline exemption by providing the details (e.g. documents need approval from the board of commissioners) in the Part 3 of the Pre-Application Registration Form. Your RGS will inform you whether you are approved for the exemption or not.
- If you are not the only contact who will be uploading documents for the Pre-Application, you can and should note this in the Pre-Application Registration form.
- New Applicants who want to apply for a funding program must receive a favorable pre-award audit.

- ► FY26 Unified Grant Application Pre-Application Registration Form
- ► Regional Grant Specialist Contact Information

# **Urban Advanced Technology Program**



Pre-Application Phase

Application Phase

### May

STEP 2

# **Gathering Pre-Application Materials**

#### Steps to Success


- 2-1. On <u>UGA webpage</u> you will find the link to the Mater Document zipped folder. This zipped folder contains templates for the required FY26 Unified Grant Application Pre-Application Documents.
- 2-2. Create a file folder on your server named "YOURSYSTEMNAME FY26 Unified Grant Application Pre-Application Documents".
- 2-3. Click on each of the hyperlinks to the right in order to preview the submittal instructions for each document/set of documents for your FY26 Unified Grant Application Pre-Application Documents submittal. Prepare documents for each as instructed.
- 2-4. Save each document prepared as described in Step 2-3 in the folder created in Step 2-2.
  - Transportation Advisory Board Composition
  - Conflict of Interest Policy
  - UEI Annual Registration
- 2-5. Ensure you submitted the following information through the FY26 Pre-Application Materials Smartsheet form using this <u>link</u>. You will receive emails with prepopulated PDF forms from your RGS for signature.
  - DBE Certification Form
  - Equal Employment Opportunity (EEO) Form
  - Title VI Certification
  - Delegation of Authority
  - Anticipated DBE/MBE/WBE/HUB Vendor Award
- 2-6. If you are a non-profit, click here to identify the list of documents that are additionally required for you to save in this folder.

#### **Notes or Quick Tips**

 Unless otherwise noted, Pre-Application
 Documents are not archived from prior annual submittals and must be submitted annually.

- ► Requirement for TAB or Governing Board
- ► <u>Transportation Advisory Board Composition List Instructions</u>
- ► Conflict of Interest Policy Instructions
- ► UEI Annual Registration Instructions
- ► <u>DBE Certification Form Instructions</u>
- ► Equal Employment Opportunity (EEO) Form
- ► Title VI Certification Instructions
- ► <u>Delegation of Authority Form Instructions</u>
- ► Anticipated DBE/MBE/WBE/HUB Vendor Award Instructions
- ► Non-Profit Additional Required Submittals

# **Urban Advanced Technology Program**



Pre-Application Phase

Application Phase

Contracting & Compliance Phase



# STEP 3

# Pre-Application Submittal

#### Steps to Success

- 3-1. Upload all documents as instructed on your customized FY26 Application Submission Workspace. IMD will be notified each time you upload a new or revised document and will provide comments if any changes are required through your customized FY26 Application Submission Workspace. (see Resources and Links to the right if you need assistance uploading documents to a Smartsheet grid).
- 3-2. You have now completed the submittal of your FY26 Unified Grant Application Pre-Application—await further instructions from your RGS with a Pre-Application Approval Letter.

#### **Notes or Quick Tips**

■ If you need to make any changes on your
FY26 Unified Grant Application Pre-Application
document submittals you can make revisions
directly in your FY26 Application Submission
Workspace by clicking the direct link to your FY26
Application Submission Workspace from the email received in Step 1-3.

- ► Regional Grant Specialist Contact Information
- ► Smartsheet Quick Reference Guide

# **Urban Advanced Technology Program**





STEP 4

# Coordination for Application Development

Pre-Application Phase

Application Phase

Contracting & Compliance Phase

#### Steps to Success

- 4-1. Create a file folder on your server named "YourSystemName.FY26. UAT Application"
- 4-2. Check to confirm that you have the required EBS Access. Access the EBS portal by using the URL <a href="https://www.ebs.nc.gov/irj/portal">https://www.ebs.nc.gov/irj/portal</a>. Enter your EBS User ID and Password, then click 'Log On' (see note to the right if you have trouble logging in).
- 4-3. Identify your organization's FY26 technology capital needs. Use this information to identify your desired Urban Advanced Technology expenditures by G-Code and applicable local, state, and federal match allocations (see Part 1.2.2.1 for additional assistance).
- 4-4. Draft the Public Transportation Program Resolution and applicable attachments towards obtaining your local Governing Body's approval for signed and notarized submittal by the application deadline (Click on the hyperlink to the right in order to preview the submittal instructions for this document).
- 4-5. Draft and publish your public hearing notice in advance of the public hearing held during your local Governing Body's upcoming meeting (Click on the hyperlink to the right in order to preview the submittal instructions for this document).
- 4-6. As a recommended but optional activity, prepare to bring the Public Transportation Program Resolution and applicable attachments for consideration to your upcoming TAB meeting for feedback in advance of your local Governing Body's meeting and public hearing.

#### **Notes or Quick Tips**

- If you forget your User ID, Password, or PIN number, call the NCDOT Help Desk at (919) 707-7000 or 800-368-2778. Please let the Help Desk technician know that you are an external user for the Grants System. You will be asked to provide the security code that you entered on the security form.
- If you need help identifying which G-Codes to use, return to 2.2 Eligible Expenses.

- ► <u>Public Hearing Notice</u>
- ► Program Resolution

# **Urban Advanced Technology Program**





STEP 5

# TAB Meeting & Governing Board Authorization

Pre-Application
Phase

Application Phase

Contracting & Compliance Phase

#### Steps to Success

- 5-1. Conduct your TAB Meeting (optional but recommended, see Step 4-6) and obtain TAB approvals towards forwarding the draft Public Transportation Program Resolution and applicable attachments to your local Governing Board.
- 5-2. Host a public hearing (as advertised through Step 4) and obtain approval of your draft Public Transportation Program Resolution and applicable attachments from your local Governing Board. The Program Resolution, Public Hearing Record, and Public Hearing Notice must all have notarized signatures (see note to the right for detailed instructions on preparing for and appropriately documenting your public hearing and obtaining your local Governing Body's necessary approvals).
- 5-3. Label the local Governing Board approval documentation as outlined below (click on the hyperlinks to the right in order to preview the submittal instructions for these documents) and place in the file folder you created in 4-1:
  - Public Hearing Notice
  - Public Hearing Affidavit
  - Program Resolution
  - Public Hearing Record
  - Public Hearing Outreach
  - Local Share Certification for Funding
  - Public Hearing Meeting Minutes
- 5-4. Continue on to Step 6; however, continue to prepare to submit a notarized copy of the Public Hearing Minutes to document comments made at the public hearing. You will be required to submit a notarized copy of your Public Hearing Minutes as soon as they are available and before your application can be approved.

#### **Notes or Quick Tips**

- Click <u>here</u> to see the requirement for TAB or Governing Board
- Click <u>here</u> for counties list that must publish a public hearing notice in English and other languages.

- ► <u>Public Hearing Notice</u>
- ► Public Hearing Affidavit
- ► Program Resolution
- Public Hearing Record
- Public Hearing Outreach
- Local Share Certification for Funding
- ► Public Hearing Meeting Minutes

# **Urban Advanced Technology Program**





STEP 6

### Organizing Submittal Materials

Pre-Application Phase Application Phase

Contracting & Compliance Phase

#### Steps to Success


- 6-1. Review your Pre-Application Approval Letter received in Step 3. Gather additional materials noted in the letter as required for your FY26 Urban Advanced Technology Application and place in the file folder you created in 4-1.
- 6-2. Gather the additional materials noted below (click on the hyperlinks to the right in order to preview the submittal instructions for these documents), and place each in the file folder you created in 4-1:
  - Advanced Technology Application
  - Memorandum of Understatnding for the Project
  - Urban Advanced Technology Project Application Requirements Form
  - Current Projects
  - Budget 3-Year Plan Quarterly Report Cash Flow
  - Application Checklist
  - UAT Cover Letter
- 6-3. Upload all documents as instructed to your customized FY26 Application Submission Workspace.

#### **Notes or Quick Tips**

If your Public Hearing Meeting Minutes are draft and have not been approved by your local Governing Board, you may submit a draft copy of minutes with your application. If this is the case, you must submit an approved official copy of your minutes through EBS when they become available.

- ► Smartsheet Quick Reference Guide
- Advanced Technology Application
- ► <u>Memorandum of Understanding for the Project</u>
- ► <u>Urban Advanced Technology Project Application</u> Requirements Form
- Current Projects
- ► <u>Budget 3-Year Plan Quarterly Report Cash Flow</u>
- ► Application Checklist
- ► <u>UAT Cover Letter</u>

# **Urban Advanced Technology Program**





STEP 7

EBS Application Submittal

Pre-Applicatior Phase Application Phase

Contracting & Compliance Phase

#### Steps to Success

- 7-1. Access the EBS portal by using the URL <a href="https://www.ebs.nc.gov/irj/portal">https://www.ebs.nc.gov/irj/portal</a>. Enter your EBS User ID and Password, then click 'Log On' (see note to the right if you have trouble logging in). Access your FY26 UAT Application by clicking 'New Application' to access the search application pop-up. Click 'Search'. Select the 'P2026 URBAN ADVANCED TECHNOLOGY'.
- 7-2. Ensure all contact information is correctly entered into EBS so that, through subsequent steps, your agreement can be quickly and correctly routed for signatures (see note to the right).
- 7-3. In the online budget in your EBS application, submit budgeted numbers as approved by your board in Step 5. Complete the online budget in your EBS application (see note to the right for detailed EBS instructions). Click 'Check' to ensure you have completed all required fields. Click 'Save' to save your work.
- 7-4. Once you are satisfied with all of the entries in your EBS application and you require no further revisions, click 'Submit' in order to finalize your FY26 UAT EBS application. Await further instructions from NCDOT or contact your RGS to continue on to Step 8.



You no longer need to attach documents from Step 6 to the EBS portal. Your RGS will review the documents through Application Submission Workspace.

#### Notes or Quick Tips

- If you forget your EBS User ID, Password, or PIN number, call the NCDOT Help Desk at (919) 707-7000 or 1-800-368-2778. Please let the Help Desk technician know that you are an external user for EBS. You will be asked to provide the security code that you entered on the security form.
- To ensure that the application approval and agreement is routed correctly for your organization's signatures, enter the contact information for (1) the main application contact (likely yourself); (2) the authorized official for signatures; and (3) the local clerk to your Governing Board who can attest the authorized signature. Contact Faye McCullen if there are any changes so that NCDOT's Authorized Official Database can be updated.
- Your Approved 'Proposed Project Funding' total should match the anticipated allocation amount identified in Step 4, whereas your federal, NCDOT, and local amounts should match the percentage of the expenditure type you have chosen as identified in Part 1.2.2.1
- Click <u>here</u> for the FY26 UAT EBS PDF budget application form

# **Urban Advanced Technology Program**





STEP 8

Federal and State
Certifications & Assurances

Pre-Application
Phase

Application Phase Contracting & Compliance Phase

#### Steps to Success

- 8-1. Await an email from IMD with the following attached documents (typically these will arrive after the first of the year):
  - Federal Certifications and Assurances
  - Applicant and Attorney Affirmations
  - Certifications and Restrictions on Lobbying
  - Special Section 5333(b) Warranty
  - Certification of Equivalent Service (if applicable)
- 8-2. Present all documentation to the local governing board for approval within 90 days.
- 8-3. Upload the documents to FY26 Application Submission Workspace.

#### **Notes or Quick Tips**

If your organization has a vehicle fleet you will need to submit "Certification of Equivalent Service" if either (a) you are purchasing a non-lift equipped vehicle, or (b) your fleet includes at least one (1) non-lift equipped vehicle.

#### Resources and Links

► Certifications and Assurances

# **Urban Advanced Technology Program**



Apr May Jun Jul

STEP 9

**Electronic Agreement Signature** 

Pre-Application Phase Application Phase Contracting & Compliance Phase

#### Steps to Success

- 9-1. Verify that the Delegation of Authority (DoA) form submitted in Step 2 is updated with the correct contact. If not, revise. (see Resources and Links to the right for access to the DoA Smartsheet form).
- 9-2. Access your draft agreement by awaiting an email notification from DocuSign; the agreement will come to you for electronic signature only after NCDOT's BOT has approved a program of projects and NCDOT leadership has reviewed a draft agreement. (See note to the right if your organization's legal counsel rejects use of NCDOT's DocuSign). NOTE OF CAUTION: If you apply for multiple funding sources from NCDOT, you will receive multiple different contracts that each need to be signed in order to receive a notice to proceed (NTP) to expend funds. For FY26 UAT funds, check that you have received and duly process the FY26 UAT agreement for your organization.
- 9-3. A signatory authority from your organization must electronically sign the agreement using DocuSign as instructed in the email from DocuSign referenced in 9-2. This signature must also be attested by your local Governing Board's clerk. After the signature has been electronically submitted, it will automatically be routed for further NCDOT signatures.
- 9-4. The application will now be reviewed by NCDOT again prior to final approval of the agreement. After approval, an email notification from DocuSign will be sent to you. This email will contain a finalized Agreement ID along with the agreement.

#### **Notes or Quick Tips**


Does your organization have issues with NCDOT's DocuSign process? If so, contact the NCDOT Accounting Specialist assigned to your organization (their name and contact information can be found in the email you received from DocuSign).

#### Resources and Links

Delegation of Authority Form Instructions

PART 3 Application Processes

Urban Advanced Technology
Program





STEP 10

**Prepare Workplan to Ensure Grant Agreement Compliance** 


Pre-Application Phase

Application Phase Contracting & Compliance Phase

#### Steps to Success

10-1. If Urban Advanced Technology is your only NCDOT Public Transportation Grant Application for FY26, you may skip ahead to Step 11.

**Urban Advanced Technology Program** 





STEP 11

**Expend Grant Funds** 

Pre-Application Phase

Application Phase Contracting & Compliance Phase


#### Steps to Success

- 11-1. After receipt of your approved executed agreement through DocuSign (9-4), and preparation of your internal organizational workplan through Step 10, expend grant funds according to approved budget and agreement.
- 11-2. Follow your updated internal organizational workplan to ensure grant agreement compliance and to prepare for NCDOT program auditing.

#### **Notes or Quick Tips**

■ Do NOT expend funds without a signed agreement (see Step 9-4) and explicit approval from NCDOT.

# **Urban Advanced Technology Program**





STEP 12

**Submit Claims** 

Pre-Applicatior Phase Application Phase Contracting & Compliance Phase

#### Steps to Success

- 12-1. Access the EBS portal by using the URL <a href="https://www.ebs.nc.gov/irj/portal">https://www.ebs.nc.gov/irj/portal</a>. Enter your EBS User ID and Password, then click 'Log On' (see note to the right if you have trouble logging in).
- 12-2. Click 'PTD Claim' to access 'Request for Reimbursement' page. Click 'Create' button to submit a new claim.
- 12-3. Complete the blank items in the Claim Form to include: the invoice number, date prepared, invoice period, final invoice (yes or no), DBE/ MBE/WBE information, Expenses, and Revenue and Other Sources for Local Share Amount, Click 'Save'.
- 12-4. Prepare all required claim attachments correctly (See note to the right for detailed instructions on submittal of claim attachments). Attach all claim documents on "Attachment and Submit" tab by clicking '+' on 'Attachments' panel.
- 12-5. Click the check box beside "The information supplied in this claim is true to the best of my knowledge, and conforms with the terms and conditions of this agreement."
- 12-6. Click 'Check' to validate all entries. Click 'Submit'.
- 12-7. The required Project Progress Report will be submitted as part of the claim process in EBS. This report is now an automated action within each claim, noting information, included but limited to, the status of project milestones and anticipated dates for completion.

#### **Notes or Quick Tips**

- If you forget your EBS User ID, Password, or PIN number, call the NCDOT Help Desk at (919) 707-7000 or 1-800-368-2778. Please let the Help Desk technician know that you are an external user for EBS. You will be asked to provide the security code that you entered on the security form.
- Click <u>here</u> for detailed instructions on the preparation of documentation (attachments) for your claims.
- Do NOT expend funds without a signed agreement (see Step 9-4) and explicit approval from NCDOT.

#### Resources and Links

► <u>Fiori Training Material - How to submit a claim in</u> the Grant Management System

## **Urban STI Program**



Pre-Application Phase

Application
Phase

Contracting & Compliance Phase



STEP 1


**Pre-Application Registration Form** 

#### Steps to Success

1-1. If Urban STI is your only NCDOT Public Transportation Grant Application for FY26, you may skip ahead to Step 4. If you are applying to other FY26 Unified Grant Application programs through NCDOT for public transportation funding, you may be required to complete a preapplication through those other programs (see "Part 3.3 Fund-Specific Grant Application Processes" for other applicable FY26 programs)

#### **Notes or Quick Tips**

 New Applicants who want to apply for a funding program must receive a favorable pre-award audit. **Urban STI Program** 



Gathering Pre-Application

Pre-Application Phase

Application Phase Contracting & Compliance Phase

#### Steps to Success


STEP 2

2-1. If Urban STI is your only NCDOT Public Transportation Grant Application for FY26, you may skip ahead to Step 4. If you are applying to other FY26 Unified Grant Application programs through NCDOT for public transportation funding, you may be required to complete a pre-application through those other programs (see "Part 3.3 Fund-Specific Grant Application Processes" for other applicable FY26 programs)

**Materials** 



**Urban STI Program** 



Pre-Application
Phase

Application Phase

Contracting & Compliance Phase




STEP 3

Pre-Application **Submittal** 

#### **Steps to Success**

3-1. If Urban STI is your only NCDOT Public Transportation Grant Application for FY26, you may skip ahead to Step 4. If you are applying to other FY26 Unified Grant Application programs through NCDOT for public transportation funding, you may be required to complete a preapplication through those other programs (see "Part 3.3 Fund-Specific Grant Application Processes" for other applicable FY26 programs)

### **Urban STI Program**





STEP 4

# Coordination for Application Development

Pre-Application
Phase

Application Phase

Contracting & Compliance Phase

#### Steps to Success


- 4-1. Create a file folder on your server named "YourSystemName.FY26.Urban STI Application"
- 4-2. Check to confirm that you have the required EBS Access. Access the EBS portal by using the URL <a href="https://www.ebs.nc.gov/irj/portal">https://www.ebs.nc.gov/irj/portal</a>. Enter your EBS User ID and Password, then click 'Log On' (see note to the right if you have trouble logging in).
- 4-3. Coordinate with your RGS to identify applicable project submittals for FY26 as noted in the STIP. Use this information to identify your desired Urban STI expenditures by M-Code (see Part 1.2.2.1 for additional assistance).
- 4-4. Draft the Public Transportation Program Resolution and applicable attachments towards obtaining your local Governing Body's approval for signed and notarized submittal by the application deadline (Click on the hyperlink to the right in order to preview the submittal instructions for this document).
- 4-5. Draft and publish your public hearing notice in advance of the public hearing held during your local Governing Body's upcoming meeting (Click on the hyperlink to the right in order to preview the submittal instructions for this document).
- 4-6. As a recommended but optional activity, prepare to bring the Public Transportation Program Resolution and applicable attachments for consideration to your upcoming TAB meeting for feedback in advance of your local Governing Body's meeting and public hearing.

#### **Notes or Quick Tips**

- If you forget your User ID, Password, or PIN number, call the NCDOT Help Desk at (919) 707-7000 or 800-368-2778. Please let the Help Desk technician know that you are an external user for the Grants System. You will be asked to provide the security code that you entered on the security form.
- If you need help identifying which G-Codes to use, return to 2.2 Eligible Expenses.

- ► <u>Public Hearing Notice</u>
- ► Program Resolution

### **Urban STI Program**





STEP 5

# TAB Meeting & Governing Board Authorization

Pre-Application Phase Application Phase

Contracting & Compliance Phase

#### Steps to Success


- 5-1. Conduct your TAB Meeting (optional but recommended, see Step 4-6) and obtain TAB approvals towards forwarding the draft Public Transportation Program Resolution and applicable attachments to your local Governing Board.
- 5-2. Host a public hearing (as advertised through Step 4) and obtain approval of your draft Public Transportation Program Resolution and applicable attachments from your local Governing Board. The Program Resolution, Public Hearing Record, and Public Hearing Notice must all have notarized signatures (see note to the right for detailed instructions on preparing for and appropriately documenting your public hearing and obtaining your local Governing Body's necessary approvals).
- 5-3. Prepare the local Governing Board approval documentation as outlined below (click on the hyperlinks to the right in order to preview the submittal instructions for these documents) and place in the file folder you created in 4-1:
  - Public Hearing Notice
  - Public Hearing Affidavit
  - Program Resolution
  - Public Hearing Record
  - Public Hearing Outreach
  - Local Share Certification for Funding
  - Public Hearing Meeting Minutes
- 5-4. Continue on to Step 6; however, continue to prepare to submit a notarized copy of the Public Hearing Minutes to document comments made at the public hearing. You will be required to submit a notarized copy of your Public Hearing Minutes as soon as they are available and before your application can be approved.

#### **Notes or Quick Tips**

- Click <u>here</u> to see the requirement for TAB or Governing Board
- Click <u>here</u> for counties list that must publish a public hearing notice in English and other languages.

- ► <u>Public Hearing Notice</u>
- ► Public Hearing Affidavit
- ► Program Resolution
- ► Public Hearing Record
- Public Hearing Outreach
- Local Share Certification for Funding
- ► Public Hearing Meeting Minutes

### **Urban STI Program**





STEP 6

# Organizing Submittal Materials

Pre-Application
Phase

Application Phase

Contracting & Compliance Phase

#### Steps to Success


- 6-1. Gather the additional materials noted below (click on the hyperlinks to the right in order to preview the submittal instructions for these documents), and place each in the file folder you created in 4-1:
  - STI Urban State Match Request Form
  - Copy of TrAMS Application
  - Board of Transportation Agenda
  - Local Funding Commitment
  - UEI Annual Registration
- 6-2. Complete/gather the following documents as needed (see note to the right for further details on the requirements for these documents).
  - Facility Insurance Verification
  - Vehicle Purchase Orders
  - Feasibility Study (Facility Projects)
- 6-3. Zip your folder named "YourSystemName.FY26.Urban STI Application" in preparation for attachment to your Urban STI application submittal.

#### **Notes or Quick Tips**

- If your Public Hearing Meeting Minutes are draft and have not been approved by your local Governing Board, you may submit a draft copy of minutes with your application. If this is the case, you must submit an approved official copy of your minutes through EBS when they become available.
- Optional materials such as charts/graphs, route schedules, pictures, letter of support, marketing plan etc. can help illustrate your funding needs.
   Consider attaching any of these optional submittal materials to strengthen your application.

- ► Smartsheet Quick Reference Guide
- STI Urban State Match Request Form
- Local Funding Commitment
- ► <u>UEI Annual Registration</u>
- ► Facility Insurance Verification
- ► <u>Vehicle Purchase Orders</u>
- ► Feasibility Study (Facility Projects)

### **Urban STI Program**





STEP 7

EBS Application Submittal Pre-Applicatior Phase Application Phase

Contracting & Compliance Phase

#### Steps to Success

- 7-1. Access the EBS portal by using the URL <a href="https://www.ebs.nc.gov/irj/portal">https://www.ebs.nc.gov/irj/portal</a>. Enter your EBS User ID and Password, then click 'Log On' (see note to the right if you have trouble logging in). Access your FY26 Urban STI Application by clicking 'New Application' to access the search application pop-up. Click 'Search'. Select the 'P2026\_Urban STI'
- 7-2. Ensure all contact information is correctly entered into EBS so that, through subsequent steps, your agreement can be quickly and correctly routed for signatures (see note to the right).
- 7-3. In the online budget in your EBS application, submit budgeted numbers as approved by your board in Step 5. Complete the online budget in your EBS application (see note to the right for detailed EBS instructions). Click 'Check' to ensure you have completed all required fields. Click 'Save' to save your work.
- 7-4. Once you are satisfied with all of the entries in your EBS application and you require no further revisions, click 'Submit' in order to finalize your FY26 Urban STI EBS application. You will now need to prepare to submit required application attachments.
- 7-5. Click 'Grants Home'. Click 'Review Application'. Click 'Search'. Select your FY26 Urban STI Application. Click 'Attachment' from the toolbar. Click 'Browse' and then select 'Other'. Navigate to the location of the FY26 Urban STI Documents zipped folder that you created in Step 6 on your server and double-click to upload this zipped folder. Select 'Attach'. Click 'Grants Home' to start the workflow process. You have now completed the submittal of your FY26 Urban STI Application in EBS await further instructions from NCDOT or contact your RGS to continue on to Step 8.

#### Notes or Quick Tips

- If you forget your EBS User ID, Password, or PIN number, call the NCDOT Help Desk at (919) 707-7000 or 1-800-368-2778. Please let the Help Desk technician know that you are an external user for EBS. You will be asked to provide the security code that you entered on the security form.
- To ensure that the application approval and agreement is routed correctly for your organization's signatures, enter the contact information for (1) the main application contact (likely yourself); (2) the authorized official for signatures; and (3) the local clerk to your Governing Board who can attest the authorized signature. Contact Faye McCullen if there are any changes so that NCDOT's Authorized Official Database can be updated.
- Your Approved 'Proposed Project Funding' total should match the anticipated allocation amount identified in Step 1, whereas your federal, NCDOT, and local amounts should match the percentage of the expenditure type you have chosen as identified in Part 1.2.2.1
- Click <u>here</u> for the FY26 Urban STI EBS PDF budget application form

## **Urban STI Program**





STEP 8

# Federal and State Certifications & Assurances

Pre-Application Phase

Application Phase

Contracting & Compliance Phase

#### Steps to Success

- 8-1. Await an email from IMD with the following attached documents (typically these will arrive after the first of the year):
  - Federal Certifications and Assurances
  - Applicant and Attorney Affirmations
  - Certifications and Restrictions on Lobbying
  - Special Section 5333(b) Warranty
  - Certification of Equivalent Service (if applicable)
- 8-2. Present all documentation to the local governing board for approval within 90 days.
- 8-3. Upload the documents to EBS.


#### **Notes or Quick Tips**

■ If your organization has a vehicle fleet you will need to submit "Certification of Equivalent Service" if either (a) you are purchasing a non-lift equipped vehicle, or (b) your fleet includes at least one (1) non-lift equipped vehicle.

#### Resources and Links

► Certifications and Assurances

### **Urban STI Program**





STEP 9

# **Electronic Agreement Signature**


Pre-Application Phase Application Phase Contracting & Compliance Phase

#### Steps to Success

- 9-1. Access your draft agreement by awaiting an email notification from DocuSign; the agreement will come to you for electronic signature only after NCDOT's BOT has approved a program of projects and NCDOT leadership has reviewed a draft agreement. (See note to the right if your organization's legal counsel rejects use of NCDOT's DocuSign). NOTE OF CAUTION: If you apply for multiple funding sources from NCDOT, you will receive multiple different contracts that each need to be signed in order to receive a notice to proceed (NTP) to expend funds. For FY26 Urban STI funds, check that you have received and duly process the FY26 Urban STI agreement for your organization.
- 9-2. A signatory authority from your organization must electronically sign the agreement using DocuSign as instructed in the email from DocuSign referenced in 9-1. This signature must also be attested by your local Governing Board's clerk. After the signature has been electronically submitted, it will automatically be routed for further NCDOT signatures.
- 9-3. The application will now be reviewed by NCDOT again prior to final approval of the agreement. After approval, an email notification from DocuSign will be sent to you. This email will contain a finalized Agreement ID along with the agreement.

#### **Notes or Quick Tips**

Does your organization have issues with NCDOT's DocuSign process? If so, contact the NCDOT Accounting Specialist assigned to your organization (their name and contact information can be found in the email you received from DocuSign). **Urban STI Program** 





STEP 10

**Prepare Workplan to Ensure Grant Agreement Compliance** 

Pre-Application
Phase

Application Phase Contracting & Compliance Phase

## Steps to Success

10-1. If Urban STI is your only NCDOT Public Transportation Grant Application for FY26, you may skip ahead to Step 11.

# **Urban STI Program**





# STEP 11

# **Expend Grant Funds**

Pre-Application
Phase

Application Phase Contracting & Compliance Phase


## Steps to Success

- 11-1. After receipt of your approved executed agreement through DocuSign (9-3), expend grant funds according to approved budget and agreement.
- 11-2. Follow your updated internal organizational workplan to ensure grant agreement compliance and to prepare for NCDOT program auditing.

## **Notes or Quick Tips**

■ Do NOT expend funds without a signed agreement (see Step 9-3) and explicit approval from NCDOT.

# **Urban STI Program**



Pre-Application

Application Phase Contracting & Compliance Phase

# Aug

# STEP 12

### **Submit Claims**

## Steps to Success

- 12-1. Access the EBS portal by using the URL <a href="https://www.ebs.nc.gov/irj/portal">https://www.ebs.nc.gov/irj/portal</a>. Enter your EBS User ID and Password, then click 'Log On' (see note to the right if you have trouble logging in).
- 12-2. Click 'PTD Claim' to access 'Request for Reimbursement' page. Click 'Create' button to submit a new claim.
- 12-3. Complete the blank items in the Claim Form to include: the invoice number, date prepared, invoice period, final invoice (yes or no), DBE/ MBE/WBE information, Expenses, and Revenue and Other Sources for Local Share Amount, Click 'Save'.
- 12-4. Prepare all required claim attachments correctly (See note to the right for detailed instructions on submittal of claim attachments). Attach all claim documents on "Attachment and Submit" tab by clicking '+' on 'Attachments' panel.
- 12-5. Click the check box beside "The information supplied in this claim is true to the best of my knowledge, and conforms with the terms and conditions of this agreement."
- 12-6. Click 'Check' to validate all entries. Click 'Submit'.
- 12-7. The required Project Progress Report will be submitted as part of the claim process in EBS. This report is now an automated action within each claim, noting information, included but limited to, the status of project milestones and anticipated dates for completion.


## **Notes or Quick Tips**

- If you forget your EBS User ID, Password, or PIN number, call the NCDOT Help Desk at (919) 707-7000 or 1-800-368-2778. Please let the Help Desk technician know that you are an external user for EBS. You will be asked to provide the security code that you entered on the security form.
- Click <u>here</u> for detailed instructions on the preparation of documentation (attachments) for your claims.
- Do NOT expend funds without a signed agreement (see Step 9-3) and explicit approval from NCDOT.

#### Resources and Links

► <u>Fiori Training Material - How to submit a claim in</u> the Grant Management System

# **Rural STI Program**



Pre-Application Phase

Application
Phase

Contracting & Compliance Phase

Apr

# STEP 1

Pre-Application Registration Form

### Steps to Success



If you have submitted this Pre-Application Registration Form for any other FY26 application you can skip directly to Step 4.

- 1-1. Access the FY26 Unified Grant Application Pre-Application Registration Form by clicking <a href="here">here</a>.
- 1-2. Complete all the required fields in the form and hit submit in order to be registered as a pre-applicant for FY26. If you have any trouble accessing this form, contact your RGS (see note to the right if you need assistance identifying contact information for your RGS).
- 1-3. Await an email from NCDOT with the subject line "FY26 Unified Grant Application Pre-Application Registration". This email will contain three key pieces of information:
  - (1) Confirmation of your registration as a pre-applicant.
  - (2) Contact information for your assigned RGS who will also be cc'd on the email.
  - (3) A hyperlink to a customized FY26 Application Submission Workspace assigned specifically to your organization. Note that this hyperlink is specifically customized to your organization and will allow you to upload information and documents specifically to your organization's digital file. Your FY26 Application Submission Workspace will include instructions for all of your required submittals.

## **Notes or Quick Tips**

- If you cannot complete the Pre-Application by the due date, June 3, 2024, you can request a deadline exemption by providing the details (e.g. documents need approval from the board of commissioners) in the Part 3 of the Pre-Application Registration Form. Your RGS will inform you whether you are approved for the exemption or not.
- If you are not the only contact who will be uploading documents for the Pre-Application, you can and should note this in the Pre-Application Registration form.
- New Applicants who want to apply for a funding program must receive a favorable pre-award audit.

- ► <u>FY26 Unified Grant Application Pre-Application</u> Registration Form
- ► Regional Grant Specialist Contact Information

# **Rural STI Program**



May S

STEP 2

**Gathering Pre-Application Materials** 

Pre-Application Phase

pplication
Phase

Contracting & Compliance Phase

## Steps to Success

- 2-1. On <u>UGA webpage</u> you will find the link to the Mater Document zipped folder. This zipped folder contains templates for the required FY26 Unified Grant Application Pre-Application Documents.
- 2-2. Create a file folder on your server named "YOURSYSTEMNAME FY26 Unified Grant Application Pre-Application Documents".
- 2-3. Click on each of the hyperlinks to the right in order to preview the submittal instructions for each document/set of documents for your FY26 Unified Grant Application Pre-Application Documents submittal. Prepare documents for each as instructed.
- 2-4. Save each document prepared as described in Step 2-3 in the folder created in Step 2-2.
  - Transportation Advisory Board Composition
  - Conflict of Interest Policy
  - UEI Annual Registration
- 2-5. Ensure you submitted the following information through the FY26 Pre-Application Materials Smartsheet form using this <u>link</u>. You will receive emails with prepopulated PDF forms from your RGS for signature.
  - DBE Certification Form
  - Equal Employment Opportunity (EEO) Form
  - Title VI Certification
  - Delegation of Authority
  - Anticipated DBE/MBE/WBE/HUB Vendor Award
- 2-6. If you are a non-profit, click here to identify the list of documents that are additionally required for you to save in this folder.

## **Notes or Quick Tips**

 Unless otherwise noted, Pre-Application
 Documents are not archived from prior annual submittals and must be submitted annually.

- ► Requirement for TAB or Governing Board
- ► <u>Transportation Advisory Board Composition List Instructions</u>
- ► Conflict of Interest Policy Instructions
- ► <u>UEI Annual Registration Instructions</u>
- ▶ DBE Certification Form Instructions
- ► Equal Employment Opportunity (EEO) Form
- ► Title VI Certification Instructions
- ► <u>Delegation of Authority Form Instructions</u>
- ► Anticipated DBE/MBE/WBE/HUB Vendor Award Instructions
- ► Non-Profit Additional Required Submittals

# **Rural STI Program**



Pre-Application Phase

Application
Phase

Contracting & Compliance Phase



STEP 3

Pre-Application **Submittal** 

#### Steps to Success


- 3-1. Upload all documents as instructed on your customized FY26 Application Submission Workspace. IMD will be notified each time you upload a new or revised document and will provide comments if any changes are required through your customized FY26 Application Submission Workspace. (see Resources and Links to the right if you need assistance uploading documents to a Smartsheet grid).
- 3-2. You have now completed the submittal of your FY26 Unified Grant Application Pre-Application—await further instructions from your RGS with a Pre-Application Approval Letter.

## **Notes or Quick Tips**

■ If you need to make any changes on your FY26 Unified Grant Application Pre-Application document submittals you can make revisions directly in your FY26 Application Submission Workspace by clicking the direct link to your FY26 Application Submission Workspace from the email received in Step 1-3.

- ► Regional Grant Specialist Contact Information
- ► Smartsheet Quick Reference Guide

# **Rural STI Program**





STEP 4

# Coordination for Application Development

Pre-Application Phase Application Phase

Contracting & Compliance Phase

## Steps to Success


- 4-1. Create a file folder on your server named "YourSystemName.FY26.Rural STI Application"
- 4-2. Check to confirm that you have the required EBS Access. Access the EBS portal by using the URL <a href="https://www.ebs.nc.gov/irj/portal">https://www.ebs.nc.gov/irj/portal</a>. Enter your EBS User ID and Password, then click 'Log On' (see note to the right if you have trouble logging in).
- 4-3. Coordinate with your RGS to identify applicable project submittals for FY26 as noted in the STIP. Use this information to identify your desired Rural STI expenditures by G-Code and applicable local, state, and federal match allocations (see Part 1.2.2.1 for additional assistance).
- 4-4. Draft the Public Transportation Program Resolution and applicable attachments towards obtaining your local Governing Body's approval for signed and notarized submittal by the application deadline (Click on the hyperlink to the right in order to preview the submittal instructions for this document).
- 4-5. Draft and publish your public hearing notice in advance of the public hearing held during your local Governing Body's upcoming meeting (Click on the hyperlink to the right in order to preview the submittal instructions for this document).
- 4-6. As a recommended but optional activity, prepare to bring the Public Transportation Program Resolution and applicable attachments for consideration to your upcoming TAB meeting for feedback in advance of your local Governing Body's meeting and public hearing.

## **Notes or Quick Tips**

- If you forget your User ID, Password, or PIN number, call the NCDOT Help Desk at (919) 707-7000 or 800-368-2778. Please let the Help Desk technician know that you are an external user for the Grants System. You will be asked to provide the security code that you entered on the security form.
- If you need help identifying which G-Codes to use, return to 2.2 Eligible Expenses.

- ► <u>Public Hearing Notice</u>
- ► Program Resolution

# **Rural STI Program**





STEP 5

# TAB Meeting & Governing Board Authorization

Pre-Application Phase

Application Phase

Contracting & Compliance Phase

## Steps to Success


- 5-1. Conduct your TAB Meeting (optional but recommended, see Step 4-6) and obtain TAB approvals towards forwarding the draft Public Transportation Program Resolution and applicable attachments to your local Governing Board.
- 5-2. Host a public hearing (as advertised through Step 4) and obtain approval of your draft Public Transportation Program Resolution and applicable attachments from your local Governing Board. The Program Resolution, Public Hearing Record, and Public Hearing Notice must all have notarized signatures (see note to the right for detailed instructions on preparing for and appropriately documenting your public hearing and obtaining your local Governing Body's necessary approvals).
- 5-3. Prepare the local Governing Board approval documentation as outlined below (click on the hyperlinks to the right in order to preview the submittal instructions for these documents) and place in the file folder you created in 4-1:
  - Public Hearing Notice
  - Public Hearing Affidavit
  - Program Resolution
  - Public Hearing Record
  - Public Hearing Outreach
  - Local Share Certification for Funding
  - Public Hearing Meeting Minutes
- 5-4. Continue on to Step 6; however, continue to prepare to submit a notarized copy of the Public Hearing Minutes to document comments made at the public hearing. You will be required to submit a notarized copy of your Public Hearing Minutes as soon as they are available and before your application can be approved.

## **Notes or Quick Tips**

- Click <u>here</u> to see the requirement for TAB or Governing Board
- Click <u>here</u> for counties list that must publish a public hearing notice in English and other languages.

- ► <u>Public Hearing Notice</u>
- ► Public Hearing Affidavit
- ► Program Resolution
- Public Hearing Record
- ► Public Hearing Outreach
- Local Share Certification for Funding
- ► Public Hearing Meeting Minutes

# **Rural STI Program**





STEP 6

## Organizing Submittal Materials

Pre-Application Phase

Application Phase

Contracting & Compliance Phase

### Steps to Success


- 6-1. Review your Pre-Application Approval Letter received in Step 3. Gather additional materials noted in the letter as required for your FY26 Rural STI Application and place in the file folder you created in 4-1.
- 6-2. Gather the additional materials noted below (click on the hyperlinks to the right in order to preview the submittal instructions for these documents), and place each in the file folder you created in 4-1:
  - Rural STI State Match Request Form
  - 5311 Designee Certification Form
- 6-3. Upload all documents as instructed to your customized FY26 Application Submission Workspace.

## **Notes or Quick Tips**

If your Public Hearing Meeting Minutes are draft and have not been approved by your local Governing Board, you may submit a draft copy of minutes with your application. If this is the case, you must submit an approved official copy of your minutes through EBS when they become available.

- ► Smartsheet Quick Reference Guide
- ► Rural STI State Match Request Form
- ► <u>5311 Designee Certification Form</u>

# **Rural STI Program**





STEP 7

EBS Application Submittal Pre-Application Phase Application Phase

Contracting & Compliance Phase

### Steps to Success

- 7-1. Access the EBS portal by using the URL <a href="https://www.ebs.nc.gov/irj/portal">https://www.ebs.nc.gov/irj/portal</a>. Enter your EBS User ID and Password, then click 'Log On' (see note to the right if you have trouble logging in). Access your FY26 Rural STI Application by clicking 'New Application' to access the search application pop-up. Click 'Search'. Select the 'P2026\_Rural STI'
- 7-2. Ensure all contact information is correctly entered into EBS so that, through subsequent steps, your agreement can be quickly and correctly routed for signatures (see note to the right).
- 7-3. In the online budget in your EBS application, submit budgeted numbers as approved by your board in Step 5. Complete the online budget in your EBS application (see note to the right for detailed EBS instructions). Click 'Check' to ensure you have completed all required fields. Click 'Save' to save your work.
- 7-4. Once you are satisfied with all of the entries in your EBS application and you require no further revisions, click 'Submit' in order to finalize your FY26 Rural STI EBS application. Await further instructions from NCDOT or contact your RGS to continue on to Step 8.




You no longer need to attach documents from Step 6 to the EBS portal. Your RGS will review the documents through Application Submission Workspace.

## **Notes or Quick Tips**

- If you forget your EBS User ID, Password, or PIN number, call the NCDOT Help Desk at (919) 707-7000 or 1-800-368-2778. Please let the Help Desk technician know that you are an external user for EBS. You will be asked to provide the security code that you entered on the security form.
- To ensure that the application approval and agreement is routed correctly for your organization's signatures, enter the contact information for (1) the main application contact (likely yourself); (2) the authorized official for signatures; and (3) the local clerk to your Governing Board who can attest the authorized signature. Contact Faye McCullen if there are any changes so that NCDOT's Authorized Official Database can be updated.
- Your Approved 'Proposed Project Funding' total should match the anticipated allocation amount identified in Step 4, whereas your federal, NCDOT, and local amounts should match the percentage of the expenditure type you have chosen as identified in Part 1.2.2.1
- Click <u>here</u> for the FY26 Rural STI EBS PDF budget application form

# **Rural STI Program**





STEP 8

# Federal and State Certifications & Assurances

Pre-Application Phase Application Phase Contracting & Compliance Phase

## Steps to Success

- 8-1. Await an email from IMD with the following attached documents (typically these will arrive after the first of the year):
  - Federal Certifications and Assurances
  - Applicant and Attorney Affirmations
  - Certifications and Restrictions on Lobbying
  - Special Section 5333(b) Warranty
  - Certification of Equivalent Service (if applicable)
- 8-2. Present all documentation to the local governing board for approval within 90 days.
- 8-3. Upload the documents to FY26 Application Submission Workspace.


## **Notes or Quick Tips**

If your organization has a vehicle fleet you will need to submit "Certification of Equivalent Service" if either (a) you are purchasing a non-lift equipped vehicle, or (b) your fleet includes at least one (1) non-lift equipped vehicle.

#### Resources and Links

► Certifications and Assurances

# **Rural STI Program**





STEP 9

**Electronic Agreement Signature** 

Pre-Application Phase

Application Phase Contracting & Compliance Phase

## Steps to Success

- 9-1. Verify that the Delegation of Authority (DoA) form submitted in Step 2 is updated with the correct contact. If not, revise. (see Resources and Links to the right for access to the DoA Smartsheet form).
- 9-2. Access your draft agreement by awaiting an email notification from DocuSign; the agreement will come to you for electronic signature only after NCDOT's BOT has approved a program of projects and NCDOT leadership has reviewed a draft agreement. (See note to the right if your organization's legal counsel rejects use of NCDOT's DocuSign). NOTE OF CAUTION: If you apply for multiple funding sources from NCDOT, you will receive multiple different contracts that each need to be signed in order to receive a notice to proceed (NTP) to expend funds. For FY26 Rural STI funds, check that you have received and duly process the FY26 Rural STI agreement for your organization.
- 9-3. A signatory authority from your organization must electronically sign the agreement using DocuSign as instructed in the email from DocuSign referenced in 9-2. This signature must also be attested by your local Governing Board's clerk. After the signature has been electronically submitted, it will automatically be routed for further NCDOT signatures.
- 9-4. The application will now be reviewed by NCDOT again prior to final approval of the agreement. After approval, an email notification from DocuSign will be sent to you. This email will contain a finalized Agreement ID along with the agreement.


## **Notes or Quick Tips**

Does your organization have issues with NCDOT's DocuSign process? If so, contact the NCDOT Accounting Specialist assigned to your organization (their name and contact information can be found in the email you received from DocuSign).

#### Resources and Links

► <u>Delegation of Authority Form Instructions</u>

# **Rural STI Program**





# STEP 10

# **Prepare Workplan to Ensure Grant Agreement Compliance**

Pre-Applicatior Phase Application Phase Contracting & Compliance Phase

## Steps to Success


- 10-1. After receipt of your approved executed agreement through DocuSign (9-4), complete the activities below to prepare for program auditing before expenditure of any grant funds. Completion of the activities outlined in Step 10 will include a review and potentially a revision to your internal organizational workplan.
- 10-2. Implement automated scheduling software or ensure your existing automated scheduling software is in compliance with state requirements.
- 10-3. Update EAM (formerly known as AssetWorks) and implement a workplan to ensure 80% or greater continued compliance.
- 10-4. Implement a workplan to ensure invoices are submitted on a monthly or quarterly basis.
- 10-5. Prepare for grant oversight by IMD. Refer to the Business Guide for additional information. (see Resources and Links to the right)
- 10-6. Review procurement guidance to ensure all procurement processes follow state and federal standards (see note to the right).
- 10-7. Review your Safety and Security Plan. Identify your Safety Officer and Accountable Executive and ensure they are prepared to lead Safety and Security activities as outlined in your Safety and Security Plan.
- 10-8. Ensure compliance with Federal Drug & Alcohol Testing Requirements.

## **Notes or Quick Tips**

- Do NOT expend funds without a signed agreement (see Step 9-4) and explicit approval from NCDOT.
- Procurement and third party contracting activities are primarily the responsibility of the sub-recipient and must be completed according to federal and state guidelines. All procurements >\$10,000 must be reviewed and approved by NCDOT's procurement section in order to be eligible for reimbursement.

- ► NCDOT Business Guide
- ► Procurement Guidance

# **Rural STI Program**





STEP 11

# **Expend Grant Funds**

Pre-Application
Phase

Application Phase Contracting & Compliance Phase

## Steps to Success

- 11-1. After receipt of your approved executed agreement through DocuSign (9-4), and preparation of your internal organizational workplan through Step 10, expend grant funds according to approved budget and agreement.
- 11-2. Follow your updated internal organizational workplan to ensure grant agreement compliance and to prepare for NCDOT program auditing.

## **Notes or Quick Tips**

■ Do NOT expend funds without a signed agreement (see Step 9-4) and explicit approval from NCDOT.

# **Rural STI Program**



STEP 12

**Submit Claims** 

Pre-Application
Phase

Application Phase Contracting & Compliance Phase

## Steps to Success

- 12-1. Access the EBS portal by using the URL <a href="https://www.ebs.nc.gov/irj/portal">https://www.ebs.nc.gov/irj/portal</a>. Enter your EBS User ID and Password, then click 'Log On' (see note to the right if you have trouble logging in).
- 12-2. Click 'PTD Claim' to access 'Request for Reimbursement' page. Click 'Create' button to submit a new claim.
- 12-3. Complete the blank items in the Claim Form to include: the invoice number, date prepared, invoice period, final invoice (yes or no), DBE/ MBE/WBE information, Expenses, and Revenue and Other Sources for Local Share Amount, Click 'Save'.
- 12-4. Prepare all required claim attachments correctly (See note to the right for detailed instructions on submittal of claim attachments). Attach all claim documents on "Attachment and Submit" tab by clicking '+' on 'Attachments' panel.
- 12-5. Click the check box beside "The information supplied in this claim is true to the best of my knowledge, and conforms with the terms and conditions of this agreement."
- 12-6. Click 'Check' to validate all entries. Click 'Submit'.
- 12-7. The required Project Progress Report will be submitted as part of the claim process in EBS. This report is now an automated action within each claim, noting information, included but limited to, the status of project milestones and anticipated dates for completion.


## **Notes or Quick Tips**

- If you forget your EBS User ID, Password, or PIN number, call the NCDOT Help Desk at (919) 707-7000 or 1-800-368-2778. Please let the Help Desk technician know that you are an external user for EBS. You will be asked to provide the security code that you entered on the security form.
- Click <u>here</u> for detailed instructions on the preparation of documentation (attachments) for your claims.
- Do NOT expend funds without a signed agreement (see Step 9-4) and explicit approval from NCDOT.

#### Resources and Links

► Fiori Training Material - How to submit a claim in the Grant Management System

# **Combined Capital Program**



Pre-Application
Phase

Application Phase Contracting & Compliance Phase

## Apr

# STEP 1

Pre-Application Registration Form

### Steps to Success



If you have submitted this Pre-Application Registration Form for any other FY26 application you can skip directly to Step 4.

- 1-1. Access the FY26 Unified Grant Application Pre-Application Registration Form by clicking <a href="here">here</a>.
- 1-2. Complete all the required fields in the form and hit submit in order to be registered as a pre-applicant for FY26. If you have any trouble accessing this form, contact your RGS (see note to the right if you need assistance identifying contact information for your RGS).
- 1-3. Await an email from NCDOT with the subject line "FY26 Unified Grant Application Pre-Application Registration". This email will contain three key pieces of information:
  - (1) Confirmation of your registration as a pre-applicant.
  - (2) Contact information for your assigned RGS who will also be cc'd on the email.
  - (3) A hyperlink to a customized FY26 Application Submission Workspace assigned specifically to your organization. Note that this hyperlink is specifically customized to your organization and will allow you to upload information and documents specifically to your organization's digital file. Your FY26 Application Submission Workspace will include instructions for all of your required submittals.

## **Notes or Quick Tips**

- If you cannot complete the Pre-Application by the due date, June 3, 2024, you can request a deadline exemption by providing the details (e.g. documents need approval from the board of commissioners) in the Part 3 of the Pre-Application Registration Form. Your RGS will inform you whether you are approved for the exemption or not.
- If you are not the only contact who will be uploading documents for the Pre-Application, you can and should note this in the Pre-Application Registration form.
- New Applicants who want to apply for a funding program must receive a favorable pre-award audit.

- ► FY26 Unified Grant Application Pre-Application Registration Form
- ► Regional Grant Specialist Contact Information

# **Combined Capital Program**



STEP 2

# **Gathering Pre-Application Materials**

Pre-Application Phase

Application Phase Contracting & Compliance Phase

## Steps to Success


- 2-1. On <u>UGA webpage</u> you will find the link to the Mater Document zipped folder. This zipped folder contains templates for the required FY26 Unified Grant Application Pre-Application Documents.
- 2-2. Create a file folder on your server named "YOURSYSTEMNAME FY26 Unified Grant Application Pre-Application Documents".
- 2-3. Click on each of the hyperlinks to the right in order to preview the submittal instructions for each document/set of documents for your FY26 Unified Grant Application Pre-Application Documents submittal. Prepare documents for each as instructed.
- 2-4. Save each document prepared as described in Step 2-3 in the folder created in Step 2-2.
  - Transportation Advisory Board Composition
  - Conflict of Interest Policy
  - UEI Annual Registration
- 2-5. Ensure you submitted the following information through the FY26 Pre-Application Materials Smartsheet using this <u>link</u>. You will receive emails with prepopulated PDF forms from your RGS for signature.
  - DBE Certification Form
  - Equal Employment Opportunity (EEO) Form
  - Title VI Certification
  - Delegation of Authority
  - Anticipated DBE/MBE/WBE/HUB Vendor Award
- 2-6. If you are a non-profit, click here to identify the list of documents that are additionally required for you to save in this folder.

## **Notes or Quick Tips**

 Unless otherwise noted, Pre-Application
 Documents are not archived from prior annual submittals and must be submitted annually.

- ► Requirement for TAB or Governing Board
- ► <u>Transportation Advisory Board Composition List Instructions</u>
- ► Conflict of Interest Policy Instructions
- ► UEI Annual Registration Instructions
- ▶ DBE Certification Form Instructions
- Equal Employment Opportunity (EEO) Form
- ► <u>Title VI Certification Instructions</u>
- ► <u>Delegation of Authority Form Instructions</u>
- ► Anticipated DBE/MBE/WBE/HUB Vendor Award Instructions
- ► Non-Profit Additional Required Submittals

# **Combined Capital Program**



May

STEP 3

Pre-Application Submittal

ation

## **Steps to Success**

- 3-1. Upload all documents as instructed on your customized FY26 Application Submission Workspace. IMD will be notified each time you upload a new or revised document and will provide comments if any changes are required through your customized FY26 Application Submission Workspace. (see Resources and Links to the right if you need assistance uploading documents to a Smartsheet grid).
- 3-2. You have now completed the submittal of your FY26 Unified Grant Application Pre-Application—await further instructions from your RGS with a Pre-Application Approval Letter.

Pre-Application Phase


Application Phase Contracting & Compliance Phase

## **Notes or Quick Tips**

■ If you need to make any changes on your
FY26 Unified Grant Application Pre-Application
document submittals you can make revisions
directly in your FY26 Application Submission
Workspace by clicking the direct link to your FY26
Application Submission Workspace from the email received in Step 1-3.

- ► Regional Grant Specialist Contact Information
- ► Smartsheet Quick Reference Guide

# **Combined Capital Program**





STEP 4

# Coordination for Application Development

Pre-Application
Phase

Application Phase

Contracting & Compliance Phase

## Steps to Success

- 4-1. Create a file folder on your server named "YourSystemName.FY26.Combined Capital Application"
- 4-2. Check to confirm that you have the required EBS Access. Access the EBS portal by using the URL <a href="https://www.ebs.nc.gov/irj/portal">https://www.ebs.nc.gov/irj/portal</a>. Enter your EBS User ID and Password, then click 'Log On' (see note to the right if you have trouble logging in).
- 4-3. Identify all of your organization's FY26 capital needs. This should include all eligible desired vehicle replacement requests (see note to the right) in addition to all of your other FY26 capital needs. Use this information to identify your desired Combined Capital expenditures by G-Code and applicable local, state, and federal match allocations (see Part 1.2.2.1 for additional assistance).
- 4-4. Draft the Public Transportation Program Resolution and applicable attachments towards obtaining your local Governing Body's approval for signed and notarized submittal by the application deadline (Click on the hyperlink to the right in order to preview the submittal instructions for this document).
- 4-5. Draft and publish your public hearing notice in advance of the public hearing held during your local Governing Body's upcoming meeting (Click on the hyperlink to the right in order to preview the submittal instructions for this document).
- 4-6. As a recommended but optional activity, prepare to bring the Public Transportation Program Resolution and applicable attachments for consideration to your upcoming TAB meeting for feedback in advance of your local Governing Body's meeting and public hearing.

## **Notes or Quick Tips**

- If you forget your User ID, Password, or PIN number, call the NCDOT Help Desk at (919) 707-7000 or 800-368-2778. Please let the Help Desk technician know that you are an external user for the Grants System. You will be asked to provide the security code that you entered on the security form.
- If you need help identifying which G-Codes to use, return to 2.2 Eligible Expenses.
- Replacement vehicle list won't be available in EBS until mid-to-late July.

- ► <u>Public Hearing Notice</u>
- Program Resolution





STEP 5

# TAB Meeting & Governing Board Authorization

Pre-Application Phase

Application Phase

Contracting & Compliance Phase

## Steps to Success

- 5-1. Conduct your TAB Meeting (optional but recommended, see Step 4-6) and obtain TAB approvals towards forwarding the draft Public Transportation Program Resolution and applicable attachments to your local Governing Board.
- 5-2. Host a public hearing (as advertised through Step 4) and obtain approval of your draft Public Transportation Program Resolution and applicable attachments from your local Governing Board. The Program Resolution, Public Hearing Record, and Public Hearing Notice must all have notarized signatures (see note to the right for detailed instructions on preparing for and appropriately documenting your public hearing and obtaining your local Governing Body's necessary approvals).
- 5-3. Prepare the local Governing Board approval documentation as outlined below (click on the hyperlinks to the right in order to preview the submittal instructions for these documents) and place in the file folder you created in 4-1:
  - Public Hearing Notice
  - Public Hearing Affidavit
  - Program Resolution
  - Public Hearing Record
  - Public Hearing Outreach
  - Local Share Certification for Funding
  - Public Hearing Meeting Minutes
- 5-4. Continue on to Step 6; however, continue to prepare to submit a notarized copy of the Public Hearing Minutes to document comments made at the public hearing. You will be required to submit a notarized copy of your Public Hearing Minutes as soon as they are available and before your application can be approved.

## **Notes or Quick Tips**

- Click <u>here</u> to see the requirement for TAB or Governing Board
- Click <u>here</u> for counties list that must publish a public hearing notice in English and other languages.

- ► <u>Public Hearing Notice</u>
- ► Public Hearing Affidavit
- ► Program Resolution
- ► Public Hearing Record
- Public Hearing Outreach
- Local Share Certification for Funding
- ► Public Hearing Meeting Minutes

# **Combined Capital Program**





STEP 6

# Organizing Submittal Materials

Pre-Application Phase Application Phase

Contracting & Compliance Phase

### Steps to Success

- 6-1. Review your Pre-Application Approval Letter received in Step 3. Gather additional materials noted in the letter as required for your FY26 Combined Capital Application, label 3a 3z (as needed), and place in the file folder you created in 4-1.
- 6-2. Gather the additional materials noted below (click on the hyperlinks to the right in order to preview the submittal instructions for these documents), and place each in the file folder you created in 4-1:
  - Combined Capital Application
- 6-3. Complete/gather the following documents as needed (see note to the right for further details on the requirements for these documents).
  - Fleet Replacement Plan
  - Estimate(s) or Proposal(s)
  - Other optional materials (see note to the right)
- 6-4. Upload all documents as instructed to your customized FY26 Application Submission Workspace.

## **Notes or Quick Tips**

- If your Public Hearing Meeting Minutes are draft and have not been approved by your local Governing Board, you may submit a draft copy of minutes with your application. If this is the case, you must submit an approved official copy of your minutes through EBS when they become available.
- Optional materials such as charts/graphs, route schedules, pictures, etc. can help illustrate your funding needs. Consider attaching any of these optional submittal materials to strengthen your application.

- ► Smartsheet Quick Reference Guide
- ► Combined Capital Application
- ► Fleet Replacement Plan
- ► Estimate(s) or Proposal(s)

# **Combined Capital Program**





STEP 7

**EBS Application Submittal** 

Pre-Application Phase Application Phase

Contracting & Compliance Phase

### Steps to Success

- 7-1. Access the EBS portal by using the URL <a href="https://www.ebs.nc.gov/irj/portal">https://www.ebs.nc.gov/irj/portal</a>. Enter your EBS User ID and Password, then click 'Log On' (see note to the right if you have trouble logging in). Access your FY26 Combined Capital Application by clicking 'New Application' to access the search application pop-up. Click 'Search'. Select the 'P2026\_Combined Capital'
- 7-2. Ensure all contact information is correctly entered into EBS so that, through subsequent steps, your agreement can be quickly and correctly routed for signatures (see note to the right).
- 7-3. In the online budget in your EBS application, submit budgeted numbers as approved by your board in Step 5. Complete the online budget in your EBS application (see note to the right for detailed EBS instructions). Click 'Check' to ensure you have completed all required fields. Click 'Save' to save your work.
- 7-4. Once you are satisfied with all of the entries in your EBS application and you require no further revisions, click 'Submit' in order to finalize your FY26 Combined Capital EBS application. Await further instructions from NCDOT or contact your RGS to continue on to Step 8.




You no longer need to attach documents from Step 6 to the EBS portal. Your RGS will review the documents through Application Submission Workspace.

## **Notes or Quick Tips**

- If you forget your EBS User ID, Password, or PIN number, call the NCDOT Help Desk at (919) 707-7000 or 1-800-368-2778. Please let the Help Desk technician know that you are an external user for EBS. You will be asked to provide the security code that you entered on the security form.
- To ensure that the application approval and agreement is routed correctly for your organization's signatures, enter the contact information for (1) the main application contact (likely yourself); (2) the authorized official for signatures; and (3) the local clerk to your Governing Board who can attest the authorized signature. Contact Faye McCullen if there are any changes so that NCDOT's Authorized Official Database can be updated.
- Your Approved 'Proposed Project Funding' total should match the anticipated allocation amount identified in Step 4, whereas your federal, NCDOT, and local amounts should match the percentage of the expenditure type you have chosen as identified in Part 1.2.2.1
- Click <u>here</u> for the FY26 Combined Capital EBS PDF budget application form
- Replacement vehicle list won't be available in EBS until mid-to-late July.

# **Combined Capital Program**





STEP 8

# Federal and State Certifications & Assurances

Pre-Application Phase Application Phase

Contracting & Compliance Phase

## Steps to Success

- 8-1. Await an email from IMD with the following attached documents (typically these will arrive after the first of the year):
  - Federal Certifications and Assurances
  - Applicant and Attorney Affirmations
  - Certifications and Restrictions on Lobbying
  - Special Section 5333(b) Warranty
  - Certification of Equivalent Service (if applicable)
- 8-2. Present all documentation to the local governing board for approval within 90 days.
- 8-3. Upload the documents to FY26 Application Submission Workspace.

## **Notes or Quick Tips**

If your organization has a vehicle fleet you will need to submit "Certification of Equivalent Service" if either (a) you are purchasing a non-lift equipped vehicle, or (b) your fleet includes at least one (1) non-lift equipped vehicle.

#### Resources and Links

► Certifications and Assurances





STEP 9

**Electronic Agreement Signature** 

Pre-Application
Phase

Application Phase Contracting & Compliance Phase

## Steps to Success


- 9-1. Verify that the Delegation of Authority (DoA) form submitted in Step 2 is updated with the correct contact. If not, revise. (see Resources and Links to the right for access to the DoA Smartsheet form).
- 9-2. Access your draft agreement by awaiting an email notification from DocuSign; the agreement will come to you for electronic signature only after NCDOT's BOT has approved a program of projects and NCDOT leadership has reviewed a draft agreement. (See note to the right if your organization's legal counsel rejects use of NCDOT's DocuSign). NOTE OF CAUTION: If you apply for multiple funding sources from NCDOT, you will receive multiple different contracts that each need to be signed in order to receive a notice to proceed (NTP) to expend funds. For FY26 Combined Capital funds, check that you have received and duly process the FY26 Combined Capital agreement for your organization.
- 9-3. A signatory authority from your organization must electronically sign the agreement using DocuSign as instructed in the email from DocuSign referenced in 9-2. This signature must also be attested by your local Governing Board's clerk. After the signature has been electronically submitted, it will automatically be routed for further NCDOT signatures.
- 9-4. The application will now be reviewed by NCDOT again prior to final approval of the agreement. After approval, an email notification from DocuSign will be sent to you. This email will contain a finalized Agreement ID along with the agreement.

## **Notes or Quick Tips**

Does your organization have issues with NCDOT's DocuSign process? If so, contact the NCDOT Accounting Specialist assigned to your organization (their name and contact information can be found in the email you received from DocuSign).

#### Resources and Links

► <u>Delegation of Authority Form Instructions</u>





STEP 10

# **Prepare Workplan to Ensure Grant Agreement Compliance**

Pre-Application
Phase

Application Phase Contracting & Compliance Phase


## Steps to Success

- 10-1. After receipt of your approved executed agreement through DocuSign (9-4), complete the activities below to prepare for program auditing before expenditure of any grant funds. Completion of the activities outlined in Step 10 will include a review and potentially a revision to your internal organizational workplan.
- 10-2. Implement automated scheduling software or ensure your existing automated scheduling software is in compliance with state requirements.
- 10-3. Update EAM (formerly known as AssetWorks) and implement a workplan to ensure 80% or greater continued compliance.
- 10-4. Implement a workplan to ensure invoices are submitted on a monthly or quarterly basis.
- 10-5. Prepare for grant oversight by IMD. Refer to the Business Guide for additional information. (see Resources and Links to the right)
- 10-6. Review procurement guidance to ensure all procurement processes follow state and federal standards (see note to the right).
- 10-7. Review your Safety and Security Plan. Identify your Safety Officer and Accountable Executive and ensure they are prepared to lead Safety and Security activities as outlined in your Safety and Security Plan.
- 10-8. Ensure compliance with Federal Drug & Alcohol Testing Requirements.

## **Notes or Quick Tips**

- Do NOT expend funds without a signed agreement (see Step 9-4) and explicit approval from NCDOT.
- Procurement and third party contracting activities are primarily the responsibility of the sub-recipient and must be completed according to federal and state guidelines. All procurements >\$10,000 must be reviewed and approved by NCDOT's procurement section in order to be eligible for reimbursement.

- ► NCDOT Business Guide
- ► Procurement Guidance





STEP 11

# **Expend Grant Funds**

Pre-Application Phase

Application Phase Contracting & Compliance Phase


## Steps to Success

- 11-1. After receipt of your approved executed agreement through DocuSign (9-4), and preparation of your internal organizational workplan through Step 10, expend grant funds according to approved budget and agreement.
- 11-2. Follow your updated internal organizational workplan to ensure grant agreement compliance and to prepare for NCDOT program auditing.

## **Notes or Quick Tips**

■ Do NOT expend funds without a signed agreement (see Step 9-4) and explicit approval from NCDOT.

# **Combined Capital Program**





**STEP 12** 

**Submit Claims** 

Pre-Application Phase

Application Phase Contracting & Compliance Phase

## Steps to Success

- 12-1. Access the EBS portal by using the URL <a href="https://www.ebs.nc.gov/irj/portal">https://www.ebs.nc.gov/irj/portal</a>. Enter your EBS User ID and Password, then click 'Log On' (see note to the right if you have trouble logging in).
- 12-2. Click 'PTD Claim' to access 'Request for Reimbursement' page. Click 'Create' button to submit a new claim.
- 12-3. Complete the blank items in the Claim Form to include: the invoice number, date prepared, invoice period, final invoice (yes or no), DBE/ MBE/WBE information, Expenses, and Revenue and Other Sources for Local Share Amount, Click 'Save'.
- 12-4. Prepare all required claim attachments correctly (See note to the right for detailed instructions on submittal of claim attachments). Attach all claim documents on "Attachment and Submit" tab by clicking '+' on 'Attachments' panel.
- 12-5. Click the check box beside "The information supplied in this claim is true to the best of my knowledge, and conforms with the terms and conditions of this agreement."
- 12-6. Click 'Check' to validate all entries. Click 'Submit'.
- 12-7. The required Project Progress Report will be submitted as part of the claim process in EBS. This report is now an automated action within each claim, noting information, included but limited to, the status of project milestones and anticipated dates for completion.


## **Notes or Quick Tips**

- If you forget your EBS User ID, Password, or PIN number, call the NCDOT Help Desk at (919) 707-7000 or 1-800-368-2778. Please let the Help Desk technician know that you are an external user for EBS. You will be asked to provide the security code that you entered on the security form.
- Click <u>here</u> for detailed instructions on the preparation of documentation (attachments) for your claims.
- Do NOT expend funds without a signed agreement (see Step 9-4) and explicit approval from NCDOT.

#### Resources and Links

► Fiori Training Material - How to submit a claim in the Grant Management System

# **ConCPT CN Program**



Pre-Application
Phase

Applicatior Phase Contracting & Compliance Phase

## Apr

# STEP 1

Pre-Application Registration Form

#### Steps to Success



If you have submitted this Pre-Application Registration Form for any other FY26 application you can skip directly to Step 4.


- 1-1. Access the FY26 Unified Grant Application Pre-Application Registration Form by clicking <a href="here">here</a>.
- 1-2. Complete all the required fields in the form and hit submit in order to be registered as a pre-applicant for FY26. If you have any trouble accessing this form, contact your RGS (see note to the right if you need assistance identifying contact information for your RGS).
- 1-3. Await an email from NCDOT with the subject line "FY26 Unified Grant Application Pre-Application Registration". This email will contain three key pieces of information:
  - (1) Confirmation of your registration as a pre-applicant.
  - (2) Contact information for your assigned RGS who will also be cc'd on the email.
  - (3) A hyperlink to a customized FY26 Application Submission Workspace assigned specifically to your organization. Note that this hyperlink is specifically customized to your organization and will allow you to upload information and documents specifically to your organization's digital file. Your FY26 Application Submission Workspace will include instructions for all of your required submittals.

## **Notes or Quick Tips**

- If you cannot complete the Pre-Application by the due date, June 3, 2024, you can request a deadline exemption by providing the details (e.g. documents need approval from the board of commissioners) in the Part 3 of the Pre-Application Registration Form. Your RGS will inform you whether you are approved for the exemption or not.
- If you are not the only contact who will be uploading documents for the Pre-Application, you can and should note this in the Pre-Application Registration form.
- New Applicants who want to apply for a funding program must receive a favorable pre-award audit.

- ► <u>FY26 Unified Grant Application Pre-Application</u> Registration Form
- ► Regional Grant Specialist Contact Information

# **ConCPT CN Program**



Pre-Application Phase

Application Phase

# May

# STEP 2

# **Gathering Pre-Application Materials**

### Steps to Success

- 2-1. On <u>UGA webpage</u> you will find the link to the Mater Document zipped folder. This zipped folder contains templates for the required FY26 Unified Grant Application Pre-Application Documents.
- 2-2. Create a file folder on your server named "YOURSYSTEMNAME FY26 Unified Grant Application Pre-Application Documents".
- 2-3. Click on each of the hyperlinks to the right in order to preview the submittal instructions for each document/set of documents for your FY26 Unified Grant Application Pre-Application Documents submittal. Prepare documents for each as instructed.
- 2-4. Save each document prepared as described in Step 2-3 in the folder created in Step 2-2.
  - Transportation Advisory Board Composition
  - Conflict of Interest Policy
  - UEI Annual Registration
- 2-5. Ensure you submitted the following information through the FY26 Pre-Application Materials Smartsheet using this <u>link</u>. You will receive emails with prepopulated PDF forms from your RGS for signature.
  - DBE Certification Form
  - Equal Employment Opportunity (EEO) Form
  - Title VI Certification
  - Delegation of Authority
  - Anticipated DBE/MBE/WBE/HUB Vendor Award
- 2-6. If you are a non-profit, click here to identify the list of documents that are additionally required for you to save in this folder.

## **Notes or Quick Tips**

 Unless otherwise noted, Pre-Application
 Documents are not archived from prior annual submittals and must be submitted annually.

- ► Requirement for TAB or Governing Board
- ► <u>Transportation Advisory Board Composition List Instructions</u>
- ► Conflict of Interest Policy Instructions
- ► <u>UEI Annual Registration Instructions</u>
- ▶ DBE Certification Form Instructions
- Equal Employment Opportunity (EEO) Form
- ► Title VI Certification Instructions
- ► <u>Delegation of Authority Form Instructions</u>
- ► Anticipated DBE/MBE/WBE/HUB Vendor Award Instructions
- ► Non-Profit Additional Required Submittals

# **ConCPT CN Program**



Pre-Application Phase

Applicatior Phase Contracting & Compliance Phase



STEP 3

Pre-Application **Submittal** 

### Steps to Success

- 3-1. Upload all documents as instructed on your customized FY26 Application Submission Workspace. IMD will be notified each time you upload a new or revised document and will provide comments if any changes are required through your customized FY26 Application Submission Workspace. (see Resources and Links to the right if you need assistance uploading documents to a Smartsheet grid).
- 3-2. You have now completed the submittal of your FY26 Unified Grant Application Pre-Application—await further instructions from your RGS with a Pre-Application Approval Letter.

## **Notes or Quick Tips**

■ If you need to make any changes on your
FY26 Unified Grant Application Pre-Application
document submittals you can make revisions
directly in your FY26 Application Submission
Workspace by clicking the direct link to your FY26
Application Submission Workspace from the email received in Step 1-3.

- ► Regional Grant Specialist Contact Information
- ► Smartsheet Quick Reference Guide

# **ConCPT CN Program**



Pre-Application
Phase

Application Phase

Contracting & Compliance Phase



STEP 4

# Coordination for Application Development

### Steps to Success

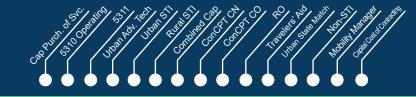
- 4-1. Create a file folder on your server named "YourSystemName.FY26.ConCPT CN Application"
- 4-2. Check to confirm that you have the required EBS Access. Access the EBS portal by using the URL <a href="https://www.ebs.nc.gov/irj/portal">https://www.ebs.nc.gov/irj/portal</a>. Enter your EBS User ID and Password, then click 'Log On' (see note to the right if you have trouble logging in).
- 4-3. Identify your organization's FY26 ConCPT CN program reimbursement request for this application. Note that funding is not guaranteed and requires service for two or more counties for partial reimbursement. Use this information to identify your desired ConCPT CN expenditures by G-Code and applicable local, state, and federal match allocations (see Part 1.2.2.1 for additional assistance).
- 4-4. Draft the Public Transportation Program Resolution and applicable attachments towards obtaining your local Governing Body's approval for signed and notarized submittal by the application deadline (Click on the hyperlink to the right in order to preview the submittal instructions for this document).
- 4-5. Draft and publish your public hearing notice in advance of the public hearing held during your local Governing Body's upcoming meeting (Click on the hyperlink to the right in order to preview the submittal instructions for this document).
- 4-6. As a recommended but optional activity, prepare to bring the Public Transportation Program Resolution and applicable attachments for consideration to your upcoming TAB meeting for feedback in advance of your local Governing Body's meeting and public hearing.

## **Notes or Quick Tips**

- If you forget your User ID, Password, or PIN number, call the NCDOT Help Desk at (919) 707-7000 or 800-368-2778. Please let the Help Desk technician know that you are an external user for the Grants System. You will be asked to provide the security code that you entered on the security form.
- If you need help identifying which G-Codes to use, return to 2.2 Eligible Expenses.

- ► <u>Public Hearing Notice</u>
- ► Program Resolution

# **ConCPT CN Program**





STEP 5

# TAB Meeting & Governing Board Authorization

Pre-Application Phase

Application Phase

Contracting & Compliance Phase

## Steps to Success

- 5-1. Conduct your TAB Meeting (optional but recommended, see Step 4-6) and obtain TAB approvals towards forwarding the draft Public Transportation Program Resolution and applicable attachments to your local Governing Board.
- 5-2. Host a public hearing (as advertised through Step 4) and obtain approval of your draft Public Transportation Program Resolution and applicable attachments from your local Governing Board. The Program Resolution, Public Hearing Record, and Public Hearing Notice must all have notarized signatures (see note to the right for detailed instructions on preparing for and appropriately documenting your public hearing and obtaining your local Governing Body's necessary approvals).
- 5-3. Prepare the local Governing Board approval documentation as outlined below (click on the hyperlinks to the right in order to preview the submittal instructions for these documents) and place in the file folder you created in 4-1:
  - Public Hearing Notice
  - Public Hearing Affidavit
  - Program Resolution
  - Public Hearing Record
  - Public Hearing Outreach
  - Local Share Certification for Funding
  - Public Hearing Meeting Minutes
- 5-4. Continue on to Step 6; however, continue to prepare to submit a notarized copy of the Public Hearing Minutes to document comments made at the public hearing. You will be required to submit a notarized copy of your Public Hearing Minutes as soon as they are available and before your application can be approved.

## **Notes or Quick Tips**

- Click <u>here</u> to see the requirement for TAB or Governing Board
- Click <u>here</u> for counties list that must publish a public hearing notice in English and other languages.

- ► <u>Public Hearing Notice</u>
- ► Public Hearing Affidavit
- ► Program Resolution
- Public Hearing Record
- Public Hearing Outreach
- Local Share Certification for Funding
- ► Public Hearing Meeting Minutes

# **ConCPT CN Program**





STEP 6

# Organizing Submittal Materials

Pre-Application Phase Application Phase

Contracting & Compliance Phase

### Steps to Success


- 6-1. Review your Pre-Application Approval Letter received in Step 3. Gather additional materials noted in the letter as required for your FY26 ConCPT CN Application and place in the file folder you created in 4-1.
- 6-2. Gather the additional materials noted below (click on the hyperlinks to the right in order to preview the submittal instructions for these documents), and place each in the file folder you created in 4-1:
  - ConCPT Funds Application
  - IMD Approved Billing Rate
- 6-3. Upload all documents as instructed to your customized FY26 Application Submission Workspace.

## **Notes or Quick Tips**

- If your Public Hearing Meeting Minutes are draft and have not been approved by your local Governing Board, you may submit a draft copy of minutes with your application. If this is the case, you must submit an approved official copy of your minutes through EBS when they become available.
- Optional materials such as letters of support, marketing plan, charts/graphs, route schedules, pictures, etc. can help illustrate your funding needs. Consider attaching any of these optional submittal materials to strengthen your application.

- ► Smartsheet Quick Reference Guide
- ► ConCPT Funds Application
- ► IMD Approved Billing Rate

# **ConCPT CN Program**





STEP 7

EBS Application Submittal Pre-Application
Phase

Application Phase

Contracting & Compliance Phase

### Steps to Success

- 7-1. Access the EBS portal by using the URL <a href="https://www.ebs.nc.gov/irj/portal">https://www.ebs.nc.gov/irj/portal</a>. Enter your EBS User ID and Password, then click 'Log On' (see note to the right if you have trouble logging in). Access your FY26 ConCPT CN Application by clicking 'New Application' to access the search application pop-up. Click 'Search'. Select the 'P2026\_ConCPT CN'
- 7-2. Ensure all contact information is correctly entered into EBS so that, through subsequent steps, your agreement can be quickly and correctly routed for signatures (see note to the right).
- 7-3. In the online budget in your EBS application, submit budgeted numbers as approved by your board in Step 5. Complete the online budget in your EBS application (see note to the right for detailed EBS instructions). Click 'Check' to ensure you have completed all required fields. Click 'Save' to save your work.
- 7-4. Once you are satisfied with all of the entries in your EBS application and you require no further revisions, click 'Submit' in order to finalize your FY26 ConCPT CN EBS application. Await further instructions from NCDOT or contact your RGS to continue on to Step 8.




You no longer need to attach documents from Step 6 to the EBS portal. Your RGS will review the documents through Application Submission Workspace.

## Notes or Quick Tips

- If you forget your EBS User ID, Password, or PIN number, call the NCDOT Help Desk at (919) 707-7000 or 1-800-368-2778. Please let the Help Desk technician know that you are an external user for EBS. You will be asked to provide the security code that you entered on the security form.
- To ensure that the application approval and agreement is routed correctly for your organization's signatures, enter the contact information for (1) the main application contact (likely yourself); (2) the authorized official for signatures; and (3) the local clerk to your Governing Board who can attest the authorized signature. Contact Faye McCullen if there are any changes so that NCDOT's Authorized Official Database can be updated.
- Your Approved 'Proposed Project Funding' total should match the anticipated allocation amount identified in Step 4, whereas your federal, NCDOT, and local amounts should match the percentage of the expenditure type you have chosen as identified in Part 1.2.2.1
- Click <u>here</u> for the FY26 ConCPT EBS PDF budget application form

# **ConCPT CN Program**





STEP 8

# Federal and State Certifications & Assurances

Pre-Applicatior Phase Application Phase Contracting & Compliance Phase

## Steps to Success

- 8-1. Await an email from IMD with the following attached documents (typically these will arrive after the first of the year):
  - Federal Certifications and Assurances
  - Applicant and Attorney Affirmations
  - Certifications and Restrictions on Lobbying
  - Special Section 5333(b) Warranty
  - Certification of Equivalent Service (if applicable)
- 8-2. Present all documentation to the local governing board for approval within 90 days.
- 8-3. Upload the documents to FY26 Application Submission Workspace.

## **Notes or Quick Tips**

If your organization has a vehicle fleet you will need to submit "Certification of Equivalent Service" if either (a) you are purchasing a non-lift equipped vehicle, or (b) your fleet includes at least one (1) non-lift equipped vehicle.

#### Resources and Links

► Certifications and Assurances

# **ConCPT CN Program**



Apr May Jun Jul

STEP 9

# **Electronic Agreement Signature**

Pre-Application
Phase

Application
Phase

Contracting & Compliance Phase

## Steps to Success

- 9-1. Verify that the Delegation of Authority (DoA) form submitted in Step 2 is updated with the correct contact. If not, revise. (see Resources and Links to the right for access to the DoA Smartsheet form).
- 9-2. Access your draft agreement by awaiting an email notification from DocuSign; the agreement will come to you for electronic signature only after NCDOT's BOT has approved a program of projects and NCDOT leadership has reviewed a draft agreement. (See note to the right if your organization's legal counsel rejects use of NCDOT's DocuSign). NOTE OF CAUTION: If you apply for multiple funding sources from NCDOT, you will receive multiple different contracts that each need to be signed in order to receive a notice to proceed (NTP) to expend funds. For FY26 ConCPT CN funds, check that you have received and duly process the FY26 ConCPT CN agreement for your organization.
- 9-3. A signatory authority from your organization must electronically sign the agreement using DocuSign as instructed in the email from DocuSign referenced in 9-2. This signature must also be attested by your local Governing Board's clerk. After the signature has been electronically submitted, it will automatically be routed for further NCDOT signatures.
- 9-4. The application will now be reviewed by NCDOT again prior to final approval of the agreement. After approval, an email notification from DocuSign will be sent to you. This email will contain a finalized Agreement ID along with the agreement.


## **Notes or Quick Tips**

Does your organization have issues with NCDOT's DocuSign process? If so, contact the NCDOT Accounting Specialist assigned to your organization (their name and contact information can be found in the email you received from DocuSign).

#### Resources and Links

► <u>Delegation of Authority Form Instructions</u>

## **ConCPT CN Program**



Aug

STEP 10

# **Prepare Workplan to Ensure Grant Agreement Compliance**

Pre-Application
Phase

Application Phase Contracting & Compliance Phase

#### Steps to Success

- 10-1. After receipt of your approved executed agreement through DocuSign (9-4), complete the activities below to prepare for program auditing before expenditure of any grant funds. Completion of the activities outlined in Step 10 will include a review and potentially a revision to your internal organizational workplan.
- 10-2. Implement automated scheduling software or ensure your existing automated scheduling software is in compliance with state requirements.
- 10-3. Update EAM (formerly known as AssetWorks) and implement a workplan to ensure 80% or greater continued compliance.
- 10-4. Implement a workplan to ensure invoices are submitted on a monthly or quarterly basis.
- 10-5. Prepare for grant oversight by IMD. Refer to the Business Guide for additional information. (see Resources and Links to the right)
- 10-6. Review procurement guidance to ensure all procurement processes follow state and federal standards (see note to the right).
- 10-7. Review your Safety and Security Plan. Identify your Safety Officer and Accountable Executive and ensure they are prepared to lead Safety and Security activities as outlined in your Safety and Security Plan.
- 10-8. Ensure compliance with Federal Drug & Alcohol Testing Requirements.
- 10-9. Implement a workplan to ensure quarterly reports on consolidation progress are submitted.

## **Notes or Quick Tips**

- Do NOT expend funds without a signed agreement (see Step 9-4) and explicit approval from NCDOT.
- Procurement and third party contracting activities are primarily the responsibility of the sub-recipient and must be completed according to federal and state guidelines. All procurements >\$10,000 must be reviewed and approved by NCDOT's procurement section in order to be eligible for reimbursement.

- NCDOT Business Guide
- ► <u>Procurement Guidance</u>

## **ConCPT CN Program**





## **STEP 11**

## **Expend Grant Funds**

Pre-Application Phase

Application Phase Contracting & Compliance Phase


#### Steps to Success

- 11-1. After receipt of your approved executed agreement through DocuSign (9-4), and preparation of your internal organizational workplan through Step 10, expend grant funds according to approved budget and agreement.
- 11-2. Follow your updated internal organizational workplan to ensure grant agreement compliance and to prepare for NCDOT program auditing.

## **Notes or Quick Tips**

■ Do NOT expend funds without a signed agreement (see Step 9-4) and explicit approval from NCDOT.

## **ConCPT CN Program**



STEP 12

**Submit Claims** 

Pre-Application
Phase

Application Phase Contracting & Compliance Phase

#### Steps to Success

- 12-1. Access the EBS portal by using the URL <a href="https://www.ebs.nc.gov/irj/portal">https://www.ebs.nc.gov/irj/portal</a>. Enter your EBS User ID and Password, then click 'Log On' (see note to the right if you have trouble logging in).
- 12-2. Click 'PTD Claim' to access 'Request for Reimbursement' page. Click 'Create' button to submit a new claim.
- 12-3. Complete the blank items in the Claim Form to include: the invoice number, date prepared, invoice period, final invoice (yes or no), DBE/ MBE/WBE information, Expenses, and Revenue and Other Sources for Local Share Amount, Click 'Save'.
- 12-4. Prepare all required claim attachments correctly (See note to the right for detailed instructions on submittal of claim attachments). Attach all claim documents on "Attachment and Submit" tab by clicking '+' on 'Attachments' panel.
- 12-5. Click the check box beside "The information supplied in this claim is true to the best of my knowledge, and conforms with the terms and conditions of this agreement."
- 12-6. Click 'Check' to validate all entries. Click 'Submit'.
- 12-7. The required Project Progress Report will be submitted as part of the claim process in EBS. This report is now an automated action within each claim, noting information, included but limited to, the status of project milestones and anticipated dates for completion.


## **Notes or Quick Tips**

- If you forget your EBS User ID, Password, or PIN number, call the NCDOT Help Desk at (919) 707-7000 or 1-800-368-2778. Please let the Help Desk technician know that you are an external user for EBS. You will be asked to provide the security code that you entered on the security form.
- Click <u>here</u> for detailed instructions on the preparation of documentation (attachments) for your claims.
- Do NOT expend funds without a signed agreement (see Step 9-3) and explicit approval from NCDOT.

#### Resources and Links

► <u>Fiori Training Material - How to submit a claim in</u> the Grant Management System

## **ConCPT CO Program**



Pre-Application
Phase

Application Phase Contracting & Compliance Phase

Apr

## STEP 1

Pre-Application Registration Form

#### Steps to Success



If you have submitted this Pre-Application Registration Form for any other FY26 application you can skip directly to Step 4.

- 1-1. Access the FY26 Unified Grant Application Pre-Application Registration Form by clicking <a href="here">here</a>.
- 1-2. Complete all the required fields in the form and hit submit in order to be registered as a pre-applicant for FY26. If you have any trouble accessing this form, contact your RGS (see note to the right if you need assistance identifying contact information for your RGS).
- 1-3. Await an email from NCDOT with the subject line "FY26 Unified Grant Application Pre-Application Registration". This email will contain three key pieces of information:
  - (1) Confirmation of your registration as a pre-applicant.
  - (2) Contact information for your assigned RGS who will also be cc'd on the email.
  - (3) A hyperlink to a customized FY26 Application Submission Workspace assigned specifically to your organization. Note that this hyperlink is specifically customized to your organization and will allow you to upload information and documents specifically to your organization's digital file. Your FY26 Application Submission Workspace will include instructions for all of your required submittals.

## **Notes or Quick Tips**

- If you cannot complete the Pre-Application by the due date, June 3, 2024, you can request a deadline exemption by providing the details (e.g. documents need approval from the board of commissioners) in the Part 3 of the Pre-Application Registration Form. Your RGS will inform you whether you are approved for the exemption or not.
- If you are not the only contact who will be uploading documents for the Pre-Application, you can and should note this in the Pre-Application Registration form.
- New Applicants who want to apply for a funding program must receive a favorable pre-award audit.

- ► <u>FY26 Unified Grant Application Pre-Application</u> Registration Form
- ► Regional Grant Specialist Contact Information

## **ConCPT CO Program**



Pre-Application Phase

Application Phase Contracting & Compliance Phase

## May

STEP 2

**Gathering Pre-Application Materials** 

#### Steps to Success


- 2-1. On <u>UGA webpage</u> you will find the link to the Mater Document zipped folder. This zipped folder contains templates for the required FY26 Unified Grant Application Pre-Application Documents.
- 2-2. Create a file folder on your server named "YOURSYSTEMNAME FY26 Unified Grant Application Pre-Application Documents".
- 2-3. Click on each of the hyperlinks to the right in order to preview the submittal instructions for each document/set of documents for your FY26 Unified Grant Application Pre-Application Documents submittal. Prepare documents for each as instructed.
- 2-4. Save each document prepared as described in Step 2-3 in the folder created in Step 2-2.
  - Transportation Advisory Board Composition
  - Conflict of Interest Policy
  - UEI Annual Registration
- 2-5. Ensure you submitted the following information through the FY26 Pre-Application Materials Smartsheet using this <u>link</u>. You will receive emails with prepopulated PDF forms from your RGS for signature.
  - DBE Certification Form
  - Equal Employment Opportunity (EEO) Form
  - Title VI Certification
  - Delegation of Authority
  - Anticipated DBE/MBE/WBE/HUB Vendor Award
- 2-6. If you are a non-profit, click here to identify the list of documents that are additionally required for you to save in this folder.

#### **Notes or Quick Tips**

 Unless otherwise noted, Pre-Application
 Documents are not archived from prior annual submittals and must be submitted annually.

- ► Requirement for TAB or Governing Board
- ► <u>Transportation Advisory Board Composition List Instructions</u>
- ► Conflict of Interest Policy Instructions
- ► <u>UEI Annual Registration Instructions</u>
- ▶ DBE Certification Form Instructions
- ► Equal Employment Opportunity (EEO) Form
- ► Title VI Certification Instructions
- ► <u>Delegation of Authority Form Instructions</u>
- ► Anticipated DBE/MBE/WBE/HUB Vendor Award Instructions
- ► Non-Profit Additional Required Submittals

## **ConCPT CO Program**



Pre-Application Phase

Application Phase Contracting & Compliance Phase

## May

STEP 3

Pre-Application Submittal

#### Steps to Success


- 3-1. Upload all documents as instructed on your customized FY26 Application Submission Workspace. IMD will be notified each time you upload a new or revised document and will provide comments if any changes are required through your customized FY26 Application Submission Workspace. (see Resources and Links to the right if you need assistance uploading documents to a Smartsheet grid).
- 3-2. You have now completed the submittal of your FY26 Unified Grant Application Pre-Application—await further instructions from your RGS with a Pre-Application Approval Letter.

#### **Notes or Quick Tips**

■ If you need to make any changes on your
FY26 Unified Grant Application Pre-Application
document submittals you can make revisions
directly in your FY26 Application Submission
Workspace by clicking the direct link to your FY26
Application Submission Workspace from the email
received in Step 1-3.

- ► Regional Grant Specialist Contact Information
- ► Smartsheet Quick Reference Guide

## **ConCPT CO Program**





STEP 4

# Coordination for Application Development

Pre-Application Phase Application Phase

Contracting & Compliance Phase

#### Steps to Success

- 4-1. Create a file folder on your server named "YourSystemName.FY26.ConCPT CO Application"
- 4-2. Check to confirm that you have the required EBS Access. Access the EBS portal by using the URL <a href="https://www.ebs.nc.gov/irj/portal">https://www.ebs.nc.gov/irj/portal</a>. Enter your EBS User ID and Password, then click 'Log On' (see note to the right if you have trouble logging in).
- 4-3. Identify your organization's FY26 ConCPT CO program reimbursement request for this application. Note that funding is not guaranteed and requires service for three or more counties for partial reimbursement. Use this information to identify your desired ConCPT CO expenditures by G-Code and applicable local, state, and federal match allocations (see Part 1.2.2.1 for additional assistance).
- 4-4. Draft the Public Transportation Program Resolution and applicable attachments towards obtaining your local Governing Body's approval for signed and notarized submittal by the application deadline (Click on the hyperlink to the right in order to preview the submittal instructions for this document).
- 4-5. Draft and publish your public hearing notice in advance of the public hearing held during your local Governing Body's upcoming meeting (Click on the hyperlink to the right in order to preview the submittal instructions for this document).
- 4-6. As a recommended but optional activity, prepare to bring the Public Transportation Program Resolution and applicable attachments for consideration to your upcoming TAB meeting for feedback in advance of your local Governing Body's meeting and public hearing.

## **Notes or Quick Tips**

- If you forget your User ID, Password, or PIN number, call the NCDOT Help Desk at (919) 707-7000 or 800-368-2778. Please let the Help Desk technician know that you are an external user for the Grants System. You will be asked to provide the security code that you entered on the security form.
- If you need help identifying which G-Codes to use, return to 2.2 Eligible Expenses.

- ► <u>Public Hearing Notice</u>
- ► Program Resolution

## **ConCPT CO Program**





STEP 5

## TAB Meeting & Governing Board Authorization

Pre-Application Phase

Application Phase

Contracting & Compliance Phase

#### Steps to Success


- 5-1. Conduct your TAB Meeting (optional but recommended, see Step 4-6) and obtain TAB approvals towards forwarding the draft Public Transportation Program Resolution and applicable attachments to your local Governing Board.
- 5-2. Host a public hearing (as advertised through Step 4) and obtain approval of your draft Public Transportation Program Resolution and applicable attachments from your local Governing Board. The Program Resolution, Public Hearing Record, and Public Hearing Notice must all have notarized signatures (see note to the right for detailed instructions on preparing for and appropriately documenting your public hearing and obtaining your local Governing Body's necessary approvals).
- 5-3. Prepare the local Governing Board approval documentation as outlined below (click on the hyperlinks to the right in order to preview the submittal instructions for these documents) and place in the file folder you created in 4-1:
  - Public Hearing Notice
  - Public Hearing Affidavit
  - Program Resolution
  - Public Hearing Record
  - Public Hearing Outreach
  - Local Share Certification for Funding
  - Public Hearing Meeting Minutes
- 5-4. Continue on to Step 6; however, continue to prepare to submit a notarized copy of the Public Hearing Minutes to document comments made at the public hearing. You will be required to submit a notarized copy of your Public Hearing Minutes as soon as they are available and before your application can be approved.

## **Notes or Quick Tips**

- Click <u>here</u> to see the requirement for TAB or Governing Board
- Click <u>here</u> for counties list that must publish a public hearing notice in English and other languages.

- ► <u>Public Hearing Notice</u>
- ► Public Hearing Affidavit
- ► Program Resolution
- Public Hearing Record
- Public Hearing Outreach
- Local Share Certification for Funding
- ► Public Hearing Meeting Minutes

## **ConCPT CO Program**





STEP 6

## Organizing Submittal Materials

Pre-Application Phase

Application Phase

Contracting & Compliance Phase

#### Steps to Success


- 6-1. Review your Pre-Application Approval Letter received in Step 3. Gather additional materials noted in the letter as required for your FY26 ConCPT CO Application and place in the file folder you created in 4-1.
- 6-2. Gather the additional materials noted below (click on the hyperlinks to the right in order to preview the submittal instructions for these documents), and place each in the file folder you created in 4-1:
  - ConCPT Funds Application
  - IMD Approved Billing Rate
- 6-3. Upload all documents as instructed to your customized FY26 Application Submission Workspace.

#### **Notes or Quick Tips**

- If your Public Hearing Meeting Minutes are draft and have not been approved by your local Governing Board, you may submit a draft copy of minutes with your application. If this is the case, you must submit an approved official copy of your minutes through EBS when they become available.
- Optional materials such as letters of support, marketing plan, charts/graphs, route schedules, pictures, etc. can help illustrate your funding needs. Consider attaching any of these optional submittal materials to strengthen your application.

- ► <u>Smartsheet Quick Reference Guide</u>
- ► ConCPT Funds Application
- ► IMD Approved Billing Rate

## **ConCPT CO Program**





STEP 7

EBS Application Submittal Pre-Applicatior Phase Application Phase

Contracting & Compliance Phase

#### Steps to Success

- 7-1. Access the EBS portal by using the URL <a href="https://www.ebs.nc.gov/irj/portal">https://www.ebs.nc.gov/irj/portal</a>. Enter your EBS User ID and Password, then click 'Log On' (see note to the right if you have trouble logging in). Access your FY26 ConCPT CO Application by clicking 'New Application' to access the search application pop-up. Click 'Search'. Select the 'P2026\_ConCPT CO'
- 7-2. Ensure all contact information is correctly entered into EBS so that, through subsequent steps, your agreement can be quickly and correctly routed for signatures (see note to the right).
- 7-3. In the online budget in your EBS application, submit budgeted numbers as approved by your board in Step 5. Complete the online budget in your EBS application (see note to the right for detailed EBS instructions). Click 'Check' to ensure you have completed all required fields. Click 'Save' to save your work.
- 7-4. Once you are satisfied with all of the entries in your EBS application and you require no further revisions, click 'Submit' in order to finalize your FY26 ConCPT CO EBS application. Await further instructions from NCDOT or contact your RGS to continue on to Step 8.




You no longer need to attach documents from Step 6 to the EBS portal. Your RGS will review the documents through Application Submission Workspace.

#### **Notes or Quick Tips**

- If you forget your EBS User ID, Password, or PIN number, call the NCDOT Help Desk at (919) 707-7000 or 1-800-368-2778. Please let the Help Desk technician know that you are an external user for EBS. You will be asked to provide the security code that you entered on the security form.
- To ensure that the application approval and agreement is routed correctly for your organization's signatures, enter the contact information for (1) the main application contact (likely yourself); (2) the authorized official for signatures; and (3) the local clerk to your Governing Board who can attest the authorized signature. Contact Faye McCullen if there are any changes so that NCDOT's Authorized Official Database can be updated.
- Your Approved 'Proposed Project Funding' total should match the anticipated allocation amount identified in Step 4, whereas your federal, NCDOT, and local amounts should match the percentage of the expenditure type you have chosen as identified in Part 1.2.2.1
- Click <u>here</u> for the FY26 ConCPT EBS PDF budget application form

## **ConCPT CO Program**





STEP 8

## Federal and State Certifications & Assurances

Pre-Application Phase Application Phase Contracting & Compliance Phase

#### Steps to Success

- 8-1. Await an email from IMD with the following attached documents (typically these will arrive after the first of the year):
  - Federal Certifications and Assurances
  - Applicant and Attorney Affirmations
  - Certifications and Restrictions on Lobbying
  - Special Section 5333(b) Warranty
  - Certification of Equivalent Service (if applicable)
- 8-2. Present all documentation to the local governing board for approval within 90 days.
- 8-3. Upload the documents to FY26 Application Submission Workspace.

#### **Notes or Quick Tips**

If your organization has a vehicle fleet you will need to submit "Certification of Equivalent Service" if either (a) you are purchasing a non-lift equipped vehicle, or (b) your fleet includes at least one (1) non-lift equipped vehicle.

#### Resources and Links

► Certifications and Assurances

## **ConCPT CO Program**



STEP 9

**Electronic Agreement Signature** 

**Contracting &** Compliance Phase

#### Steps to Success

- 9-1. Verify that the Delegation of Authority (DoA) form submitted in Step 2 is updated with the correct contact. If not, revise. (see Resources and Links to the right for access to the DoA Smartsheet form).
- 9-2. Access your draft agreement by awaiting an email notification from DocuSign; the agreement will come to you for electronic signature only after NCDOT's BOT has approved a program of projects and NCDOT leadership has reviewed a draft agreement. (See note to the right if your organization's legal counsel rejects use of NCDOT's DocuSign). NOTE OF CAUTION: If you apply for multiple funding sources from NCDOT, you will receive multiple different contracts that each need to be signed in order to receive a notice to proceed (NTP) to expend funds. For FY26 ConCPT CO funds, check that you have received and duly process the FY26 ConCPT CO agreement for your organization.
- 9-3. A signatory authority from your organization must electronically sign the agreement using DocuSign as instructed in the email from DocuSign referenced in 9-2. This signature must also be attested by your local Governing Board's clerk. After the signature has been electronically submitted, it will automatically be routed for further NCDOT signatures.
- 9-4. The application will now be reviewed by NCDOT again prior to final approval of the agreement. After approval, an email notification from DocuSign will be sent to you. This email will contain a finalized Agreement ID along with the agreement.


## **Notes or Quick Tips**

 Does your organization have issues with NCDOT's DocuSign process? If so, contact the NCDOT Accounting Specialist assigned to your organization (their name and contact information can be found in the email you received from DocuSign).

#### Resources and Links

► Delegation of Authority Form Instructions

## **ConCPT CO Program**





STEP 10

# **Prepare Workplan to Ensure Grant Agreement Compliance**

Pre-Application
Phase

Application Phase Contracting & Compliance Phase

#### Steps to Success


- 10-1. After receipt of your approved executed agreement through DocuSign (9-4), complete the activities below to prepare for program auditing before expenditure of any grant funds. Completion of the activities outlined in Step 10 will include a review and potentially a revision to your internal organizational workplan.
- 10-2. Implement automated scheduling software or ensure your existing automated scheduling software is in compliance with state requirements.
- 10-3. Update EAM (formerly known as AssetWorks) and implement a workplan to ensure 80% or greater continued compliance.
- 10-4. Implement a workplan to ensure invoices are submitted on a monthly or quarterly basis.
- 10-5. Prepare for grant oversight by IMD. Refer to the Business Guide for additional information (see Resources and Links to the right).
- 10-6. Review procurement guidance to ensure all procurement processes follow state and federal standards (see note to the right).
- 10-7. Review your Safety and Security Plan. Identify your Safety Officer and Accountable Executive and ensure they are prepared to lead Safety and Security activities as outlined in your Safety and Security Plan.
- 10-8. Ensure compliance with Federal Drug & Alcohol Testing Requirements.
- 10-9. Implement a workplan to ensure quarterly reports on coordination progress are submitted.

#### **Notes or Quick Tips**

- Do NOT expend funds without a signed agreement (see Step 9-4) and explicit approval from NCDOT.
- Procurement and third party contracting activities are primarily the responsibility of the sub-recipient and must be completed according to federal and state guidelines. All procurements >\$10,000 must be reviewed and approved by NCDOT's procurement section in order to be eligible for reimbursement.

- ► NCDOT Business Guide
- ► Procurement Guidance

## **ConCPT CO Program**





STEP 11

## **Expend Grant Funds**

Pre-Application Phase

Application Phase Contracting & Compliance Phase


#### Steps to Success

- 11-1. After receipt of your approved executed agreement through DocuSign (9-4), and preparation of your internal organizational workplan through Step 10, expend grant funds according to approved budget and agreement.
- 11-2. Follow your updated internal organizational workplan to ensure grant agreement compliance and to prepare for NCDOT program auditing.

#### **Notes or Quick Tips**

■ Do NOT expend funds without a signed agreement (see Step 9-4) and explicit approval from NCDOT.

## **ConCPT CO Program**



STEP 12

**Submit Claims** 

**Contracting &** Compliance Phase

#### Steps to Success

- 12-1. Access the EBS portal by using the URL <a href="https://www.ebs.nc.gov/irj/por-">https://www.ebs.nc.gov/irj/por-</a> tal. Enter your EBS User ID and Password, then click 'Log On' (see note to the right if you have trouble logging in).
- 12-2. Click 'PTD Claim' to access 'Request for Reimbursement' page. Click 'Create' button to submit a new claim.
- 12-3. Complete the blank items in the Claim Form to include: the invoice number, date prepared, invoice period, final invoice (yes or no), DBE/ MBE/WBE information, Expenses, and Revenue and Other Sources for Local Share Amount, Click 'Save'.
- 12-4. Prepare all required claim attachments correctly (See note to the right for detailed instructions on submittal of claim attachments). Attach all claim documents on "Attachment and Submit" tab by clicking '+' on 'Attachments' panel.
- 12-5. Click the check box beside "The information supplied in this claim is true to the best of my knowledge, and conforms with the terms and conditions of this agreement."
- 12-6. Click 'Check' to validate all entries. Click 'Submit'.
- 12-7. The required Project Progress Report will be submitted as part of the claim process in EBS. This report is now an automated action within each claim, noting information, included but limited to, the status of project milestones and anticipated dates for completion.

## **Notes or Quick Tips**

- If you forget your EBS User ID, Password, or PIN number, call the NCDOT Help Desk at (919) 707-7000 or 1-800-368-2778. Please let the Help Desk technician know that you are an external user for EBS. You will be asked to provide the security code that you entered on the security form.
- Click <u>here</u> for detailed instructions on the preparation of documentation (attachments) for your claims.
- Do NOT expend funds without a signed agreement (see Step 9-4) and explicit approval from NCDOT.

#### Resources and Links

Fiori Training Material - How to submit a claim in the Grant Management System

# **Rural State Operating Funds Program**



Pre-Application Phase

Application Phase Contracting & Compliance Phase

Apr

STEP 1

Pre-Application Registration Form

#### Steps to Success



RO grants depend on the state funding availability. Funding might not be available for a certain fiscal year.

- 1-1. Access the FY26 Unified Grant Application Pre-Application Registration Form by clicking here.
- 1-2. Complete all the required fields in the form and hit submit in order to be registered as a pre-applicant for FY26. If you have any trouble accessing this form, contact your RGS (see note to the right if you need assistance identifying contact information for your RGS).
- 1-3. Await an email from NCDOT with the subject line "FY26 Unified Grant Application Pre-Application Registration". This email will contain three key pieces of information:
  - (1) Confirmation of your registration as a pre-applicant.
  - (2) Contact information for your assigned RGS who will also be cc'd on the email.
  - (3) A hyperlink to a customized FY26 Application Submission Workspace assigned specifically to your organization. Note that this hyperlink is specifically customized to your organization and will allow you to upload information and documents specifically to your organization's digital file. Your FY26 Application Submission Workspace will include instructions for all of your required submittals.

## **Notes or Quick Tips**

- If you cannot complete the Pre-Application by the due date, June 3, 2024, you can request a deadline exemption by providing the details (e.g. documents need approval from the board of commissioners) in the Part 3 of the Pre-Application Registration Form. Your RGS will inform you whether you are approved for the exemption or not.
- If you are not the only contact who will be uploading documents for the Pre-Application, you can and should note this in the Pre-Application Registration form.
- New Applicants who want to apply for a funding program must receive a favorable pre-award audit.

- ► <u>FY26 Unified Grant Application Pre-Application</u> Registration Form
- ► Regional Grant Specialist Contact Information

# **Rural State Operating Funds Program**



May C ST

STEP 2

## **Gathering Pre-Application Materials**

Pre-Application Phase

Application Phase Contracting & Compliance Phase

#### Steps to Success

- 2-1. On <u>UGA webpage</u> you will find the link to the Mater Document zipped folder. This zipped folder contains templates for the required FY26 Unified Grant Application Pre-Application Documents.
- 2-2. Create a file folder on your server named "YOURSYSTEMNAME FY26 Unified Grant Application Pre-Application Documents".
- 2-3. Click on each of the hyperlinks to the right in order to preview the submittal instructions for each document/set of documents for your FY26 Unified Grant Application Pre-Application Documents submittal. Prepare documents for each as instructed.
- 2-4. Save each document prepared as described in Step 2-3 in the folder created in Step 2-2.
  - Transportation Advisory Board Composition
  - Conflict of Interest Policy
  - UEI Annual Registration
- 2-5. Ensure you submitted the following information through the FY26 Pre-Application Materials Smartsheet using this <u>link</u>. You will receive emails with prepopulated PDF forms from your RGS for signature.
  - DBE Certification Form
  - Equal Employment Opportunity (EEO) Form
  - Title VI Certification
  - Delegation of Authority
  - Anticipated DBE/MBE/WBE/HUB Vendor Award
- 2-6. If you are a non-profit, click here to identify the list of documents that are additionally required for you to save in this folder.

## **Notes or Quick Tips**

 Unless otherwise noted, Pre-Application
 Documents are not archived from prior annual submittals and must be submitted annually.

- ► Requirement for TAB or Governing Board
- ► <u>Transportation Advisory Board Composition List Instructions</u>
- ► Conflict of Interest Policy Instructions
- ► UEI Annual Registration Instructions
- ► <u>DBE Certification Form Instructions</u>
- ► Equal Employment Opportunity (EEO) Form
- ► Title VI Certification Instructions
- ► <u>Delegation of Authority Form Instructions</u>
- ► Anticipated DBE/MBE/WBE/HUB Vendor Award Instructions
- ► Non-Profit Additional Required Submittals

# **Rural State Operating Funds Program**



Pre-Application Phase

Application Phase

Contracting & Compliance Phase



## STEP 3

## Pre-Application Submittal

#### Steps to Success

- 3-1. Upload all documents as instructed on your customized FY26 Application Submission Workspace. IMD will be notified each time you upload a new or revised document and will provide comments if any changes are required through your customized FY26 Application Submission Workspace. (see Resources and Links to the right if you need assistance uploading documents to a Smartsheet grid).
- 3-2. You have now completed the submittal of your FY26 Unified Grant Application Pre-Application—await further instructions from your RGS with a Pre-Application Approval Letter.

#### **Notes or Quick Tips**

■ If you need to make any changes on your
FY26 Unified Grant Application Pre-Application
document submittals you can make revisions
directly in your FY26 Application Submission
Workspace by clicking the direct link to your FY26
Application Submission Workspace from the email received in Step 1-3.

- ► Regional Grant Specialist Contact Information
- ► Smartsheet Quick Reference Guide

# **Rural State Operating**





STEP 4

## **Coordination for Application Development**

**Application Phase** 

#### Steps to Success


- 4-1. Create a file folder on your server named "YourSystemName.FY26.RO Application"
- 4-2. Check to confirm that you have the required EBS Access. Access the EBS portal by using the URL https://www.ebs.nc.gov/iri/portal. Enter your EBS User ID and Password, then click 'Log On' (see note to the right if you have trouble logging in).
- 4-3. Use the link to the right to identify your maximum FY26 Rural State Operating application submittal amount. Use this information to identify your desired RO expenditures by G-Code and applicable local, state, and federal match allocations (see Part 1.2.2.1 for additional assistance).
- 4-4. Draft the Public Transportation Program Resolution and applicable attachments towards obtaining your local Governing Body's approval for signed and notarized submittal by the application deadline (Click on the hyperlink to the right in order to preview the submittal instructions for this document).
- 4-5. Draft and publish your public hearing notice in advance of the public hearing held during your local Governing Body's upcoming meeting (Click on the hyperlink to the right in order to preview the submittal instructions for this document).
- 4-6. As a recommended but optional activity, prepare to bring the Public Transportation Program Resolution and applicable attachments for consideration to your upcoming TAB meeting for feedback in advance of your local Governing Body's meeting and public hearing.

## **Notes or Quick Tips**

- If you forget your User ID, Password, or PIN number, call the NCDOT Help Desk at (919) 707-7000 or 800-368-2778. Please let the Help Desk technician know that you are an external user for the Grants System. You will be asked to provide the security code that you entered on the security form.
- If you need help identifying which G-Codes to use, return to 2.2 Eligible Expenses.
- Click here if you need assistance in identifying the applicable net operating expenses eligible for your FY26 RO application.

- Public Hearing Notice
- **Program Resolution**

# **Rural State Operating Funds Program**



Pre-Application

Application Phase

Contracting & Compliance Phase



STEP 5

## TAB Meeting & Governing Board Authorization

#### Steps to Success


- 5-1. Conduct your TAB Meeting (optional but recommended, see Step 4-6) and obtain TAB approvals towards forwarding the draft Public Transportation Program Resolution and applicable attachments to your local Governing Board.
- 5-2. Host a public hearing (as advertised through Step 4) and obtain approval of your draft Public Transportation Program Resolution and applicable attachments from your local Governing Board. The Program Resolution, Public Hearing Record, and Public Hearing Notice must all have notarized signatures (see note to the right for detailed instructions on preparing for and appropriately documenting your public hearing and obtaining your local Governing Body's necessary approvals).
- 5-3. Prepare the local Governing Board approval documentation as outlined below (click on the hyperlinks to the right in order to preview the submittal instructions for these documents) and place in the file folder you created in 4-1:
  - Public Hearing Notice
  - Public Hearing Affidavit
  - Program Resolution
  - Public Hearing Record
  - Public Hearing Outreach
  - Local Share Certification for Funding
  - Public Hearing Meeting Minutes
- 5-4. Continue on to Step 6; however, continue to prepare to submit a notarized copy of the Public Hearing Minutes to document comments made at the public hearing. You will be required to submit a notarized copy of your Public Hearing Minutes as soon as they are available and before your application can be approved.

## **Notes or Quick Tips**

- Click <u>here</u> to see the requirement for TAB or Governing Board
- Click <u>here</u> for counties list that must publish a public hearing notice in English and other languages.

- ► <u>Public Hearing Notice</u>
- ► Public Hearing Affidavit
- ► Program Resolution
- Public Hearing Record
- Public Hearing Outreach
- Local Share Certification for Funding
- ► Public Hearing Meeting Minutes

# **Rural State Operating Funds Program**





STEP 6

## Organizing Submittal Materials

Pre-Application Phase

Application Phase

Contracting & Compliance Phase

#### Steps to Success

- 6-1. Review your Pre-Application Approval Letter received in Step 3. Gather additional materials noted in the letter as required for your FY26 RO Application and place in the file folder you created in 4-1.
- 6-2. Gather the additional materials noted below (click on the hyperlinks to the right in order to preview the submittal instructions for these documents) and place each in the file folder you created in 4-1:
  - Rural State Operating Grant (RO) Application
- 6-3. Upload all documents as instructed to your customized FY26 Application Submission Workspace.

#### **Notes or Quick Tips**

If your Public Hearing Meeting Minutes are draft and have not been approved by your local Governing Board, you may submit a draft copy of minutes with your application. If this is the case, you must submit an approved official copy of your minutes through EBS when they become available.

- ► <u>Smartsheet Quick Reference Guide</u>
- ► Rural State Operating Grant (RO) Application

# **Rural State Operating Funds Program**





STEP 7

**EBS Application Submittal** 

Pre-Applicatior Phase Application Phase

Contracting & Compliance Phase

#### Steps to Success

- 7-1. Access the EBS portal by using the URL <a href="https://www.ebs.nc.gov/irj/portal">https://www.ebs.nc.gov/irj/portal</a>. Enter your EBS User ID and Password, then click 'Log On' (see note to the right if you have trouble logging in). Access your FY26 RO Application by clicking 'New Application' to access the search application pop-up. Click 'Search'. Select the 'P2026\_RO'
- 7-2. Ensure all contact information is correctly entered into EBS so that, through subsequent steps, your agreement can be quickly and correctly routed for signatures (see note to the right).
- 7-3. In the online budget in your EBS application, submit budgeted numbers as approved by your board in Step 5. Complete the online budget in your EBS application (see note to the right for detailed EBS instructions). Click 'Check' to ensure you have completed all required fields. Click 'Save' to save your work.
- 7-4. Once you are satisfied with all of the entries in your EBS application and you require no further revisions, click 'Submit' in order to finalize your FY26 RO EBS application. Await further instructions from NCDOT or contact your RGS to continue on to Step 8.



You no longer need to attach documents from Step 6 to the EBS portal. Your RGS will review the documents through Application Submission Workspace.

#### **Notes or Quick Tips**

- If you forget your EBS User ID, Password, or PIN number, call the NCDOT Help Desk at (919) 707-7000 or 1-800-368-2778. Please let the Help Desk technician know that you are an external user for EBS. You will be asked to provide the security code that you entered on the security form.
- To ensure that the application approval and agreement is routed correctly for your organization's signatures, enter the contact information for (1) the main application contact (likely yourself); (2) the authorized official for signatures; and (3) the local clerk to your Governing Board who can attest the authorized signature. Contact Faye McCullen if there are any changes so that NCDOT's Authorized Official Database can be updated.
- Your Approved 'Proposed Project Funding' total should match the anticipated allocation amount identified in Step 4, whereas your federal, NCDOT, and local amounts should match the percentage of the expenditure type you have chosen as identified in Part 1.2.2.1
- Click <u>here</u> for the FY26 RO EBS PDF budget application form

# **Rural State Operating Funds Program**



STEP 8

## Federal and State Certifications & Assurances

Pre-Application

Application Phase Contracting & Compliance Phase

#### Steps to Success

- 8-1. Await an email from IMD with the following attached documents (typically these will arrive after the first of the year):
  - Federal Certifications and Assurances
  - Applicant and Attorney Affirmations
  - Certifications and Restrictions on Lobbying
  - Special Section 5333(b) Warranty
  - Certification of Equivalent Service (if applicable)
- 8-2. Present all documentation to the local governing board for approval within 90 days.
- 8-3. Upload the documents to FY26 Application Submission Workspace.

#### **Notes or Quick Tips**

If your organization has a vehicle fleet you will need to submit "Certification of Equivalent Service" if either (a) you are purchasing a non-lift equipped vehicle, or (b) your fleet includes at least one (1) non-lift equipped vehicle.

#### Resources and Links

► Certifications and Assurances

# **Rural State Operating**






## STEP 9

## **Electronic Agreement Signature**

#### Steps to Success

- 9-1. Verify that the Delegation of Authority (DoA) form submitted in Step 2 is updated with the correct contact. If not, revise. (see Resources and Links to the right for access to the DoA Smartsheet form).
- 9-2. Access your draft agreement by awaiting an email notification from DocuSign; the agreement will come to you for electronic signature only after NCDOT's BOT has approved a program of projects and NCDOT leadership has reviewed a draft agreement. (See note to the right if your organization's legal counsel rejects use of NCDOT's DocuSign). NOTE OF CAUTION: If you apply for multiple funding sources from NCDOT, you will receive multiple different contracts that each need to be signed in order to receive a notice to proceed (NTP) to expend funds. For FY26 RO funds, check that you have received and duly process the FY26 RO agreement for your organization.
- 9-3. A signatory authority from your organization must electronically sign the agreement using DocuSign as instructed in the email from DocuSign referenced in 9-2. This signature must also be attested by your local Governing Board's clerk. After the signature has been electronically submitted, it will automatically be routed for further NCDOT signatures.
- 9-4. The application will now be reviewed by NCDOT again prior to final approval of the agreement. After approval, an email notification from DocuSign will be sent to you. This email will contain a finalized Agreement ID along with the agreement.



**Contracting &** Compliance Phase


#### **Notes or Quick Tips**

 Does your organization have issues with NCDOT's DocuSign process? If so, contact the NCDOT Accounting Specialist assigned to your organization (their name and contact information can be found in the email you received from DocuSign).

#### Resources and Links

► <u>Delegation of Authority Form Instructions</u>

# **Rural State Operating Funds Program**





STEP 10

# **Prepare Workplan to Ensure Grant Agreement Compliance**

Pre-Application Phase Application
Phase

Contracting & Compliance Phase

#### Steps to Success


- 10-1. After receipt of your approved executed agreement through DocuSign (9-4), complete the activities below to prepare for program auditing before expenditure of any grant funds. Completion of the activities outlined in Step 10 will include a review and potentially a revision to your internal organizational workplan.
- 10-2. Implement automated scheduling software or ensure your existing automated scheduling software is in compliance with state requirements.
- 10-3. Update EAM (formerly known as AssetWorks) and implement a workplan to ensure 80% or greater continued compliance.
- 10-4. Implement a workplan to ensure invoices are submitted on a monthly or quarterly basis.
- 10-5. Prepare for grant oversight by IMD. Refer to the Business Guide for additional information (see Resources and Links to the right).
- 10-6. Review procurement guidance to ensure all procurement processes follow state and federal standards (see note to the right).
- 10-7. Review your Safety and Security Plan. Identify your Safety Officer and Accountable Executive and ensure they are prepared to lead Safety and Security activities as outlined in your Safety and Security Plan.
- 10-8. Ensure compliance with Federal Drug & Alcohol Testing Requirements.

#### **Notes or Quick Tips**

- Do NOT expend funds without a signed agreement (see Step 9-4) and explicit approval from NCDOT.
- Procurement and third party contracting activities are primarily the responsibility of the sub-recipient and must be completed according to federal and state guidelines. All procurements >\$10,000 must be reviewed and approved by NCDOT's procurement section in order to be eligible for reimbursement.

- ► NCDOT Business Guide
- ▶ Procurement Guidance

**Rural State Operating Funds Program** 



Aug

STEP 11

## **Expend Grant Funds**

Pre-Application Phase

Application Phase Contracting & Compliance Phase

#### Steps to Success

- 11-1. After receipt of your approved executed agreement through DocuSign (9-4), and preparation of your internal organizational workplan through Step 10, expend grant funds according to approved budget and agreement.
- 11-2. Follow your updated internal organizational workplan to ensure grant agreement compliance and to prepare for NCDOT program auditing.

#### **Notes or Quick Tips**

■ Do NOT expend funds without a signed agreement (see Step 9-4) and explicit approval from NCDOT.

# **Rural State Operating Funds Program**



STEP 12

**Submit Claims** 

Pre-Application
Phase

Applicatior Phase Contracting & Compliance Phase

#### Steps to Success

- 12-1. Access the EBS portal by using the URL <a href="https://www.ebs.nc.gov/irj/portal">https://www.ebs.nc.gov/irj/portal</a>. Enter your EBS User ID and Password, then click 'Log On' (see note to the right if you have trouble logging in).
- 12-2. Click 'PTD Claim' to access 'Request for Reimbursement' page. Click 'Create' button to submit a new claim.
- 12-3. Complete the blank items in the Claim Form to include: the invoice number, date prepared, invoice period, final invoice (yes or no), DBE/ MBE/WBE information, Expenses, and Revenue and Other Sources for Local Share Amount, Click 'Save'.
- 12-4. Prepare all required claim attachments correctly (See note to the right for detailed instructions on submittal of claim attachments). Attach all claim documents on "Attachment and Submit" tab by clicking '+' on 'Attachments' panel.
- 12-5. Click the check box beside "The information supplied in this claim is true to the best of my knowledge, and conforms with the terms and conditions of this agreement."
- 12-6. Click 'Check' to validate all entries. Click 'Submit'.
- 12-7. The required Project Progress Report will be submitted as part of the claim process in EBS. This report is now an automated action within each claim, noting information, included but limited to, the status of project milestones and anticipated dates for completion.


## **Notes or Quick Tips**

- If you forget your EBS User ID, Password, or PIN number, call the NCDOT Help Desk at (919) 707-7000 or 1-800-368-2778. Please let the Help Desk technician know that you are an external user for EBS. You will be asked to provide the security code that you entered on the security form.
- Click <u>here</u> for detailed instructions on the preparation of documentation (attachments) for your claims.
- Do NOT expend funds without a signed agreement (see Step 9-4) and explicit approval from NCDOT.

#### Resources and Links

► <u>Fiori Training Material - How to submit a claim in</u> the Grant Management System

## **Travelers' Aid Program**



Pre-Application Phase

Application Phase Contracting & Compliance Phase

Apr

## STEP 1

Pre-Application Registration Form

#### Steps to Success



If you have submitted this Pre-Application Registration Form for any other FY26 application you can skip directly to Step 4.

- 1-1. Access the FY26 Unified Grant Application Pre-Application Registration Form by clicking <a href="here">here</a>.
- 1-2. Complete all the required fields in the form and hit submit in order to be registered as a pre-applicant for FY26. If you have any trouble accessing this form, contact your RGS (see note to the right if you need assistance identifying contact information for your RGS).
- 1-3. Await an email from NCDOT with the subject line "FY26 Unified Grant Application Pre-Application Registration". This email will contain three key pieces of information:
  - (1) Confirmation of your registration as a pre-applicant.
  - (2) Contact information for your assigned RGS who will also be cc'd on the email.
  - (3) A hyperlink to a customized FY26 Application Submission Workspace assigned specifically to your organization. Note that this hyperlink is specifically customized to your organization and will allow you to upload information and documents specifically to your organization's digital file. Your FY26 Application Submission Workspace will include instructions for all of your required submittals.

## **Notes or Quick Tips**

- If you cannot complete the Pre-Application by the due date, June 3, 2024, you can request a deadline exemption by providing the details (e.g. documents need approval from the board of commissioners) in the Part 3 of the Pre-Application Registration Form. Your RGS will inform you whether you are approved for the exemption or not.
- If you are not the only contact who will be uploading documents for the Pre-Application, you can and should note this in the Pre-Application Registration form.
- New Applicants who want to apply for a funding program must receive a favorable pre-award audit.

- ► <u>FY26 Unified Grant Application Pre-Application</u> Registration Form
- ► Regional Grant Specialist Contact Information

## **Travelers' Aid Program**



Pre-Application Phase

Application Phase Contracting & Compliance Phase

## May

## STEP 2

## **Gathering Pre-Application Materials**

#### Steps to Success


- 2-1. On <u>UGA webpage</u> you will find the link to the Mater Document zipped folder. This zipped folder contains templates for the required FY26 Unified Grant Application Pre-Application Documents.
- 2-2. Create a file folder on your server named "YOURSYSTEMNAME FY26 Unified Grant Application Pre-Application Documents".
- 2-3. Click on each of the hyperlinks to the right in order to preview the submittal instructions for each document/set of documents for your FY26 Unified Grant Application Pre-Application Documents submittal. Prepare documents for each as instructed.
- 2-4. Save each document prepared as described in Step 2-3 in the folder created in Step 2-2.
  - Transportation Advisory Board Composition
  - Conflict of Interest Policy
  - UEI Annual Registration
- 2-5. Ensure you submitted the following information through the FY26 Pre-Application Materials Smartsheet using this <u>link</u>. You will receive emails with prepopulated PDF forms from your RGS for signature.
  - DBE Certification Form
  - Equal Employment Opportunity (EEO) Form
  - Title VI Certification
  - Delegation of Authority
  - Anticipated DBE/MBE/WBE/HUB Vendor Award
- 2-6. If you are a non-profit, click here to identify the list of documents that are additionally required for you to save in this folder.

## **Notes or Quick Tips**

Unless otherwise noted, Pre-Application
 Documents are not archived from prior annual submittals and must be submitted annually.

- ► Requirement for TAB or Governing Board
- ► <u>Transportation Advisory Board Composition List Instructions</u>
- ► Conflict of Interest Policy Instructions
- ► <u>UEI Annual Registration Instructions</u>
- ▶ DBE Certification Form Instructions
- ► Equal Employment Opportunity (EEO) Form
- ► <u>Title VI Certification Instructions</u>
- Delegation of Authority Form Instructions
- ► Anticipated DBE/MBE/WBE/HUB Vendor Award Instructions
- ► Non-Profit Additional Required Submittals

## **Travelers' Aid Program**



May

STEP 3

**Pre-Application Submittal** 

#### Steps to Success

- 3-1. Upload all documents as instructed on your customized FY26 Application Submission Workspace. IMD will be notified each time you upload a new or revised document and will provide comments if any changes are required through your customized FY26 Application Submission Workspace. (see Resources and Links to the right if you need assistance uploading documents to a Smartsheet grid).
- 3-2. You have now completed the submittal of your FY26 Unified Grant Application Pre-Application – await further instructions from your RGS with a Pre-Application Approval Letter.


**Pre-Application Phase** 

#### **Notes or Quick Tips**

■ If you need to make any changes on your FY26 Unified Grant Application Pre-Application document submittals you can make revisions directly in your FY26 Application Submission Workspace by clicking the direct link to your FY26 Application Submission Workspace from the email received in Step 1-3.

- ► Regional Grant Specialist Contact Information
- ► Smartsheet Quick Reference Guide

## **Travelers' Aid Program**



Pre-Application

Application Phase

Contracting & Compliance Phase



STEP 4

# Coordination for Application Development

#### Steps to Success


- 4-1. Create a file folder on your server named "YourSystemName.FY26.Travelers' Aid Application"
- 4-2. Check to confirm that you have the required EBS Access. Access the EBS portal by using the URL <a href="https://www.ebs.nc.gov/irj/portal">https://www.ebs.nc.gov/irj/portal</a>. Enter your EBS User ID and Password, then click 'Log On' (see note to the right if you have trouble logging in).
- 4-3. Identify your organization's FY26 Travelers' Aid reimbursement requests (note that funding is not guaranteed until programmed and is only partially reimbursed). Use this information to identify your desired Travelers' Aid expenditures by G-Code and applicable local, state, and federal match allocations (see Part 1.2.2.1 for additional assistance).
- 4-4. Draft the Public Transportation Program Resolution and applicable attachments towards obtaining your local Governing Body's approval for signed and notarized submittal by the application deadline (Click on the hyperlink to the right in order to preview the submittal instructions for this document).
- 4-5. Draft and publish your public hearing notice in advance of the public hearing held during your local Governing Body's upcoming meeting (Click on the hyperlink to the right in order to preview the submittal instructions for this document).
- 4-6. As a recommended but optional activity, prepare to bring the Public Transportation Program Resolution and applicable attachments for consideration to your upcoming TAB meeting for feedback in advance of your local Governing Body's meeting and public hearing.

## **Notes or Quick Tips**

- If you forget your User ID, Password, or PIN number, call the NCDOT Help Desk at (919) 707-7000 or 800-368-2778. Please let the Help Desk technician know that you are an external user for the Grants System. You will be asked to provide the security code that you entered on the security form.
- If you need help identifying which G-Codes to use, return to 2.2 Eligible Expenses.

- ► <u>Public Hearing Notice</u>
- ► Program Resolution

## **Travelers' Aid Program**



Pre-Application

Application Phase

Contracting & Compliance Phase



STEP 5

## TAB Meeting & Governing Board Authorization

#### Steps to Success

- 5-1. Conduct your TAB Meeting (optional but recommended, see Step 4-6) and obtain TAB approvals towards forwarding the draft Public Transportation Program Resolution and applicable attachments to your local Governing Board.
- 5-2. Host a public hearing (as advertised through Step 4) and obtain approval of your draft Public Transportation Program Resolution and applicable attachments from your local Governing Board. The Program Resolution, Public Hearing Record, and Public Hearing Notice must all have notarized signatures (see note to the right for detailed instructions on preparing for and appropriately documenting your public hearing and obtaining your local Governing Body's necessary approvals).
- 5-3. Prepare the local Governing Board approval documentation as outlined below (click on the hyperlinks to the right in order to preview the submittal instructions for these documents) and place in the file folder you created in 4-1:
  - Public Hearing Notice
  - Public Hearing Affidavit
  - Program Resolution
  - Public Hearing Record
  - Public Hearing Outreach
  - Local Share Certification for Funding
  - Public Hearing Meeting Minutes
- 5-4. Continue on to Step 6; however, continue to prepare to submit a notarized copy of the Public Hearing Minutes to document comments made at the public hearing. You will be required to submit a notarized copy of your Public Hearing Minutes as soon as they are available and before your application can be approved.

## **Notes or Quick Tips**

- Click <u>here</u> to see the requirement for TAB or Governing Board
- Click <u>here</u> for counties list that must publish a public hearing notice in English and other languages.

- ► <u>Public Hearing Notice</u>
- ► Public Hearing Affidavit
- ► Program Resolution
- Public Hearing Record
- Public Hearing Outreach
- Local Share Certification for Funding
- ► Public Hearing Meeting Minutes

## **Travelers' Aid Program**





STEP 6

## Organizing Submittal Materials

Pre-Application Phase

Application Phase

Contracting & Compliance Phase

#### Steps to Success


- 6-1. Review your Pre-Application Approval Letter received in Step 3. Gather additional materials noted in the letter as required for your FY26 Travelers' Aid Application and place in the file folder you created in 4-1.
- 6-2. Gather the additional materials noted below (click on the hyperlinks to the right in order to preview the submittal instructions for these documents) and place each in the file folder you created in 4-1:
  - Project Funding Justification Form
  - Project Description
  - Local Funding Commitment Form
- 6-3. Upload all documents as instructed to your customized FY26 Application Submission Workspace.

#### **Notes or Quick Tips**

- If your Public Hearing Meeting Minutes are draft and have not been approved by your local Governing Board, you may submit a draft copy of minutes with your application. If this is the case, you must submit an approved official copy of your minutes through EBS when they become available.
- Optional materials such as charts/graphs, route schedules, pictures, etc. can help illustrate your funding needs. Consider attaching any of these optional submittal materials to strengthen your application.

- ► <u>Smartsheet Quick Reference Guide</u>
- Project Funding Justification Form
- ► Project Description
- ► Local Funding Commitment Form

## **Travelers' Aid Program**





STEP 7

EBS Application Submittal Pre-Application
Phase

Application Phase

Contracting & Compliance Phase

#### Steps to Success

- 7-1. Access the EBS portal by using the URL <a href="https://www.ebs.nc.gov/irj/portal">https://www.ebs.nc.gov/irj/portal</a>. Enter your EBS User ID and Password, then click 'Log On' (see note to the right if you have trouble logging in). Access your FY26 Travelers' Aid Application by clicking 'New Application' to access the search application pop-up. Click 'Search'. Select the 'P2026\_Travelers' Aid'
- 7-2. Ensure all contact information is correctly entered into EBS so that, through subsequent steps, your agreement can be quickly and correctly routed for signatures (see note to the right).
- 7-3. In the online budget in your EBS application, submit budgeted numbers as approved by your board in Step 5. Complete the online budget in your EBS application (see note to the right for detailed EBS instructions). Click 'Check' to ensure you have completed all required fields. Click 'Save' to save your work.
- 7-4. Once you are satisfied with all of the entries in your EBS application and you require no further revisions, click 'Submit' in order to finalize your FY26 Travelers' Aid EBS application. Await further instructions from NCDOT or contact your RGS to continue on to Step 8.




You no longer need to attach documents from Step 6 to the EBS portal. Your RGS will review the documents through Application Submission Workspace.

#### **Notes or Quick Tips**

- If you forget your EBS User ID, Password, or PIN number, call the NCDOT Help Desk at (919) 707-7000 or 1-800-368-2778. Please let the Help Desk technician know that you are an external user for EBS. You will be asked to provide the security code that you entered on the security form.
- To ensure that the application approval and agreement is routed correctly for your organization's signatures, enter the contact information for (1) the main application contact (likely yourself); (2) the authorized official for signatures; and (3) the local clerk to your Governing Board who can attest the authorized signature. Contact Faye McCullen if there are any changes so that NCDOT's Authorized Official Database can be updated.
- Your Approved 'Proposed Project Funding' total should match the anticipated allocation amount identified in Step 4, whereas your federal, NCDOT, and local amounts should match the percentage of the expenditure type you have chosen as identified in Part 1.2.2.1
- Click <u>here</u> for the FY26 Travelers' Aid EBS PDF budget application form

## **Travelers' Aid Program**





STEP 8

## Federal and State Certifications & Assurances

Pre-Application Phase

Application Phase Contracting & Compliance Phase

#### Steps to Success

- 8-1. Await an email from IMD with the following attached documents (typically these will arrive after the first of the year):
  - Federal Certifications and Assurances
  - Applicant and Attorney Affirmations
  - Certifications and Restrictions on Lobbying
  - Special Section 5333(b) Warranty
  - Certification of Equivalent Service (if applicable)
- 8-2. Present all documentation to the local governing board for approval within 90 days.
- 8-3. Upload the documents to FY26 Application Submission Workspace.


#### **Notes or Quick Tips**

■ If your organization has a vehicle fleet you will need to submit "Certification of Equivalent Service" if either (a) you are purchasing a non-lift equipped vehicle, or (b) your fleet includes at least one (1) non-lift equipped vehicle.

#### Resources and Links

► Certifications and Assurances

## **Travelers' Aid Program**



Apr May Jun Jul

STEP 9

**Electronic Agreement Signature** 

Pre-Application
Phase

Application Phase Contracting & Compliance Phase

#### Steps to Success

- 9-1. Verify that the Delegation of Authority (DoA) form submitted in Step 2 is updated with the correct contact. If not, revise. (see Resources and Links to the right for access to the DoA Smartsheet form).
- 9-2. Access your draft agreement by awaiting an email notification from DocuSign; the agreement will come to you for electronic signature only after NCDOT's BOT has approved a program of projects and NCDOT leadership has reviewed a draft agreement. (See note to the right if your organization's legal counsel rejects use of NCDOT's DocuSign). NOTE OF CAUTION: If you apply for multiple funding sources from NCDOT, you will receive multiple different contracts that each need to be signed in order to receive a notice to proceed (NTP) to expend funds. For FY26 Travelers' Aid funds, check that you have received and duly process the FY26 Travelers' Aid agreement for your organization.
- 9-3. A signatory authority from your organization must electronically sign the agreement using DocuSign as instructed in the email from DocuSign referenced in 9-2. This signature must also be attested by your local Governing Board's clerk. After the signature has been electronically submitted, it will automatically be routed for further NCDOT signatures.
- 9-4. The application will now be reviewed by NCDOT again prior to final approval of the agreement. After approval, an email notification from DocuSign will be sent to you. This email will contain a finalized Agreement ID along with the agreement.


## **Notes or Quick Tips**

Does your organization have issues with NCDOT's DocuSign process? If so, contact the NCDOT Accounting Specialist assigned to your organization (their name and contact information can be found in the email you received from DocuSign).

#### Resources and Links

► <u>Delegation of Authority Form Instructions</u>

**Travelers' Aid Program** 





STEP 10

**Prepare Workplan to Ensure Grant Agreement Compliance** 

Pre-Application
Phase

Application Phase Contracting & Compliance Phase

### Steps to Success

10-1. If Travelers' Aid is your only NCDOT Public Transportation Grant Application for FY26, you may skip ahead to Step 11.

## **Travelers' Aid Program**





## STEP 11

## **Expend Grant Funds**

Pre-Application
Phase

Application Phase Contracting & Compliance Phase

### Steps to Success

- 11-1. After receipt of your approved executed agreement through DocuSign (9-4), expend grant funds according to approved budget and agreement.
- 11-2. Follow your updated internal organizational workplan to ensure grant agreement compliance and to prepare for NCDOT program auditing.

### **Notes or Quick Tips**

■ Do NOT expend funds without a signed agreement (see Step 9-4) and explicit approval from NCDOT.

### **Travelers' Aid Program**



Aug

**STEP 12** 

**Submit Claims** 

Pre-Application Phase Application Phase Contracting & Compliance Phase

### Steps to Success


- 12-1. Access the EBS portal by using the URL <a href="https://www.ebs.nc.gov/irj/portal">https://www.ebs.nc.gov/irj/portal</a>. Enter your EBS User ID and Password, then click 'Log On' (see note to the right if you have trouble logging in).
- 12-2. Click 'PTD Claim' to access 'Request for Reimbursement' page. Click 'Create' button to submit a new claim.
- 12-3. Complete the blank items in the Claim Form to include: the invoice number, date prepared, invoice period, final invoice (yes or no), DBE/ MBE/WBE information, Expenses, and Revenue and Other Sources for Local Share Amount, Click 'Save'.
- 12-4. Prepare all required claim attachments correctly inclduing Travelers' Aid Project Analysis (See note to the right for detailed instructions on submittal of claim attachments). Attach all claim documents on "Attachment and Submit" tab by clicking '+' on 'Attachments' panel.
- 12-5. Click the check box beside "The information supplied in this claim is true to the best of my knowledge, and conforms with the terms and conditions of this agreement."
- 12-6. Click 'Check' to validate all entries. Click 'Submit'.
- 12-7. The required Project Progress Report will be submitted as part of the claim process in EBS. This report is now an automated action within each claim, noting information, included but limited to, the status of project milestones and anticipated dates for completion.

### **Notes or Quick Tips**

- If you forget your EBS User ID, Password, or PIN number, call the NCDOT Help Desk at (919) 707-7000 or 1-800-368-2778. Please let the Help Desk technician know that you are an external user for EBS. You will be asked to provide the security code that you entered on the security form.
- Click <u>here</u> for detailed instructions on the preparation of documentation (attachments) for your claims.
- Do NOT expend funds without a signed agreement (see Step 9-4) and explicit approval from NCDOT.

- ► <u>Travelers' Aid Project Analysis</u>
- ► <u>Fiori Training Material How to submit a claim in</u> the Grant Management System

## **Urban State Match Program**



Pre-Application Phase

Application
Phase

Contracting & Compliance Phase

Apr

STEP 1

**Pre-Application Registration Form** 

#### Steps to Success




Application should be summitted only when receiving a vehicle during this fiscal year.

1-1. If Urban State Match is your only NCDOT Public Transportation Grant Application for FY26, you may skip ahead to Step 4. If you are applying to other FY26 Unified Grant Application programs through NCDOT for public transportation funding, you may be required to complete a preapplication through those other programs (see "Part 3.3 Fund-Specific Grant Application Processes" for other applicable FY26 programs)

### **Notes or Quick Tips**

 New Applicants who want to apply for a funding program must receive a favorable pre-award audit.

**Urban State Match Program** 



May

STEP 2

**Gathering Pre-Application Materials** 

Pre-Application Phase


Application
Phase

Contracting & Compliance Phase

### Steps to Success

2-1. If Urban State Match is your only NCDOT Public Transportation Grant Application for FY26, you may skip ahead to Step 4. If you are applying to other FY26 Unified Grant Application programs through NCDOT for public transportation funding, you may be required to complete a pre-application through those other programs (see "Part 3.3 Fund-Specific Grant Application Processes" for other applicable FY26 programs)

**Urban State Match Program** 



May

STEP 3

**Pre-Application Submittal** 


Pre-Application Phase

Application Phase Contracting & Compliance Phase

### Steps to Success

3-1. If Urban State Match is your only NCDOT Public Transportation Grant Application for FY26, you may skip ahead to Step 4. If you are applying to other FY26 Unified Grant Application programs through NCDOT for public transportation funding, you may be required to complete a preapplication through those other programs (see "Part 3.3 Fund Specific Grant Application Processes" for other applicable FY26 programs)

## **Urban State Match Program**





STEP 4

## Coordination for Application Development

Pre-Applicatior Phase Application Phase

Contracting & Compliance Phase

### Steps to Success

- 4-1. Create a file folder on your server named "YourSystemName.FY26.Urban State Match Application"
- 4-2. Check to confirm that you have the required EBS Access. Access the EBS portal by using the URL <a href="https://www.ebs.nc.gov/irj/portal">https://www.ebs.nc.gov/irj/portal</a>. Enter your EBS User ID and Password, then click 'Log On' (see note to the right if you have trouble logging in).
- 4-3. Identify your organization's total list of FY26 Urban State Match reimbursement requests. Complete a separate application for each request (note that you will be required to list the priority rank of each request in each application). Note that funding is not guaranteed. Use this information to identify your desired Urban State Match expenditures by M-Code and applicable local, state, and federal match allocations (see Part 1.2.2.1 for additional assistance).
- 4-4. Draft the Public Transportation Program Resolution and applicable attachments towards obtaining your local Governing Body's approval for signed and notarized submittal by the application deadline (Click on the hyperlink to the right in order to preview the submittal instructions for this document).


### **Notes or Quick Tips**

- If you forget your User ID, Password, or PIN number, call the NCDOT Help Desk at (919) 707-7000 or 800-368-2778. Please let the Help Desk technician know that you are an external user for the Grants System. You will be asked to provide the security code that you entered on the security form.
- If you need help identifying which M-Codes to use, return to 2.2 Eligible Expenses.

#### Resources and Links

► Program Resolution

## **Urban State Match Program**





STEP 5

**TAB Meeting & Governing Board Authorization** 

Pre-Application Phase

Application Phase

Contracting & Compliance Phase


### Steps to Success

- 5-1. Obtain approval of your draft Public Transportation Program Resolution and applicable attachments from your local Governing Board. The Program Resolution must have notarized signatures.
- 5-2. Prepare the local Governing Board approval documentation as outlined below (click on the hyperlinks to the right in order to preview the submittal instructions for these documents) and place in the file folder you created in 4-1:
  - Program Resolution

#### Resources and Links

► Program Resolution

# **Urban State Match Program**





STEP 6

Organizing Submittal Materials Pre-Application
Phase

Application Phase

Contracting & Compliance Phase

### Steps to Success

- 6-1. Gather the additional materials noted below (click on the hyperlinks to the right in order to preview the submittal instructions for these documents), and place each in the file folder you created in 4-1:
  - Urban State Match Request Form
  - Local Funding Commitment Form
  - Copy of TrAMS Application
- 6-2. Complete/gather the following documents as needed (see note to the right for further details on the requirements for these documents).
  - Feasibility Study (Facility Project)
  - Facility Insurance Verification
  - Vehicle Purchase Orders (If locally funded only)
  - Sub-recipient Request
- 6-3. Zip your folder named "YourSystemName.FY26.Urban State Match Application" in preparation for attachment to your Urban State Match application submittal.

### **Notes or Quick Tips**

 Optional materials such as charts/graphs, route schedules, letter of support, pictures, marketing plan, etc. can help illustrate your funding needs.
 Consider attaching any of these optional submittal materials to strengthen your application.

- ► <u>Smartsheet Quick Reference Guide</u>
- Urban State Match Request Form
- Local Funding Commitment Form
- Feasibility Study (Facility Project)
- Facility Insurance Verification
- ► <u>Vehicle Purchase Orders (If locally funded only)</u>
- ► Sub-recipient Request

## **Urban State Match Program**





STEP 7

EBS Application Submittal

Pre-Applicatior Phase Application Phase

Contracting & Compliance Phase

### Steps to Success

- 7-1. Access the EBS portal by using the URL <a href="https://www.ebs.nc.gov/irj/portal">https://www.ebs.nc.gov/irj/portal</a>. Enter your EBS User ID and Password, then click 'Log On' (see note to the right if you have trouble logging in). Access your FY26 Urban State Match Application by clicking 'New Application' to access the search application pop-up. Click 'Search'. Select the 'P2026\_Urban State Match'
- 7-2. Ensure all contact information is correctly entered into EBS so that, through subsequent steps, your agreement can be quickly and correctly routed for signatures (see note to the right).
- 7-3. In the online budget in your EBS application, submit budgeted numbers as approved by your board in Step 5. Complete the online budget in your EBS application (see note to the right for detailed EBS instructions). Click 'Check' to ensure you have completed all required fields. Click 'Save' to save your work.
- 7-4. Once you are satisfied with all of the entries in your EBS application and you require no further revisions, click 'Submit' in order to finalize your FY26 Urban State Match EBS application. You will now need to prepare to submit required application attachments.
- 7-5. Click 'Grants Home'. Click 'Review Application'. Click 'Search'. Select your FY26 Urban State Match Application. Click 'Attachment' from the toolbar. Click 'Browse' and then select 'Other'. Navigate to the location of the FY26 Urban State Match Documents zipped folder that you created in Step 6 on your server and doubleclick to upload this zipped folder. Select 'Attach'. Click 'Grants Home' to start the workflow process. You have now completed the submittal of your FY26 Urban State Match Application in EBS await further instructions from NCDOT or contact your RGS to continue on to Step 8.

### **Notes or Quick Tips**

- If you forget your EBS User ID, Password, or PIN number, call the NCDOT Help Desk at (919) 707-7000 or 1-800-368-2778. Please let the Help Desk technician know that you are an external user for EBS. You will be asked to provide the security code that you entered on the security form.
- To ensure that the application approval and agreement is routed correctly for your organization's signatures, enter the contact information for (1) the main application contact (likely yourself); (2) the authorized official for signatures; and (3) the local clerk to your Governing Board who can attest the authorized signature. Contact Faye McCullen if there are any changes so that NCDOT's Authorized Official Database can be updated.
- If requesting a vehicle(s) the year, Local ID, and VIN of all vehicles being replaced and their replacements should be attached to your EBS application.
- Ensure the grant is marked as Non-Billable in EBS.
- Click <u>here</u> for the FY26 Urban State Match EBS PDF budget application form

## **Urban State Match Program**





STEP 8

## Federal and State Certifications & Assurances

Pre-Application Phase

Application Phase Contracting & Compliance Phase

### Steps to Success

- 8-1. Await an email from IMD with the following attached documents (typically these will arrive after the first of the year):
  - Federal Certifications and Assurances
  - Applicant and Attorney Affirmations
  - Certifications and Restrictions on Lobbying
  - Special Section 5333(b) Warranty
  - Certification of Equivalent Service (if applicable)
- 8-2. Present all documentation to the local governing board for approval within 90 days.
- 8-3. Upload the documents to EBS.


### **Notes or Quick Tips**

If your organization has a vehicle fleet you will need to submit "Certification of Equivalent Service" if either (a) you are purchasing a non-lift equipped vehicle, or (b) your fleet includes at least one (1) non-lift equipped vehicle.

#### Resources and Links

► Certifications and Assurances

## **Urban State Match Program**





STEP 9

## **Electronic Agreement Signature**

Pre-Application Phase

Application Phase Contracting & Compliance Phase


### Steps to Success

- 9-1. Access your draft agreement by awaiting an email notification from DocuSign; the agreement will come to you for electronic signature only after NCDOT's BOT has approved a program of projects and NCDOT leadership has reviewed a draft agreement. (See note to the right if your organization's legal counsel rejects use of NCDOT's DocuSign). NOTE OF CAUTION: If you apply for multiple funding sources from NCDOT, you will receive multiple different contracts that each need to be signed in order to receive a notice to proceed (NTP) to expend funds. For FY26 Urban State Match funds, check that you have received and duly process the FY26 Urban State Match agreement for your organization.
- 9-2. A signatory authority from your organization must electronically sign the agreement using DocuSign as instructed in the email from DocuSign referenced in 9-1. This signature must also be attested by your local Governing Board's clerk. After the signature has been electronically submitted, it will automatically be routed for further NCDOT signatures.
- 9-3. The application will now be reviewed by NCDOT again prior to final approval of the agreement. After approval, an email notification from DocuSign will be sent to you. This email will contain a finalized Agreement ID along with the agreement.

### **Notes or Quick Tips**

Does your organization have issues with NCDOT's DocuSign process? If so, contact the NCDOT Accounting Specialist assigned to your organization (their name and contact information can be found in the email you received from DocuSign).

**Urban State Match Program** 





STEP 10

**Prepare Workplan to Ensure Grant Agreement Compliance** 


Pre-Application Phase

Application Phase Contracting & Compliance Phase

### Steps to Success

10-1. If Urban State Match is your only NCDOT Public Transportation Grant Application for FY26, you may skip ahead to Step 11.

**Urban State Match Program** 





STEP 11

**Expend Grant Funds** 

Pre-Application Phase Application Phase Contracting & Compliance Phase


### Steps to Success

- 11-1. After receipt of your approved executed agreement through DocuSign (9-3), expend grant funds according to approved budget and agreement.
- 11-2. Follow your updated internal organizational workplan to ensure grant agreement compliance and to prepare for NCDOT program auditing.

### **Notes or Quick Tips**

■ Do NOT expend funds without a signed agreement (see Step 9-3) and explicit approval from NCDOT.

# **Urban State Match Program**





**STEP 12** 

**Submit Claims** 

Pre-Applicatior Phase Application Phase Contracting & Compliance Phase

### Steps to Success

- 12-1. Access the EBS portal by using the URL <a href="https://www.ebs.nc.gov/irj/portal">https://www.ebs.nc.gov/irj/portal</a>. Enter your EBS User ID and Password, then click 'Log On' (see note to the right if you have trouble logging in).
- 12-2. Click 'PTD Claim' to access 'Request for Reimbursement' page. Click 'Create' button to submit a new claim.
- 12-3. Complete the blank items in the Claim Form to include: the invoice number, date prepared, invoice period, final invoice (yes or no), DBE/ MBE/WBE information, Expenses, and Revenue and Other Sources for Local Share Amount, Click 'Save'.
- 12-4. Prepare all required claim attachments correctly (See note to the right for detailed instructions on submittal of claim attachments). Attach all claim documents on "Attachment and Submit" tab by clicking '+' on 'Attachments' panel.
- 12-5. Click the check box beside "The information supplied in this claim is true to the best of my knowledge, and conforms with the terms and conditions of this agreement."
- 12-6. Click 'Check' to validate all entries. Click 'Submit'.
- 12-7. The required Project Progress Report will be submitted as part of the claim process in EBS. This report is now an automated action within each claim, noting information, included but limited to, the status of project milestones and anticipated dates for completion.

### **Notes or Quick Tips**

- If you forget your EBS User ID, Password, or PIN number, call the NCDOT Help Desk at (919) 707-7000 or 1-800-368-2778. Please let the Help Desk technician know that you are an external user for EBS. You will be asked to provide the security code that you entered on the security form.
- Click <u>here</u> for detailed instructions on the preparation of documentation (attachments) for your claims.
- Do NOT expend funds without a signed agreement (see Step 9-3) and explicit approval from NCDOT.

#### Resources and Links

► Fiori Training Material - How to submit a claim in the Grant Management System

## Non-STI Rural Expansion Vehicle Program



Pre-Application Phase

Applicatior Phase Contracting & Compliance Phase

Apr

### STEP 1

Pre-Application Registration Form

### Steps to Success



If you have submitted this Pre-Application Registration Form for any other FY26 application you can skip directly to Step 4.


- 1-1. Access the FY26 Unified Grant Application Pre-Application Registration Form by clicking <a href="here">here</a>.
- 1-2. Complete all the required fields in the form and hit submit in order to be registered as a pre-applicant for FY26. If you have any trouble accessing this form, contact your RGS (see note to the right if you need assistance identifying contact information for your RGS).
- 1-3. Await an email from NCDOT with the subject line "FY26 Unified Grant Application Pre-Application Registration". This email will contain three key pieces of information:
  - (1) Confirmation of your registration as a pre-applicant.
  - (2) Contact information for your assigned RGS who will also be cc'd on the email.
  - (3) A hyperlink to a customized FY26 Application Submission Workspace assigned specifically to your organization. Note that this hyperlink is specifically customized to your organization and will allow you to upload information and documents specifically to your organization's digital file. Your FY26 Application Submission Workspace will include instructions for all of your required submittals.

### **Notes or Quick Tips**

- If you cannot complete the Pre-Application by the due date, June 3, 2024, you can request a deadline exemption by providing the details (e.g. documents need approval from the board of commissioners) in the Part 3 of the Pre-Application Registration Form. Your RGS will inform you whether you are approved for the exemption or not.
- If you are not the only contact who will be uploading documents for the Pre-Application, you can and should note this in the Pre-Application Registration form.
- New Applicants who want to apply for a funding program must receive a favorable pre-award audit.

- ► <u>FY26 Unified Grant Application Pre-Application</u> Registration Form
- ► Regional Grant Specialist Contact Information

# Non-STI Rural Expansion Vehicle Program



Pre-Application
Phase

Application Phase Contracting & Compliance Phase

### May

STEP 2

## **Gathering Pre-Application Materials**

### Steps to Success


- 2-1. On <u>UGA webpage</u> you will find the link to the Mater Document zipped folder. This zipped folder contains templates for the required FY26 Unified Grant Application Pre-Application Documents.
- 2-2. Create a file folder on your server named "YOURSYSTEMNAME FY26 Unified Grant Application Pre-Application Documents".
- 2-3. Click on each of the hyperlinks to the right in order to preview the submittal instructions for each document/set of documents for your FY26 Unified Grant Application Pre-Application Documents submittal. Prepare documents for each as instructed.
- 2-4. Save each document prepared as described in Step 2-3 in the folder created in Step 2-2.
  - Transportation Advisory Board Composition
  - Conflict of Interest Policy
  - UEI Annual Registration
- 2-5. Ensure you submitted the following information through the FY26 Pre-Application Materials Smartsheet using this <u>link</u>. You will receive emails with prepopulated PDF forms from your RGS for signature.
  - DBE Certification Form
  - Equal Employment Opportunity (EEO) Form
  - Title VI Certification
  - Delegation of Authority
  - Anticipated DBE/MBE/WBE/HUB Vendor Award
- 2-6. If you are a non-profit, click here to identify the list of documents that are additionally required for you to save in this folder.

### **Notes or Quick Tips**

 Unless otherwise noted, Pre-Application
 Documents are not archived from prior annual submittals and must be submitted annually.

- ► Requirement for TAB or Governing Board
- ► <u>Transportation Advisory Board Composition List Instructions</u>
- ► Conflict of Interest Policy Instructions
- ► <u>UEI Annual Registration Instructions</u>
- ▶ DBE Certification Form Instructions
- ► Equal Employment Opportunity (EEO) Form
- ► Title VI Certification Instructions
- ► <u>Delegation of Authority Form Instructions</u>
- ► Anticipated DBE/MBE/WBE/HUB Vendor Award Instructions
- ► Non-Profit Additional Required Submittals

# Non-STI Rural Expansion Vehicle Program



Pre-Application Phase

Application
Phase

Contracting & Compliance Phase



STEP 3

Pre-Application Submittal

### Steps to Success


- 3-1. Upload all documents as instructed on your customized FY26 Application Submission Workspace. IMD will be notified each time you upload a new or revised document and will provide comments if any changes are required through your customized FY26 Application Submission Workspace. (see Resources and Links to the right if you need assistance uploading documents to a Smartsheet grid).
- 3-2. You have now completed the submittal of your FY26 Unified Grant Application Pre-Application—await further instructions from your RGS with a Pre-Application Approval Letter.

### **Notes or Quick Tips**

■ If you need to make any changes on your
FY26 Unified Grant Application Pre-Application
document submittals you can make revisions
directly in your FY26 Application Submission
Workspace by clicking the direct link to your FY26
Application Submission Workspace from the email received in Step 1-3.

- ► Regional Grant Specialist Contact Information
- ► Smartsheet Quick Reference Guide

# Non-STI Rural Expansion Vehicle Program





Coordination for Application Development

Pre-Application Phase

Application Phase

Contracting & Compliance Phase

### Steps to Success


- 4-1. Create a file folder on your server named "YourSystemName.FY26.Non-STI Rural Application"
- 4-2. Check to confirm that you have the required EBS Access. Access the EBS portal by using the URL <a href="https://www.ebs.nc.gov/irj/portal">https://www.ebs.nc.gov/irj/portal</a>. Enter your EBS User ID and Password, then click 'Log On' (see note to the right if you have trouble logging in).
- 4-3. Identify your organization's FY26 Non-STI Vehicle Expansion reimbursement request for this application (note that funding is not guaranteed). Use this information to identify your desired Non-STI Rural Expansion Vehicle expenditures by G-Code and applicable local, state, and federal match allocations (see Part 1.2.2.1 for additional assistance).
- 4-4. Draft the Public Transportation Program Resolution and applicable attachments towards obtaining your local Governing Body's approval for signed and notarized submittal by the application deadline (Click on the hyperlink to the right in order to preview the submittal instructions for this document).
- 4-5. Draft and publish your public hearing notice in advance of the public hearing held during your local Governing Body's upcoming meeting (Click on the hyperlink to the right in order to preview the submittal instructions for this document).
- 4-6. As a recommended but optional activity, prepare to bring the Public Transportation Program Resolution and applicable attachments for consideration to your upcoming TAB meeting for feedback in advance of your local Governing Body's meeting and public hearing.

### **Notes or Quick Tips**

- If you forget your User ID, Password, or PIN number, call the NCDOT Help Desk at (919) 707-7000 or 800-368-2778. Please let the Help Desk technician know that you are an external user for the Grants System. You will be asked to provide the security code that you entered on the security form.
- If you need help identifying which G-Codes to use, return to 2.2 Eligible Expenses.

- ► <u>Public Hearing Notice</u>
- ► Program Resolution

# Non-STI Rural Expansion Vehicle Program





STEP 5

TAB Meeting & Governing Board Authorization

Pre-Application Phase

Application Phase

Contracting & Compliance Phase

### Steps to Success

- 5-1. Conduct your TAB Meeting (optional but recommended, see Step 4-6) and obtain TAB approvals towards forwarding the draft Public Transportation Program Resolution and applicable attachments to your local Governing Board.
- 5-2. Host a public hearing (as advertised through Step 4) and obtain approval of your draft Public Transportation Program Resolution and applicable attachments from your local Governing Board. The Program Resolution, Public Hearing Record, and Public Hearing Notice must all have notarized signatures (see note to the right for detailed instructions on preparing for and appropriately documenting your public hearing and obtaining your local Governing Body's necessary approvals).
- 5-3. Prepare the local Governing Board approval documentation as outlined below (click on the hyperlinks to the right in order to preview the submittal instructions for these documents) and place in the file folder you created in 4-1:
  - Public Hearing Notice
  - Public Hearing Affidavit
  - Program Resolution
  - Public Hearing Record
  - Public Hearing Outreach
  - Local Share Certification for Funding
  - Public Hearing Meeting Minutes
- 5-4. Continue on to Step 6; however, continue to prepare to submit a notarized copy of the Public Hearing Minutes to document comments made at the public hearing. You will be required to submit a notarized copy of your Public Hearing Minutes as soon as they are available and before your application can be approved.

### **Notes or Quick Tips**

- Click <u>here</u> to see the requirement for TAB or Governing Board
- Click <u>here</u> for counties list that must publish a public hearing notice in English and other languages.

- ► <u>Public Hearing Notice</u>
- ► Public Hearing Affidavit
- ► Program Resolution
- Public Hearing Record
- Public Hearing Outreach
- Local Share Certification for Funding
- ► Public Hearing Meeting Minutes

# Non-STI Rural Expansion Vehicle Program





STEP 6

## Organizing Submittal Materials

Pre-Applicatior Phase Application Phase

Contracting & Compliance Phase

### Steps to Success

- 6-1. Review your Pre-Application Approval Letter received in Step 3. Gather additional materials noted in the letter as required for your FY26 Non-STI Rural Application, and place in the file folder you created in 4-1.
- 6-2. Gather the additional materials noted below (click on the hyperlinks to the right in order to preview the submittal instructions for these documents), and place each in the file folder you created in 4-1:
  - Non-STI Rural Expansion Vehicle application
  - 5311 Designee Certification Form
- 6-3. Upload all documents as instructed to your customized FY26 Application Submission Workspace.

### **Notes or Quick Tips**

- If your Public Hearing Meeting Minutes are draft and have not been approved by your local Governing Board, you may submit a draft copy of minutes with your application. If this is the case, you must submit an approved official copy of your minutes through EBS when they become available.
- Optional materials such as charts/graphs, route schedules, pictures, etc. can help illustrate your funding needs. Consider attaching any of these optional submittal materials to strengthen your application.

- ► Smartsheet Quick Reference Guide
- Non-STI Rural Expansion Vehicle application
- ► <u>5311 Designee Certification Form</u>

# Non-STI Rural Expansion Vehicle Program





STEP 7

**EBS Application Submittal** 

Pre-Applicatior Phase Application Phase

Contracting & Compliance Phase

### Steps to Success

- 7-1. Access the EBS portal by using the URL <a href="https://www.ebs.nc.gov/irj/portal">https://www.ebs.nc.gov/irj/portal</a>. Enter your EBS User ID and Password, then click 'Log On' (see note to the right if you have trouble logging in). Access your FY26 Non-STI Rural Application by clicking 'New Application' to access the search application pop-up. Click 'Search'. Select the 'P2026\_Non-STI Rural'
- 7-2. Ensure all contact information is correctly entered into EBS so that, through subsequent steps, your agreement can be quickly and correctly routed for signatures (see note to the right).
- 7-3. In the online budget in your EBS application, submit budgeted numbers as approved by your board in Step 5. Complete the online budget in your EBS application (see note to the right for detailed EBS instructions). Click 'Check' to ensure you have completed all required fields. Click 'Save' to save your work.
- 7-4. Once you are satisfied with all of the entries in your EBS application and you require no further revisions, click 'Submit' in order to finalize your FY26 Non-STI Rural EBS application. Await further instructions from NCDOT or contact your RGS to continue on to Step 8.




You no longer need to attach documents from Step 6 to the EBS portal. Your RGS will review the documents through Application Submission Workspace.

### **Notes or Quick Tips**

- If you forget your EBS User ID, Password, or PIN number, call the NCDOT Help Desk at (919) 707-7000 or 1-800-368-2778. Please let the Help Desk technician know that you are an external user for EBS. You will be asked to provide the security code that you entered on the security form.
- To ensure that the application approval and agreement is routed correctly for your organization's signatures, enter the contact information for (1) the main application contact (likely yourself); (2) the authorized official for signatures; and (3) the local clerk to your Governing Board who can attest the authorized signature. Contact Faye McCullen if there are any changes so that NCDOT's Authorized Official Database can be updated.
- Your Approved 'Proposed Project Funding' total should match the anticipated allocation amount identified in Step 4, whereas your federal, NCDOT, and local amounts should match the percentage of the expenditure type you have chosen as identified in Part 1.2.2.1
- Click <u>here</u> for the FY26 Non-STI Rural EBS PDF budget application form

# Non-STI Rural Expansion Vehicle Program





STEP 8

Federal and State
Certifications & Assurances

Pre-Application Phase Application Phase

Contracting & Compliance Phase

### Steps to Success

- 8-1. Await an email from IMD with the following attached documents (typically these will arrive after the first of the year):
  - Federal Certifications and Assurances
  - Applicant and Attorney Affirmations
  - Certifications and Restrictions on Lobbying
  - Special Section 5339(b) Warranty
  - Certification of Equivalent Service (if applicable)
- 8-2. Present all documentation to the local governing board for approval within 90 days.
- 8-3. Upload the documents to FY26 Application Submission Workspace.

### **Notes or Quick Tips**

If your organization has a vehicle fleet you will need to submit "Certification of Equivalent Service" if either (a) you are purchasing a non-lift equipped vehicle, or (b) your fleet includes at least one (1) non-lift equipped vehicle.

#### Resources and Links

► Certifications and Assurances

# Non-STI Rural Expansion Vehicle Program



Apr May Jun Jul

STEP 9

**Electronic Agreement Signature** 

Pre-Application Phase Application Phase

Contracting & Compliance Phase

### Steps to Success

- 9-1. Verify that the Delegation of Authority (DoA) form submitted in Step 2 is updated with the correct contact. If not, revise. (see Resources and Links to the right for access to the DoA Smartsheet form).
- 9-2. Access your draft agreement by awaiting an email notification from DocuSign; the agreement will come to you for electronic signature only after NCDOT's BOT has approved a program of projects and NCDOT leadership has reviewed a draft agreement. (See note to the right if your organization's legal counsel rejects use of NCDOT's DocuSign). NOTE OF CAUTION: If you apply for multiple funding sources from NCDOT, you will receive multiple different contracts that each need to be signed in order to receive a notice to proceed (NTP) to expend funds. For FY26 Non-STI funds, check that you have received and duly process the FY26 Non-STI agreement for your organization.
- 9-3. A signatory authority from your organization must electronically sign the agreement using DocuSign as instructed in the email from DocuSign referenced in 9-2. This signature must also be attested by your local Governing Board's clerk. After the signature has been electronically submitted, it will automatically be routed for further NCDOT signatures.
- 9-4. The application will now be reviewed by NCDOT again prior to final approval of the agreement. After approval, an email notification from DocuSign will be sent to you. This email will contain a finalized Agreement ID along with the agreement.


### **Notes or Quick Tips**

Does your organization have issues with NCDOT's DocuSign process? If so, contact the NCDOT Accounting Specialist assigned to your organization (their name and contact information can be found in the email you received from DocuSign).

#### Resources and Links

► <u>Delegation of Authority Form Instructions</u>

# Non-STI Rural Expansion Vehicle Program





STEP 10

## **Prepare Workplan to Ensure Grant Agreement Compliance**

Pre-Application
Phase

Application Phase Contracting & Compliance Phase

### Steps to Success


- 10-1. After receipt of your approved executed agreement through DocuSign (9-4), complete the activities below to prepare for program auditing before expenditure of any grant funds. Completion of the activities outlined in Step 10 will include a review and potentially a revision to your internal organizational workplan.
- 10-2. Implement automated scheduling software or ensure your existing automated scheduling software is in compliance with state requirements.
- 10-3. Update EAM (formerly known as AssetWorks) and implement a workplan to ensure 80% or greater continued compliance.
- 10-4. Implement a workplan to ensure invoices are submitted on a monthly or quarterly basis.
- 10-5. Prepare for grant oversight by IMD. Refer to the Business Guide for additional information (see Resources and Links to the right).
- 10-6. Review procurement guidance to ensure all procurement processes follow state and federal standards (see note to the right).
- 10-7. Review your Safety and Security Plan. Identify your Safety Officer and Accountable Executive and ensure they are prepared to lead Safety and Security activities as outlined in your Safety and Security Plan.
- 10-8. Ensure compliance with Federal Drug & Alcohol Testing Requirements.

### **Notes or Quick Tips**

- Do NOT expend funds without a signed agreement (see Step 9-4) and explicit approval from NCDOT.
- Procurement and third party contracting activities are primarily the responsibility of the sub-recipient and must be completed according to federal and state guidelines. All procurements >\$10,000 must be reviewed and approved by NCDOT's procurement section in order to be eligible for reimbursement.

- NCDOT Business Guide
- ► <u>Procurement Guidance</u>

Non-STI Rural Expansion Vehicle Program





STEP 11

**Expend Grant Funds** 

Pre-Application Phase Application Phase Contracting & Compliance Phase


### Steps to Success

- 11-1. After receipt of your approved executed agreement through DocuSign (9-4), and preparation of your internal organizational workplan through Step 10, expend grant funds according to approved budget and agreement.
- 11-2. Follow your updated internal organizational workplan to ensure grant agreement compliance and to prepare for NCDOT program auditing.

### **Notes or Quick Tips**

■ Do NOT expend funds without a signed agreement (see Step 9-4) and explicit approval from NCDOT.

## Non-STI Rural Expansion Vehicle Program



Aug

STEP 12

**Submit Claims** 

Pre-Application Phase

Applicatior Phase Contracting & Compliance Phase

### Steps to Success

- 12-1. Access the EBS portal by using the URL <a href="https://www.ebs.nc.gov/irj/portal">https://www.ebs.nc.gov/irj/portal</a>. Enter your EBS User ID and Password, then click 'Log On' (see note to the right if you have trouble logging in).
- 12-2. Click 'PTD Claim' to access 'Request for Reimbursement' page. Click 'Create' button to submit a new claim.
- 12-3. Complete the blank items in the Claim Form to include: the invoice number, date prepared, invoice period, final invoice (yes or no), DBE/ MBE/WBE information, Expenses, and Revenue and Other Sources for Local Share Amount, Click 'Save'.
- 12-4. Prepare all required claim attachments correctly (See note to the right for detailed instructions on submittal of claim attachments). Attach all claim documents on "Attachment and Submit" tab by clicking '+' on 'Attachments' panel.
- 12-5. Click the check box beside "The information supplied in this claim is true to the best of my knowledge, and conforms with the terms and conditions of this agreement."
- 12-6. Click 'Check' to validate all entries. Click 'Submit'.
- 12-7. The required Project Progress Report will be submitted as part of the claim process in EBS. This report is now an automated action within each claim, noting information, included but limited to, the status of project milestones and anticipated dates for completion.


### **Notes or Quick Tips**

- If you forget your EBS User ID, Password, or PIN number, call the NCDOT Help Desk at (919) 707-7000 or 1-800-368-2778. Please let the Help Desk technician know that you are an external user for EBS. You will be asked to provide the security code that you entered on the security form.
- Click <u>here</u> for detailed instructions on the preparation of documentation (attachments) for your claims.
- Do NOT expend funds without a signed agreement (see Step 9-4) and explicit approval from NCDOT.

#### Resources and Links

► <u>Fiori Training Material - How to submit a claim in</u> the Grant Management System

# **Mobility Manager Program**



Pre-Application
Phase

Applicatior Phase Contracting & Compliance Phase

Apr

### STEP 1

**Pre-Application Registration Form** 

### Steps to Success



If you have submitted this Pre-Application Registration Form for any other FY26 application you can skip directly to Step 4.

- 1-1. Access the FY26 Unified Grant Application Pre-Application Registration Form by clicking <a href="here">here</a>.
- 1-2. Complete all the required fields in the form and hit submit in order to be registered as a pre-applicant for FY26. If you have any trouble accessing this form, contact your RGS (see note to the right if you need assistance identifying contact information for your RGS).
- 1-3. Await an email from NCDOT with the subject line "FY26 Unified Grant Application Pre-Application Registration". This email will contain three key pieces of information:
  - (1) Confirmation of your registration as a pre-applicant.
  - (2) Contact information for your assigned RGS who will also be cc'd on the email.
  - (3) A hyperlink to a customized FY26 Application Submission Workspace assigned specifically to your organization. Note that this hyperlink is specifically customized to your organization and will allow you to upload information and documents specifically to your organization's digital file. Your FY26 Application Submission Workspace will include instructions for all of your required submittals.

### **Notes or Quick Tips**

- If you cannot complete the Pre-Application by the due date, June 3, 2024, you can request a deadline exemption by providing the details (e.g. documents need approval from the board of commissioners) in the Part 3 of the Pre-Application Registration Form. Your RGS will inform you whether you are approved for the exemption or not.
- If you are not the only contact who will be uploading documents for the Pre-Application, you can and should note this in the Pre-Application Registration form.
- New Applicants who want to apply for a funding program must receive a favorable pre-award audit.

- ► <u>FY26 Unified Grant Application Pre-Application</u> Registration Form
- ► Regional Grant Specialist Contact Information

## **Mobility Manager Program**



STEP 2

**Gathering Pre-Application Materials** 

Pre-Application Phase

Application Phase Contracting & Compliance Phase

### Steps to Success


- 2-1. On <u>UGA webpage</u> you will find the link to the Mater Document zipped folder. This zipped folder contains templates for the required FY26 Unified Grant Application Pre-Application Documents.
- 2-2. Create a file folder on your server named "YOURSYSTEMNAME FY26 Unified Grant Application Pre-Application Documents".
- 2-3. Click on each of the hyperlinks to the right in order to preview the submittal instructions for each document/set of documents for your FY26 Unified Grant Application Pre-Application Documents submittal. Prepare documents for each as instructed.
- 2-4. Save each document prepared as described in Step 2-3 in the folder created in Step 2-2.
  - Transportation Advisory Board Composition
  - Conflict of Interest Policy
  - UEI Annual Registration
- 2-5. Ensure you submitted the following information through the FY26 Pre-Application Materials Smartsheet using this <u>link</u>. You will receive emails with prepopulated PDF forms from your RGS for signature.
  - DBE Certification Form
  - Equal Employment Opportunity (EEO) Form
  - Title VI Certification
  - Delegation of Authority
  - Anticipated DBE/MBE/WBE/HUB Vendor Award
- 2-6. If you are a non-profit, click here to identify the list of documents that are additionally required for you to save in this folder.

### **Notes or Quick Tips**

 Unless otherwise noted, Pre-Application
 Documents are not archived from prior annual submittals and must be submitted annually.

- ► Requirement for TAB or Governing Board
- ► <u>Transportation Advisory Board Composition List Instructions</u>
- ► Conflict of Interest Policy Instructions
- ► <u>UEI Annual Registration Instructions</u>
- ▶ DBE Certification Form Instructions
- ► Equal Employment Opportunity (EEO) Form
- ► Title VI Certification Instructions
- ► <u>Delegation of Authority Form Instructions</u>
- ► Anticipated DBE/MBE/WBE/HUB Vendor Award Instructions
- ► Non-Profit Additional Required Submittals

## **Mobility Manager Program**



Pre-Application Phase

Application Phase Contracting & Compliance Phase



STEP 3

Pre-Application Submittal

### Steps to Success


- 3-1. Upload all documents as instructed on your customized FY26 Application Submission Workspace. IMD will be notified each time you upload a new or revised document and will provide comments if any changes are required through your customized FY26 Application Submission Workspace. (see Resources and Links to the right if you need assistance uploading documents to a Smartsheet grid).
- 3-2. You have now completed the submittal of your FY26 Unified Grant Application Pre-Application—await further instructions from your RGS with a Pre-Application Approval Letter.

### **Notes or Quick Tips**

■ If you need to make any changes on your
FY26 Unified Grant Application Pre-Application
document submittals you can make revisions
directly in your FY26 Application Submission
Workspace by clicking the direct link to your FY26
Application Submission Workspace from the email received in Step 1-3.

- ► Regional Grant Specialist Contact Information
- ► Smartsheet Quick Reference Guide

# **Mobility Manager Program**





STEP 4

## Coordination for Application Development

Pre-Applicatior Phase Application Phase

Contracting & Compliance Phase

### Steps to Success


- 4-1. Create a file folder on your server named "YourSystemName.FY26.Mobility Manager Application"
- 4-2. Check to confirm that you have the required EBS Access. Access the EBS portal by using the URL <a href="https://www.ebs.nc.gov/irj/portal">https://www.ebs.nc.gov/irj/portal</a>. Enter your EBS User ID and Password, then click 'Log On' (see note to the right if you have trouble logging in).
- 4-3. Identify your organization's FY26 Mobility Manager Program reimbursement request for this application. Note that funding is not guaranteed and requires service for three or more counties for partial reimbursement. Use this information to identify your desired Mobility Manager expenditures by G-Code and applicable local, state, and federal match allocations (see Part 1.2.2.1 for additional assistance).
- 4-4. Draft the Public Transportation Program Resolution and applicable attachments towards obtaining your local Governing Body's approval for signed and notarized submittal by the application deadline (Click on the hyperlink to the right in order to preview the submittal instructions for this document).
- 4-5. Draft and publish your public hearing notice in advance of the public hearing held during your local Governing Body's upcoming meeting (Click on the hyperlink to the right in order to preview the submittal instructions for this document).
- 4-6. As a recommended but optional activity, prepare to bring the Public Transportation Program Resolution and applicable attachments for consideration to your upcoming TAB meeting for feedback in advance of your local Governing Body's meeting and public hearing.

### **Notes or Quick Tips**

- If you forget your User ID, Password, or PIN number, call the NCDOT Help Desk at (919) 707-7000 or 800-368-2778. Please let the Help Desk technician know that you are an external user for the Grants System. You will be asked to provide the security code that you entered on the security form.
- If you need help identifying which G-Codes to use, return to 2.2 Eligible Expenses.

- ► <u>Public Hearing Notice</u>
- Program Resolution

# **Mobility Manager Program**





STEP 5

## TAB Meeting & Governing Board Authorization

Pre-Application Phase

Application Phase

Contracting & Compliance Phase

### Steps to Success


- 5-1. Conduct your TAB Meeting (optional but recommended, see Step 4-6) and obtain TAB approvals towards forwarding the draft Public Transportation Program Resolution and applicable attachments to your local Governing Board.
- 5-2. Host a public hearing (as advertised through Step 4) and obtain approval of your draft Public Transportation Program Resolution and applicable attachments from your local Governing Board. The Program Resolution, Public Hearing Record, and Public Hearing Notice must all have notarized signatures (see note to the right for detailed instructions on preparing for and appropriately documenting your public hearing and obtaining your local Governing Body's necessary approvals).
- 5-3. Prepare the local Governing Board approval documentation as outlined below (click on the hyperlinks to the right in order to preview the submittal instructions for these documents) and place in the file folder you created in 4-1:
  - Public Hearing Notice
  - Public Hearing Affidavit
  - Program Resolution
  - Public Hearing Record
  - Public Hearing Outreach
  - Local Share Certification for Funding
  - Public Hearing Meeting Minutes
- 5-4. Continue on to Step 6; however, continue to prepare to submit a notarized copy of the Public Hearing Minutes to document comments made at the public hearing. You will be required to submit a notarized copy of your Public Hearing Minutes as soon as they are available and before your application can be approved.

### **Notes or Quick Tips**

- Click <u>here</u> to see the requirement for TAB or Governing Board
- Click <u>here</u> for counties list that must publish a public hearing notice in English and other languages.

- ► <u>Public Hearing Notice</u>
- ► Public Hearing Affidavit
- ► Program Resolution
- ► Public Hearing Record
- Public Hearing Outreach
- Local Share Certification for Funding
- ► Public Hearing Meeting Minutes

## **Mobility Manager Program**





STEP 6

### Organizing Submittal Materials

Pre-Applicatior Phase Application Phase

Contracting & Compliance Phase

### Steps to Success

- 6-1. Review your Pre-Application Approval Letter received in Step 3. Gather additional materials noted in the letter as required for your FY26 Mobility Manager and place in the file folder you created in 4-1.
- 6-2. Gather the additional materials noted below (click on the hyperlinks to the right in order to preview the submittal instructions for these documents), and place each in the file folder you created in 4-1:
  - Mobility Manager Application
  - Job Description
- 6-3. Complete/gather the following documents as needed (see note to the right for further details on the requirements for these documents).
  - Copy of Locally Coordinated Human Service Plan
  - MPO/RPO Letter of Support
- 6-4. Upload all documents as instructed to your customized FY26 Application Submission Workspace.

### **Notes or Quick Tips**

- If your Public Hearing Meeting Minutes are draft and have not been approved by your local Governing Board, you may submit a draft copy of minutes with your application. If this is the case, you must submit an approved official copy of your minutes through EBS when they become available.
- Optional materials such as job description, letter of support, marketing plan, charts/graphs, route schedules, pictures, etc. can help illustrate your funding needs. Consider attaching any of these optional submittal materials to strengthen your application.

- ► Smartsheet Quick Reference Guide
- Mobility Manager Application
- ► <u>Job Description</u>
- ► Copy of Locally Coordinated Human Service Plan
- ► MPO/RPO Letter of Support

# **Mobility Manager Program**





STEP 7

**EBS Application Submittal** 

Pre-Applicatior Phase Application Phase

Contracting & Compliance Phase

### Steps to Success

- 7-1. Access the EBS portal by using the URL <a href="https://www.ebs.nc.gov/irj/portal">https://www.ebs.nc.gov/irj/portal</a>. Enter your EBS User ID and Password, then click 'Log On' (see note to the right if you have trouble logging in). Access your FY26 Mobility Manager Application by clicking 'New Application' to access the search application pop-up. Click 'Search'. Select the 'P2026\_Mobility Manager'
- 7-2. Ensure all contact information is correctly entered into EBS so that, through subsequent steps, your agreement can be quickly and correctly routed for signatures (see note to the right).
- 7-3. In the online budget in your EBS application, submit budgeted numbers as approved by your board in Step 5. Complete the online budget in your EBS application (see note to the right for detailed EBS instructions). Click 'Check' to ensure you have completed all required fields. Click 'Save' to save your work.
- 7-4. Once you are satisfied with all of the entries in your EBS application and you require no further revisions, click 'Submit' in order to finalize your FY26 Mobility Manager EBS application. Await further instructions from NCDOT or contact your RGS to continue on to Step 8.



You no longer need to attach documents from Step 6 to the EBS portal. Your RGS will review the documents through Application Submission Workspace.

### **Notes or Quick Tips**

- If you forget your EBS User ID, Password, or PIN number, call the NCDOT Help Desk at (919) 707-7000 or 1-800-368-2778. Please let the Help Desk technician know that you are an external user for EBS. You will be asked to provide the security code that you entered on the security form.
- To ensure that the application approval and agreement is routed correctly for your organization's signatures, enter the contact information for (1) the main application contact (likely yourself); (2) the authorized official for signatures; and (3) the local clerk to your Governing Board who can attest the authorized signature. Contact Faye McCullen if there are any changes so that NCDOT's Authorized Official Database can be updated.
- Your Approved 'Proposed Project Funding' total should match the anticipated allocation amount identified in Step 4, whereas your federal, NCDOT, and local amounts should match the percentage of the expenditure type you have chosen as identified in Part 1.2.2.1
- Click <u>here</u> for the FY26 Mobility Manager EBS PDF budget application form


## PART 3 Application Processes Mobility Manager

# **Mobility Manager Program**



STEP 8

## Federal and State Certifications & Assurances



Pre-Application
Phase

Application Phase Contracting & Compliance Phase

### Steps to Success

- 8-1. Await an email from IMD with the following attached documents (typically these will arrive after the first of the year):
  - Federal Certifications and Assurances
  - Applicant and Attorney Affirmations
  - Certifications and Restrictions on Lobbying
  - Special Section 5333(b) Warranty
  - Certification of Equivalent Service (if applicable)
- 8-2. Present all documentation to the local governing board for approval within 90 days.
- 8-3. Upload the documents to FY26 Application Submission Workspace.


### **Notes or Quick Tips**

If your organization has a vehicle fleet you will need to submit "Certification of Equivalent Service" if either (a) you are purchasing a non-lift equipped vehicle, or (b) your fleet includes at least one (1) non-lift equipped vehicle.

#### Resources and Links

► Certifications and Assurances

## **Mobility Manager Program**





STEP 9

**Electronic Agreement Signature** 

Pre-Application Phase

Application Phase Contracting & Compliance Phase

### Steps to Success

- 9-1. Verify that the Delegation of Authority (DoA) form submitted in Step 2 is updated with the correct contact. If not, revise. (see Resources and Links to the right for access to the DoA Smartsheet form).
- 9-2. Access your draft agreement by awaiting an email notification from DocuSign; the agreement will come to you for electronic signature only after NCDOT's BOT has approved a program of projects and NCDOT leadership has reviewed a draft agreement. (See note to the right if your organization's legal counsel rejects use of NCDOT's DocuSign). NOTE OF CAUTION: If you apply for multiple funding sources from NCDOT, you will receive multiple different contracts that each need to be signed in order to receive a notice to proceed (NTP) to expend funds. For FY26 Mobility Manager funds, check that you have received and duly process the FY26 Mobility Manager agreement for your organization.
- 9-3. A signatory authority from your organization must electronically sign the agreement using DocuSign as instructed in the email from DocuSign referenced in 9-2. This signature must also be attested by your local Governing Board's clerk. After the signature has been electronically submitted, it will automatically be routed for further NCDOT signatures.
- 9-4. The application will now be reviewed by NCDOT again prior to final approval of the agreement. After approval, an email notification from DocuSign will be sent to you. This email will contain a finalized Agreement ID along with the agreement.


### **Notes or Quick Tips**

Does your organization have issues with NCDOT's DocuSign process? If so, contact the NCDOT Accounting Specialist assigned to your organization (their name and contact information can be found in the email you received from DocuSign).

#### Resources and Links

► <u>Delegation of Authority Form Instructions</u>

## **Mobility Manager Program**





STEP 10

## **Prepare Workplan to Ensure Grant Agreement Compliance**

Pre-Application Phase Application Phase Contracting & Compliance Phase

#### Steps to Success


- 10-1. After receipt of your approved executed agreement through DocuSign (9-4), complete the activities below to prepare for program auditing before expenditure of any grant funds. Completion of the activities outlined in Step 10 will include a review and potentially a revision to your internal organizational workplan.
- 10-2. Implement automated scheduling software or ensure your existing automated scheduling software is in compliance with state requirements.
- 10-3. Update EAM (formerly known as AssetWorks) and implement a workplan to ensure 80% or greater continued compliance.
- 10-4. Implement a workplan to ensure invoices are submitted on a monthly or quarterly basis.
- 10-5. Prepare for grant oversight by IMD. Refer to the Business Guide for additional information (see Resources and Links to the right).
- 10-6. Review procurement guidance to ensure all procurement processes follow state and federal standards (see note to the right).
- 10-7. Review your Safety and Security Plan. Identify your Safety Officer and Accountable Executive and ensure they are prepared to lead Safety and Security activities as outlined in your Safety and Security Plan.
- 10-8. Ensure compliance with Federal Drug & Alcohol Testing Requirements.

#### **Notes or Quick Tips**

- Do NOT expend funds without a signed agreement (see Step 9-4) and explicit approval from NCDOT.
- Procurement and third party contracting activities are primarily the responsibility of the sub-recipient and must be completed according to federal and state guidelines. All procurements >\$10,000 must be reviewed and approved by NCDOT's procurement section in order to be eligible for reimbursement.

- ► NCDOT Business Guide
- ► <u>Procurement Guidance</u>

**Mobility Manager Program** 





STEP 11

**Expend Grant Funds** 

Pre-Application
Phase

Application Phase Contracting & Compliance Phase

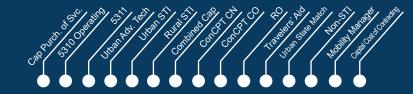
#### Steps to Success

- 11-1. After receipt of your approved executed agreement through DocuSign (9-4), and preparation of your internal organizational workplan through Step 10, expend grant funds according to approved budget and agreement.
- 11-2. Follow your updated internal organizational workplan to ensure grant agreement compliance and to prepare for NCDOT program auditing.

#### **Notes or Quick Tips**

■ Do NOT expend funds without a signed agreement (see Step 9-4) and explicit approval from NCDOT.

## **Mobility Manager Program**



STEP 12

**Submit Claims** 

Pre-Application Phase Application Phase Contracting & Compliance Phase

#### Steps to Success

- 12-1. Access the EBS portal by using the URL <a href="https://www.ebs.nc.gov/irj/portal">https://www.ebs.nc.gov/irj/portal</a>. Enter your EBS User ID and Password, then click 'Log On' (see note to the right if you have trouble logging in).
- 12-2. Click 'PTD Claim' to access 'Request for Reimbursement' page. Click 'Create' button to submit a new claim.
- 12-3. Complete the blank items in the Claim Form to include: the invoice number, date prepared, invoice period, final invoice (yes or no), DBE/ MBE/WBE information, Expenses, and Revenue and Other Sources for Local Share Amount, Click 'Save'.
- 12-4. Prepare all required claim attachments correctly (See note to the right for detailed instructions on submittal of claim attachments). Attach all claim documents on "Attachment and Submit" tab by clicking '+' on 'Attachments' panel.
- 12-5. Click the check box beside "The information supplied in this claim is true to the best of my knowledge, and conforms with the terms and conditions of this agreement."
- 12-6. Click 'Check' to validate all entries. Click 'Submit'.
- 12-7. The required Project Progress Report will be submitted as part of the claim process in EBS. This report is now an automated action within each claim, noting information, included but limited to, the status of project milestones and anticipated dates for completion.

#### **Notes or Quick Tips**

- If you forget your EBS User ID, Password, or PIN number, call the NCDOT Help Desk at (919) 707-7000 or 1-800-368-2778. Please let the Help Desk technician know that you are an external user for EBS. You will be asked to provide the security code that you entered on the security form.
- Click <u>here</u> for detailed instructions on the preparation of documentation (attachments) for your claims.
- Do NOT expend funds without a signed agreement (see Step 9-3) and explicit approval from NCDOT.

#### Resources and Links

► Fiori Training Material - How to submit a claim in the Grant Management System

# **Capital Cost of Contracting Program**



Pre-Application Phase

Application Phase Contracting & Compliance Phase

Apr

STEP 1

Pre-Application Registration Form

#### Steps to Success



If you have submitted this Pre-Application Registration Form for any other FY26 application you can skip directly to Step 4.

- 1-1. Access the FY26 Unified Grant Application Pre-Application Registration Form by clicking <a href="here">here</a>.
- 1-2. Complete all the required fields in the form and hit submit in order to be registered as a pre-applicant for FY26. If you have any trouble accessing this form, contact your RGS (see note to the right if you need assistance identifying contact information for your RGS).
- 1-3. Await an email from NCDOT with the subject line "FY26 Unified Grant Application Pre-Application Registration". This email will contain three key pieces of information:
  - (1) Confirmation of your registration as a pre-applicant.
  - (2) Contact information for your assigned RGS who will also be cc'd on the email.
  - (3) A hyperlink to a customized FY26 Application Submission Workspace assigned specifically to your organization. Note that this hyperlink is specifically customized to your organization and will allow you to upload information and documents specifically to your organization's digital file. Your FY26 Application Submission Workspace will include instructions for all of your required submittals.

#### **Notes or Quick Tips**

- If you cannot complete the Pre-Application by the due date, June 3, 2024, you can request a deadline exemption by providing the details (e.g. documents need approval from the board of commissioners) in the Part 3 of the Pre-Application Registration Form. Your RGS will inform you whether you are approved for the exemption or not.
- If you are not the only contact who will be uploading documents for the Pre-Application, you can and should note this in the Pre-Application Registration form.
- New Applicants who want to apply for a funding program must receive a favorable pre-award audit.

- ► FY26 Unified Grant Application Pre-Application Registration Form
- ► Regional Grant Specialist Contact Information

# **Capital Cost of Contracting Program**



May STE

STEP 2

## **Gathering Pre-Application Materials**

Pre-Application Phase

Application Phase Contracting & Compliance Phase

#### Steps to Success

- 2-1. On <u>UGA webpage</u> you will find the link to the Mater Document zipped folder. This zipped folder contains templates for the required FY26 Unified Grant Application Pre-Application Documents.
- 2-2. Create a file folder on your server named "YOURSYSTEMNAME FY26 Unified Grant Application Pre-Application Documents".
- 2-3. Click on each of the hyperlinks to the right in order to preview the submittal instructions for each document/set of documents for your FY26 Unified Grant Application Pre-Application Documents submittal. Prepare documents for each as instructed.
- 2-4. Save each document prepared as described in Step 2-3 in the folder created in Step 2-2.
  - Transportation Advisory Board Composition
  - Conflict of Interest Policy
  - UEI Annual Registration
- 2-5. Ensure you submitted the following information through the FY26 Pre-Application Materials Smartsheet using this <u>link</u>. You will receive emails with prepopulated PDF forms from your RGS for signature.
  - DBE Certification Form
  - Equal Employment Opportunity (EEO) Form
  - Title VI Certification
  - Delegation of Authority
  - Anticipated DBE/MBE/WBE/HUB Vendor Award
- 2-6. If you are a non-profit, click here to identify the list of documents that are additionally required for you to save in this folder.

#### **Notes or Quick Tips**

 Unless otherwise noted, Pre-Application
 Documents are not archived from prior annual submittals and must be submitted annually.

- ► Requirement for TAB or Governing Board
- ► <u>Transportation Advisory Board Composition List Instructions</u>
- ► Conflict of Interest Policy Instructions
- ► UEI Annual Registration Instructions
- ► <u>DBE Certification Form Instructions</u>
- Equal Employment Opportunity (EEO) Form
- ► Title VI Certification Instructions
- ► <u>Delegation of Authority Form Instructions</u>
- ► Anticipated DBE/MBE/WBE/HUB Vendor Award Instructions
- ► Non-Profit Additional Required Submittals

# **Capital Cost of Contracting Program**



STEP 3 Pre-Application
Submittal

Pre-Application Phase

Application Phase Contracting & Compliance Phase

#### Steps to Success

May

- 3-1. Upload all documents as instructed on your customized FY26 Application Submission Workspace. IMD will be notified each time you upload a new or revised document and will provide comments if any changes are required through your customized FY26 Application Submission Workspace. (see Resources and Links to the right if you need assistance uploading documents to a Smartsheet grid).
- 3-2. You have now completed the submittal of your FY26 Unified Grant Application Pre-Application—await further instructions from your RGS with a Pre-Application Approval Letter.

#### **Notes or Quick Tips**

■ If you need to make any changes on your FY26 Unified Grant Application Pre-Application document submittals you can make revisions directly in your FY26 Application Submission Workspace by clicking the direct link to your FY26 Application Submission Workspace from the email received in Step 1-3.

- ► Regional Grant Specialist Contact Information
- ► Smartsheet Quick Reference Guide

# **Capital Cost of Contracting Program**





STEP 4

## Coordination for Application Development

Pre-Application Phase Application Phase

Contracting & Compliance Phase

#### Steps to Success

- 4-1. Create a file folder on your server named "YourSystemName.FY26. CapitalCost of Contracting Application"
- 4-2. Check to confirm that you have the required EBS Access. Access the EBS portal by using the URL <a href="https://www.ebs.nc.gov/irj/portal">https://www.ebs.nc.gov/irj/portal</a>. Enter your EBS User ID and Password, then click 'Log On' (see note to the right if you have trouble logging in).
- 4-3. Identify your organization's FY26 Capital Cost of Contracting needs. Use this information to identify your desired Capital Cost of Contracting expenditures by G-Code and applicable local, state, and federal match allocations (see Part 1.2.2.1 for additional assistance).
- 4-4. Draft the Public Transportation Program Resolution and applicable attachments towards obtaining your local Governing Body's approval for signed and notarized submittal by the application deadline (Click on the hyperlink to the right in order to preview the submittal instructions for this document).
- 4-5. Draft and publish your public hearing notice in advance of the public hearing held during your local Governing Body's upcoming meeting (Click on the hyperlink to the right in order to preview the submittal instructions for this document).
- 4-6. As a recommended but optional activity, prepare to bring the Public Transportation Program Resolution and applicable attachments for consideration to your upcoming TAB meeting for feedback in advance of your local Governing Body's meeting and public hearing.

#### **Notes or Quick Tips**

- If you forget your User ID, Password, or PIN number, call the NCDOT Help Desk at (919) 707-7000 or 800-368-2778. Please let the Help Desk technician know that you are an external user for the Grants System. You will be asked to provide the security code that you entered on the security form.
- If you need help identifying which G-Codes to use, return to 2.2 Eligible Expenses.

- ► <u>Public Hearing Notice</u>
- ► Program Resolution

# **Capital Cost of Contracting Program**



Pre-Application

Application Phase

Contracting & Compliance Phase



### STEP 5

## TAB Meeting & Governing Board Authorization

#### Steps to Success


- 5-1. Conduct your TAB Meeting (optional but recommended, see Step 4-6) and obtain TAB approvals towards forwarding the draft Public Transportation Program Resolution and applicable attachments to your local Governing Board.
- 5-2. Host a public hearing (as advertised through Step 4) and obtain approval of your draft Public Transportation Program Resolution and applicable attachments from your local Governing Board. The Program Resolution, Public Hearing Record, and Public Hearing Notice must all have notarized signatures (see note to the right for detailed instructions on preparing for and appropriately documenting your public hearing and obtaining your local Governing Body's necessary approvals).
- 5-3. Prepare the local Governing Board approval documentation as outlined below (click on the hyperlinks to the right in order to preview the submittal instructions for these documents) and place in the file folder you created in 4-1:
  - Public Hearing Notice
  - Public Hearing Affidavit
  - Program Resolution
  - Public Hearing Record
  - Public Hearing Outreach
  - Local Share Certification for Funding
  - Public Hearing Meeting Minutes
- 5-4. Continue on to Step 6; however, continue to prepare to submit a notarized copy of the Public Hearing Minutes to document comments made at the public hearing. You will be required to submit a notarized copy of your Public Hearing Minutes as soon as they are available and before your application can be approved.

#### **Notes or Quick Tips**

- Click <u>here</u> to see the requirement for TAB or Governing Board
- Click <u>here</u> for counties list that must publish a public hearing notice in English and other languages.

- ► <u>Public Hearing Notice</u>
- ► Public Hearing Affidavit
- ► Program Resolution
- Public Hearing Record
- Public Hearing Outreach
- Local Share Certification for Funding
- ► Public Hearing Meeting Minutes

# **Capital Cost of Contracting Program**





STEP 6

Organizing Submittal Materials Pre-Application Phase Application Phase

Contracting & Compliance Phase

#### Steps to Success

- 6-1. Review your Pre-Application Approval Letter received in Step 3. Gather additional materials noted in the letter as required for your FY26 Capital Cost of Contracting Application and place in the file folder you created in 4-1.
- 6-2. Gather the additional materials noted below (click on the hyperlinks to the right in order to preview the submittal instructions for these documents), and place each in the file folder you created in 4-1:
  - IMD Capital Cost of Contracting Toolkit
- 6-3. Complete/gather the following documents as needed (see note to the right for further details on the requirements for these documents).
  - Service Contracts
  - Vehicle Maintenance Contract
  - Vehicle and/or Maintenance Lease Agreements
  - Turnkey Contract
- 6-4. Upload all documents as instructed to your customized FY26 Application Submission Workspace.

#### **Notes or Quick Tips**

If your Public Hearing Meeting Minutes are draft and have not been approved by your local Governing Board, you may submit a draft copy of minutes with your application. If this is the case, you must submit an approved official copy of your minutes through EBS when they become available.

- ► Smartsheet Quick Reference Guide
- ► IMD Capital Cost of Contracting Toolkit

# **Capital Cost of Contracting Program**





STEP 7

EBS Application Submittal Pre-Applicatior Phase Application Phase

Contracting & Compliance Phase

#### Steps to Success

- 7-1. Access the EBS portal by using the URL <a href="https://www.ebs.nc.gov/irj/portal">https://www.ebs.nc.gov/irj/portal</a>. Enter your EBS User ID and Password, then click 'Log On' (see note to the right if you have trouble logging in). Access your FY26 Capital Cost of Contracting Application by clicking 'New Application' to access the search application pop-up. Click 'Search'. Select the 'P2026\_CAPITAL COST OF CONTRACTING'
- 7-2. Ensure all contact information is correctly entered into EBS so that, through subsequent steps, your agreement can be quickly and correctly routed for signatures (see note to the right).
- 7-3. In the online budget in your EBS application, submit budgeted numbers as approved by your board in Step 5. Complete the online budget in your EBS application (see note to the right for detailed EBS instructions). Click 'Check' to ensure you have completed all required fields. Click 'Save' to save your work.
- 7-4. Once you are satisfied with all of the entries in your EBS application and you require no further revisions, click 'Submit' in order to finalize your FY26 Capital Cost of Contracting EBS application. Await further instructions from NCDOT or contact your RGS to continue on to Step 8.




You no longer need to attach documents from Step 6 to the EBS portal. Your RGS will review the documents through Application Submission Workspace.

#### **Notes or Quick Tips**

- If you forget your EBS User ID, Password, or PIN number, call the NCDOT Help Desk at (919) 707-7000 or 1-800-368-2778. Please let the Help Desk technician know that you are an external user for EBS. You will be asked to provide the security code that you entered on the security form.
- To ensure that the application approval and agreement is routed correctly for your organization's signatures, enter the contact information for (1) the main application contact (likely yourself); (2) the authorized official for signatures; and (3) the local clerk to your Governing Board who can attest the authorized signature. Contact Faye McCullen if there are any changes so that NCDOT's Authorized Official Database can be updated.
- Your Approved 'Proposed Project Funding' total should match the anticipated allocation amount identified in Step 4, whereas your federal, NCDOT, and local amounts should match the percentage of the expenditure type you have chosen as identified in Part 1.2.2.1
- Click <u>here</u> for the FY26 Capital Cost of Contracting EBS PDF budget application form

## **Capital Cost of Contracting Program**





STEP 8

**Federal and State Certifications & Assurances** 

**Contracting &** Compliance Phase

#### Steps to Success

- 8-1. Await an email from IMD with the following attached documents (typically these will arrive after the first of the year):
  - Federal Certifications and Assurances
  - Applicant and Attorney Affirmations
  - Certifications and Restrictions on Lobbying
  - Special Section 5333(b) Warranty
  - Certification of Equivalent Service (if applicable)
- 8-2. Present all documentation to the local governing board for approval within 90 days.
- 8-3. Upload the documents to FY26 Application Submission Workspace.

#### **Notes or Quick Tips**

■ If your organization has a vehicle fleet you will need to submit "Certification of Equivalent Service" if either (a) you are purchasing a non-lift equipped vehicle, or (b) your fleet includes at least one (1) non-lift equipped vehicle.

#### Resources and Links

► Certifications and Assurances

# **Capital Cost of Contracting Program**



Apr May Jun

STEP 9

**Electronic Agreement Signature** 

Pre-Application Phase Application Phase Contracting & Compliance Phase

#### Steps to Success

- 9-1. Verify that the Delegation of Authority (DoA) form submitted in Step 2 is updated with the correct contact. If not, revise. (see Resources and Links to the right for access to the DoA Smartsheet form).
- 9-2. Access your draft agreement by awaiting an email notification from DocuSign; the agreement will come to you for electronic signature only after NCDOT's BOT has approved a program of projects and NCDOT leadership has reviewed a draft agreement. (See note to the right if your organization's legal counsel rejects use of NCDOT's DocuSign). NOTE OF CAUTION: If you apply for multiple funding sources from NCDOT, you will receive multiple different contracts that each need to be signed in order to receive a notice to proceed (NTP) to expend funds. For FY26 Capital Cost of Contracting funds, check that you have received and duly process the FY26 Capital Cost of Contracting agreement for your organization.
- 9-3. A signatory authority from your organization must electronically sign the agreement using DocuSign as instructed in the email from DocuSign referenced in 9-2. This signature must also be attested by your local Governing Board's clerk. After the signature has been electronically submitted, it will automatically be routed for further NCDOT signatures.
- 9-4. The application will now be reviewed by NCDOT again prior to final approval of the agreement. After approval, an email notification from DocuSign will be sent to you. This email will contain a finalized Agreement ID along with the agreement.


#### **Notes or Quick Tips**

 Does your organization have issues with NCDOT's DocuSign process? If so, contact the NCDOT Accounting Specialist assigned to your organization (their name and contact information can be found in the email you received from DocuSign).

#### Resources and Links

► <u>Delegation of Authority Form Instructions</u>

# **Capital Cost of Contracting Program**





## STEP 10

## **Prepare Workplan to Ensure Grant Agreement Compliance**

Pre-Application
Phase

Application Phase Contracting & Compliance Phase

#### Steps to Success

- 10-1. After receipt of your approved executed agreement through DocuSign (9-4), complete the activities below to prepare for program auditing before expenditure of any grant funds. Completion of the activities outlined in Step 10 will include a review and potentially a revision to your internal organizational workplan.
- 10-2. Implement automated scheduling software or ensure your existing automated scheduling software is in compliance with state requirements.
- 10-3. Update EAM (formerly known as AssetWorks) and implement a workplan to ensure 80% or greater continued compliance.
- 10-4. Implement a workplan to ensure invoices are submitted on a monthly or quarterly basis.
- 10-5. Prepare for grant oversight by IMD. Refer to the Business Guide for additional information. (see Resources and Links to the right)
- 10-6. Review procurement guidance to ensure all procurement processes follow state and federal standards (see note to the right).
- 10-7. Review your Safety and Security Plan. Identify your Safety Officer and Accountable Executive and ensure they are prepared to lead Safety and Security activities as outlined in your Safety and Security Plan.
- 10-8. Ensure compliance with Federal Drug & Alcohol Testing Requirements.

#### **Notes or Quick Tips**

- Do NOT expend funds without a signed agreement (see Step 9-4) and explicit approval from NCDOT.
- Procurement and third party contracting activities are primarily the responsibility of the sub-recipient and must be completed according to federal and state guidelines. All procurements >\$10,000 must be reviewed and approved by NCDOT's procurement section in order to be eligible for reimbursement.

- NCDOT Business Guide
- ► Procurement Guidance

**Capital Cost of Contracting Program** 





## STEP 11

## **Expend Grant Funds**

Pre-Application
Phase

Application Phase Contracting & Compliance Phase


#### Steps to Success

- 11-1. After receipt of your approved executed agreement through DocuSign (9-4), and preparation of your internal organizational workplan through Step 10, expend grant funds according to approved budget and agreement.
- 11-2. Follow your updated internal organizational workplan to ensure grant agreement compliance and to prepare for NCDOT program auditing.

#### **Notes or Quick Tips**

■ Do NOT expend funds without a signed agreement (see Step 9-4) and explicit approval from NCDOT.

# **Capital Cost of Contracting Program**





**STEP 12** 

**Submit Claims** 

Pre-Application Phase

Application Phase Contracting & Compliance Phase

#### Steps to Success

- 12-1. Access the EBS portal by using the URL <a href="https://www.ebs.nc.gov/irj/portal">https://www.ebs.nc.gov/irj/portal</a>. Enter your EBS User ID and Password, then click 'Log On' (see note to the right if you have trouble logging in).
- 12-2. Click 'PTD Claim' to access 'Request for Reimbursement' page. Click 'Create' button to submit a new claim.
- 12-3. Complete the blank items in the Claim Form to include: the invoice number, date prepared, invoice period, final invoice (yes or no), DBE/ MBE/WBE information, Expenses, and Revenue and Other Sources for Local Share Amount, Click 'Save'.
- 12-4. Prepare all required claim attachments correctly (See note to the right for detailed instructions on submittal of claim attachments). Attach all claim documents on "Attachment and Submit" tab by clicking '+' on 'Attachments' panel.
- 12-5. Click the check box beside "The information supplied in this claim is true to the best of my knowledge, and conforms with the terms and conditions of this agreement."
- 12-6. Click 'Check' to validate all entries. Click 'Submit'.
- 12-7. The required Project Progress Report will be submitted as part of the claim process in EBS. This report is now an automated action within each claim, noting information, included but limited to, the status of project milestones and anticipated dates for completion.

#### **Notes or Quick Tips**

- If you forget your EBS User ID, Password, or PIN number, call the NCDOT Help Desk at (919) 707-7000 or 1-800-368-2778. Please let the Help Desk technician know that you are an external user for EBS. You will be asked to provide the security code that you entered on the security form.
- Click <u>here</u> for detailed instructions on the preparation of documentation (attachments) for your claims.
- Do NOT expend funds without a signed agreement (see Step 9-4) and explicit approval from NCDOT.

#### Resources and Links

► Fiori Training Material - How to submit a claim in the Grant Management System

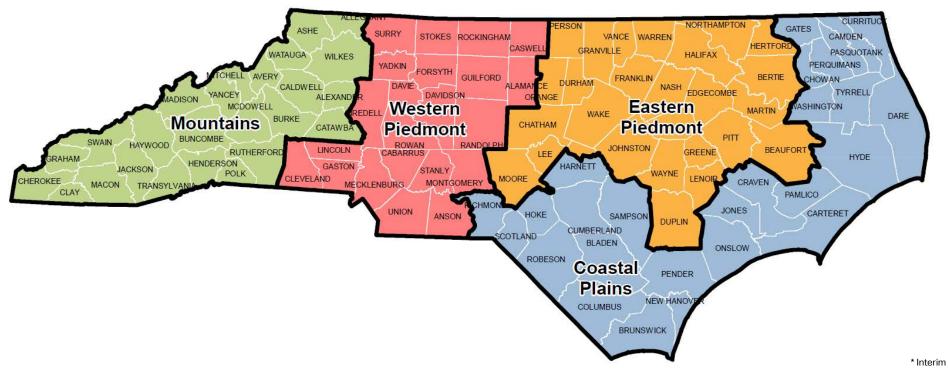
## **UGA Tools and Resources**

3.4 UGA Tools and Resources (1/2)

## **UGA Tools and Resources**

3.4 UGA Tools and Resources (2/2)

# **Regional Grant Specialist Contact Information**



Mountains				
Section	Contact	Office Number	Email Address	
Finance	Monique Frasier	919-707-4681	msfrasier@ncdot.gov	
Grant Administration	Brandi Claybrooks	919-707-4679	blclaybrooks@ncdot.gov	
Planning	Alexius Farris	919-707-4698	aafarris@ncdot.gov	
Safety, Education, and Compliance	Kevin Edwards	919-707-4695	kbedwards2@ncdot.gov	

Western Piedmont				
Section	Contact	Office Number	Email Address	
Finance	David Jerrido	919-707-2613	ext-djerrido@ncdot.gov	
Grant Administration	Lisa Avery	919-762-3734	ext-Inavery@ncdot.gov	
Planning	Alex Rotenberry	919-707-4682	jarotenberry@ncdot.gov	
Safety, Education, and Compliance	Kevin Edwards	919-707-4695	kbedwards2@ncdot.gov	

Eastern Piedmont				
Section	Contact	Office Number	Email Address	
Finance	Tanisha O'Keefe	919-707-4689	ttokeefe@ncdot.gov	
Grant Administration	Anne Galamb	919-707-4674	asgalamb@ncdot.gov	
Planning	Nick Morrison	919-707-2608	nemorrison@ncdot.gov	
Safety, Education, and Compliance	Kevin Edwards	919-707-4695	kbedwards2@ncdot.gov	

Coastal Plains				
Section	Contact	Office Number	Email Address	
Finance	Tangerine Stancel	919-707-4671	ktstancel@ncdot.gov	
Grant Administration	Irene Johnson	919-707-4670	iwjohnson@ncdot.gov	
Planning	Kim Nguyen	919-707-4676	kpnguyen1@ncdot.gov	
Safety, Education, and Compliance	Kevin Edwards	919-707-4695	kbedwards2@ncdot.gov	

Follow this link for the most up-to-date contact information: https://connect.ncdot.gov/business/Transit/Pages/Regional-Support-Map.aspx

## **Eligible Sources of Local Match**

#### Instructions

As with all FTA formula program grants administered by NCDOT, the local match must be provided from sources other than United States Department of Transportation funds (USDOT). Examples of possible local match sources include:

- Undistributed cash surplus
- Replacement cash fund or reserve
- Service agreement with a state or local social service agency or a private social service organization
- Amounts appropriated or otherwise made available to a department or agency of the Government (other than the USDOT) that are eligible to be expended for transportation
- Employment training, aging, community services, vocational rehabilitation services
- TANF
- Other non-USDOT federal funds for local match (click here for more instruction)
- Non-Federal sources that may be used for any or all of the local share include:
  - State or local appropriations
  - Dedicated tax revenues
  - Private donations
  - Net income generated from advertising and concessions

- Farebox revenue is not an applicable source of local match.
- Applicants are responsible for verifying the eligibility of non-USDOT federal funds the applicant proposes to use as their local match.
- Income from contracts to provide human service transportation may be used either to reduce the net project cost (treated as revenue) or to provide local match for operating assistance. In either case, the cost of providing the contracted service must be included in the total project cost. No FTA program funds can be used as a source of local match for other FTA programs, even when used to contract for service.
- The state-funded Rural Operating Assistance Program (ROAP) funds can also be used as matching funds. These funds are allocated to the county or to a transportation authority. Applicants should inquire with the county manager and/or county finance office about the availability of the ROAP funds.

# Other Non-USDOT Federal Funds for Local Match

#### Instructions

The local match may be derived from federal funding programs other than DOT programs. Federal programs used as match must include funding for transportation. To use these funds as local match for FTA funds, the cost of the activities funded by the non-DOT federal funds must be integrated into the total net project costs of the FTA grant. The transportation activities funded by the non-USDOT federal funds must be inside the scope of the project to be used as part of your local match.

#### **Notes**

■ Applicants are responsible for verifying the eligibility of non-USDOT federal funds the applicant proposes to use as their local match.

## **Capital Replacement Schedule**

CATEGORY CAPITAL ITEMS	MINIMUM REQUIREMENTS	MINIMUM DOCUMENTATION REQUIRED	
MAJOR FACILITY RENOVATIONS AND NEW CONSTRUCTION	40 years	Note: Major Renovation involves the purchase of an existing building and complete refurbishing of the	
Building Purchase		building. Needs Assessment required. Plans and spec	
Facility Construction		required. At least 1 retail estimate required	
OFFICE/BREAKROOM FURNITURE	12 Years		
Desk Chairs Bookcase Conference Table File Cabinet Lockers Chairs Conference Table Safe (Fireproof) (25 yrs.)		□ Explanation of need for replacement	
OFFICE EQUIPMENT	5 Years	20	
Fax Machine Calculator	1111		
Copier Etc.		□ Explanation of need for replacement	
AUDIO VISUAL EQUIPMENT	10 Years		
VCR/DVD Camcorder TV Etc		□ Explanation of need for replacement	
BASELINE TECHNOLOGY	5 Years		
Projector Laptop Desktop Server Printer Scanner (6 yrs.)		□Explanation of need for replacement in item #14 of project description * Presentations may be required.	
SECURITY & SURVELLIENCE	7 Years		
Video (facility and vehicles) Cameras Wireless unit DVR Antenna		□ Explanation of need for replacement	
COMMUNICATIONS EQUIPMENT	6 Years		
Radio units     Antenna     Base Station     Cell phones		□ Explanation of need for replacement in item #14 of project description	
MAINTENANCE EQUIPMENT & FIXTURES	12 Years	distribution have are all the second	
Roller cabinets Portable tool stands Compressors - (5 yrs.) Hoists - (10 yrs.) Bus washers - (10-15 yrs.)  " Diagnostic equip Lift truck Engine stands Brake lathes		□ Only Transit Systems with in-house maintenance garages are eligible	
SUPPORT VEHICLES		10	
Trucks/Sedans - Light Duty	100,000 miles	□ Only Systems with in-house maintenance garages are eligible	
REVENUE VEHICLES			
Vans		The same transfer of the same	
Center Aisle Van (2010 or older) Mini-Van Conversion Van or Raised Roof Van	100,000 miles	Updated PTMS     Current VUD     Once required fleet size has been determinedthrough	
Buses		the capital assessment process, local vehicles may be	
Light Transit Vehicle (medium duty) 20ft, 22ft. 25ft and 28 ft. LTVs (body on cut-a-way chassis)	100,000 miles	designated for disposition and not be eligible for replacement.	
LTV (heavy duty) Approximately 30 ft. (body on truck chassis)	350,000 miles		
Large Bus (heavy duty) 35-40 ft.	500,000 miles		

#### **Notes**

Assets that have met their useful life will not automatically be replaced. This schedule represents the minimum threshold for replacement consideration. Listed capital items are illustrative and not exhaustive. Updated 1/2021

## **FY26 Technology Specifications:**

#### Standards for Hardware, Software, and Networking

#### Desktop

Operating System:	Windows 7
Processor:	Intel I5-750
Memory:	4.0GB or higher
Hard Drive (s):	80G, partitioned so C: drive is for programs and D: drive is for
	data
Software:	Microsoft Office Professional 2010
Video Card:	GeForce GTS250 1GB/Radeon HD4850 512MB
Network Card:	100/1000 Mbps
UPS Backup/Surge	Multi-outlet AC Surge Protector with power supply backup (if
Protection:	necessary)
Multimedia Devices:	Pair of desktop speakers (if not included with monitor),
	Microphone, optional Camera
Monitor:	Any standard monitor capable of display in 1024x768 or greater.
	Purchase larger monitors if required by specific applications.
Other Drives:	CD/DVD ROM Drive
Anti-Virus Software:	Any industry standard anti-virus software
Service Program:	3-year warranty with on-site service

<u>Network</u>		
Configuration:	100/1000 MB using switches (no hubs), TCP/IP Protocol	

#### Server

All server specifications are minimums only. Servers should be expandable to enable increases in memory, processors, hard drive, etc.

increases in memory, processors, hard drive, etc.				
Operating System:	Microsoft Windows Server 2008			
Database Software:	Microsoft SQL Server 2005 SP2 or 2008 Standard (if necessary)			
Network Card:	(2) 100/1000 MB			
Processor Type:	Intel Xenon 2.5Ghz or higher			
Memory:	12 GB			
Hard Drive(s):	300 GB			
Monitor:	15" or larger			
Graphics Card:	64MB or greater			
Other Drives:	CD/DVD ROM			
Anti-Virus Software:	Any industry standard anti-virus software			
Service Program:	3-year warranty with on-site service			

#### **Notes**

■ These are MINIMUM standards only. NCDOT guidelines require that each computer last at least 5 years. If you plan on installing automated scheduling software or other technologies during the lifetime of the computer, please consult with the appropriate resource to determine minimum requirements.

# Identifying Your Reimbursable Operating Expenditure Amount

#### Instructions

Applicants must ensure their 5311 operating and 5311 administrative budget requests match the FY26 approved budgets (see Part 3 Application Processes: 5311 Non-Urbanized Area Formula Program, Step 4-3 for more information). Section 5311 reimbursable operating expenses must account for specific restrictions as detailed below. Section 5311 operating funds can ONLY be used to support rural general public routes (RGP).

Only net operating expenses are eligible for reimbursement (click here to see how to calculate net operating expenses).

Funds received pursuant to a service agreement with a State or local social service agency or a private social service organization may be used as local match. Income from contracts to provide human service transportation may be used either to reduce the net project cost (treated as revenue) or to provide local match for Section 5311 operating assistance. In either case, the cost of providing the contract service is included in the total project cost.

Note that the manner in which a sub-recipient applies income from human service agencies to a project affects the calculation of net operating expenses and, therefore, the amount of Section 5311 operating assistance the project is eligible to receive.

- RGP Routes Services intended to provide transportation for individuals from the county who do not have a human service agency or organization that will pay for the transportation service. The passenger's origin or destination must be in the rural area.
- Operating Expenses Operating expenses are considered those costs directly related to system operations. Eligible items are defined as stated in the UPTAS manual and State Management Plan.

# **How to Calculate Net Operating Expense**

#### Instructions

Net operating expenses are those expenses remaining after the provider subtracts operating revenues from eligible operating expenses. Operating revenues must include farebox revenues. Farebox revenues include fares paid by riders who are later reimbursed by a human service agency or other user-side subsidy arrangement. Farebox revenues do not include payments made directly to the transit system by human service agencies to purchase service. However, purchase of transit passes or other fare media for clients would be considered farebox revenue. A voluntary or mandatory fee that a college, university, or similar institution imposes on all its students for free or discounted transit service is not farebox revenue. Farebox revenue must be used to reduce total operating expenses (treated as revenue).

Net Operating Expenses = Total Eligible Operating Expenses – Fare Revenues

### **RO Funding Availability**

#### Instructions

- ▶ NCDOT created a funding formula for equitable distribution of the RO funds to all systems that qualify. The funding formula is 50% based on individuals in poverty and 50% based on service hours.
- ▶ The systems identified below are the only applicants that are eligible for RO funding.
- ► The maximum amount of RO funding a system may apply for is listed in the funding table below. Systems may only use budget line item G-313 (Transportation of Clients and Others) and this funding supports 50% of the proposed service.

System	Poverty Funding	Hours Funding	Total Funding
AppalCart	\$31,365.02	\$118,790.64	\$150,155.66
ARHS	\$38,001.90	\$54,553.91	\$92,555.80
CARTS	\$53,406.87	\$41,912.34	\$95,319.21
CPTA	\$67,369.36	\$27,298.84	\$94,668.20
GWTA	\$63,706.55	\$43,670.40	\$107,376.95
KARTS	\$88,158.09	\$200,458.15	\$288,616.24
RCATS	\$79,460.54	\$39,362.81	\$118,823.34
TRT	\$74,191.88	\$88,684.62	\$162,876.50
WPRTA	\$162,075.21	\$19,584.58	\$181,659.78
YVEDDI	\$88,206.36	\$107,108.94	\$195,315.29
Tyrell Hyde	\$4,058.24	\$8,574.78	\$12,633.02
Totals	\$750,000.00	\$750,000.00	\$1,500,000.00

## Requirement for TAB or Governing Board (1/2)

Each applicant is REQUIRED to have a Transportation Advisory Board (TAB) or a Governing Board if an Authority or non-profit organization. A TAB is made up of stakeholders from the service area that care about the services provided by the transit system. The make-up of the TAB is representative of the various target audiences in the service area and includes one or more actual passengers of the transit system. An "ACTIVELY ENGAGED" TAB is expected to discuss unmet needs in the service area, service design and scheduling, billing rates and fares, and to resolve complaints. They also monitor compliance with federal regulations and the status of any deficiencies noted in any official federal, state, or local review or report. The TAB is a locally formed advisory group based on the following guidelines and requirements:

#### **TAB Composition**

CATEGORIES	PUBLIC HUMAN SERVICE AGENCY	TRANSPORTATION PROVIDERS	PUBLIC AND BUSINESS SECTORS	GOVERNMENT AND GOVERNMENTAL AFFILIATES	TRANSIT USER
Suggested number of					
representatives per	3-5	1-2	4-5	3-5	1-3
category					
NOTE: TAB members	<ul><li>Senior Services</li></ul>	<ul> <li>Private transportation</li> </ul>	<ul><li>Chamber of Com-</li></ul>	■*MPO	■ Passenger(s) that
should be individuals that	• DSS	providers	merce	■*RPO	currently utilize the
know about the transit	<ul> <li>Vocational</li> </ul>	<ul> <li>Intercity bus providers</li> </ul>	<ul> <li>Major employers</li> </ul>	•*Emergency	transit system
needs of the general	Rehabilitation	<ul> <li>Ambulance Service</li> </ul>	■ DBE's	Management	
public including the	<ul><li>Head Start</li></ul>	<ul> <li>Regional Authority</li> </ul>	<ul> <li>Hospital/Dialysis Ctr.</li> </ul>	■ Economic	
elderly, minorities, people	■ Shelter Workshop	<ul><li>Urban System</li></ul>	Staff	Development	
with disabilities, Limited	■ Health Dept.	<ul> <li>Faith based services</li> </ul>	<ul> <li>Non-profit organiza-</li> </ul>	■ Employment Security	
English Proficiency (LEP),	<ul> <li>Veterans Admin</li> </ul>	<ul> <li>Volunteers</li> </ul>	tions	Commission	
or low income popula-	■ Smart Start		<ul> <li>Employment Transit</li> </ul>	Job Link and/or Career	
tions living in the service	<ul> <li>Mental Health</li> </ul>		Users	Centers	
area.	<ul><li>Housing Authority</li></ul>		<ul> <li>General Public Transit</li> </ul>	<ul> <li>Elected Officials</li> </ul>	
	<ul> <li>Human Service Transit</li> </ul>		Users	■ County Government	
	Users		<ul> <li>Public Citizens</li> </ul>	staff	
				■ Community	

#### Continues on next page

## Requirement for TAB or Governing Board (2/2)

\*Representatives from Emergency Management and the local Rural Planning Organization or Metropolitan Planning Organization are encouraged to attend at least 1 TAB meeting per year if possible to understand the priorities of the transit system; offer advice on what they can do for, or need from, public transportation; and to build strong working relationships.

- The TAB must include representatives from the elderly, minority, Limited English Proficiency (LEP), disabled and/or low-income populations in the service area or include individuals that represent these consumer groups that will challenge the transit system to be more sensitive to their needs or to discuss unmet needs of their consumer group. Census data should be consulted to determine which groups should be represented and the size of the representation needed.
- If the applicant serves as an "umbrella" agency for programs in addition to transportation services, then the Executive or Governing Board may not serve as the TAB. There may be overlapping of members from the Executive or Governing Board, but there must be a separate TAB that meets the requirements.
- If the applicant is a transportation authority or a non-profit organization that only provides transportation, the Executive or Governing Board may serve as the TAB. In this case, the composition of the Executive or Governing Board will have to meet the 5311 Program requirements to serve as the TAB or consider creating a separate TAB that does meet the requirements.
- IMD expects, at a minimum, a quarterly TAB meeting for the community transportation system to maintain ongoing communications as one means of seeking public involvement, and ongoing administrative oversight. TAB meetings must be open to the public and the public must be notified of the scheduled meetings through such means as posting notices on agency websites; local news media; flyers; etc. Additionally, meeting minutes must be published and distributed to IMD Regional Grant Specialists, with original file copies maintained by the transportation system for a minimum of five (5) years.
- All TAB or Governing Board members must sign an annual Conflict of Interest form and the signed form must be attached as an application document (see Step 2 and Step 3 in Part 3).

## **STIP Approved Projects List**

### **Urban Projects (apply through Urban STI) -** 2024-2033 STIP

STIP#	System	Description	Total Funds	Туре
TA - 6685	Fayetteville Area System Transit	Expansion Bus	\$490,000	-
TA - 6720	Johnston County	Purchase Expansion Vehicles	\$330,000	-

### **Procurement Guidance**

BEFORE making a \$10,000 or greater (procurement) purchase, contact IMD's Procurement Section Staff to obtain approval to make the purchase and to ensure proper procedures are followed for project costs to be reimbursed.

A quick reference of requirements associated with different procurement thresholds is provided by clicking the links below. The following procurement thresholds meet dollar amounts required by IMD. Your agency may set more stringent requirements.

- ► Micro-Purchases (Procurements under \$10,000)
- ► Price Quotes (Procurements greater than or equal to \$10,000, but less \$30,000)
- ► Informal Bids (Procurements greater than or equal to \$30,000, but less \$90,000)
- ► Formal (Sealed) Bids (Procurements equal to or over \$90,000)

When submitting Claim for reimbursement in EBS, an approved Procurement Checklist is required as part of your documentation.

A written record of procurement history must be maintained for at least five (5) years after project closeout. Minimum documentation requirements are listed above with each procurement threshold.

### Micro-Purchases

(Procurements under \$10,000)

Submittals to NCDOT IMD generally not required, but documentation noted below must be compliant with requirements and available upon request.

- May be made without obtaining price quotes
- Must document how price was determined to be fair and reasonable (comparison of catalog/online prices, etc.)
- Procurement History Form may be used to document
- Obtain written approval (in accordance with local policy) prior to purchase—submit Procurement History Form and other documentation to:
  - Executive Director/Other up to \$XXX
  - Board of Directors \$XXX or more
- Vendor does not have to comply with federal requirements, except if federal funds are used for construction. The Davis-Bacon Act applies to costs of \$2,000 or more, and this requirement must be included with solicitation.

## **Price Quotes** (Procurements greater than or equal to \$10,000, but less \$30,000)

#### IMD Submittals Required:

- 1) Price Quote Procurement Checklist
- 2) Procurement History Form and Applicable Documentation (read form for list of applicable documentation)

- IMD must review new or adapted specifications prior to solicitation of all "new type" rolling stock.
  - "New-Type" Rolling Stock excludes standard minivans or vehicles available on IMD contracts.
- Solicit from at least three suppliers/vendors by email, mail, or in person.
- Applicable federal requirements and certifications must be included with solicitation (if funded in part with federal funds).
- Document quotes solicited and received (at least three quotes should be received) on Procurement History Form and complete IMD
   Procurement Checklist
- If vendor with lowest price is not selected, include basis/reason for selection (delivery date; better warranty/service; etc.); prior IMD approval is required.
- Obtain written approval (in accordance with local policy) prior to purchase—submit Procurement History Form and other documentation to:
- Executive Director/Other up to \$XXX
- Board of Directors \$XXX or more
- Procurement Checklist must be submitted to IMD for prior approval on all purchases over \$10,000.

## **Informal Bids** (Procurements greater than or equal to \$30,000, but less \$90,000)

#### IMD Submittals Required:

- 1) Informal Bids Procurement Checklist
- 2) Procurement History Form and Applicable Documentation (read form for list of applicable documentation)

- IMD must review new or adapted specifications prior to solicitation of all "new type" rolling stock and ALL construction related procurements.
  - "New-Type" Rolling Stock excludes vehicles available on IMD contracts.
- Solicit written quotes from at least three suppliers/vendors.
- Applicable federal requirements and certifications must be included with solicitation (if funded in part with federal funds)
- Construction MBE or DBE verifiable goals for construction procurements must be established (IMD must be contacted for goal)
- Required steps must be taken to satisfy MBE requirements—G.S. 143-128.2(f)
- Document quotes solicited and quotes received (at least three quotes should be received) on Procurement History Form, attach written quotes, and complete IMD Procurement Checklist and submit to IMD for prior approval.
- Obtain written approval (in accordance with local policy) prior to award—submit Procurement History Form, Procurement Checklist, and any other documentation to:
  - Executive Director/Other up to \$XXX
  - Board of Directors \$XXX or more
- IMD requires pre-award approval for all procurements > \$30,000. Submit Procurement Checklist (History form may be included), and any other related documentation for review.
- Maintain written documentation to support that each requirement was met.

### Formal (Sealed) Bids (Procurements

equal to or over \$90,000)

#### IMD Submittals Required:

- 1) Formal Bids Procurement Checklist
- 2) Procurement History Form and Applicable Documentation (read form for list of applicable documentation)

More Specific Threshold Requirements May Apply:

- If only state funds are used:
  - \$90,000 or more Equipment & Supplies
  - \$500,000 or more Construction

- If federal & state funds are used
  - \$90,000 or more Equipment & Supplies
  - \$150,000 or more Construction

- IMD must review all specifications prior to solicitation of all types of procurement.
- Publish advertisement (electronic ad may be used) for the bid, at least once, seven days prior to opening.
- All bids must be sealed and opened at stated time and place in advertisement.
- At least three suppliers/contractors must be solicited (in addition to advertisement, at least three suppliers/contractors must be notified)
- Applicable federal requirements and certifications must be included with solicitation (if funded in part with federal funds).
- Additional requirements for construction procurements:
  - A minimum of three sealed bids must be received. If less than three
    bids are received, agency must re-advertise for bids; and if as a result
    of such second advertisement, less than three competitive bids are
    received from reputable and qualified contractors, the agency may
    open bids.
  - Bid guarantee bond (5% of bid price)
  - Performance and payment bonds (100% of contract price)
    - MBE or DBE verifiable goals for all construction procurements

- must be established (IMD must be contacted to set goal). Required steps must be taken to satisfy MBE requirements—G.S. 143-128.2(f)
- Any of the following methods may be used for construction contracts (over \$300,000):
  - Separate-prime bidding
  - Single-prime bidding
  - Dual bidding pursuant to subsection (d1) of G.S. 143-128
  - Construction management at risk contracts pursuant to G.S. 143-128.1
  - Alternative contracting methods authorized pursuant to G.S. 143-135.26(9)
- Obtain written approval (in accordance with local policy) prior to award submit Procurement History Form, Procurement Checklist, and any other documentation to:
  - Executive Director/Other up to \$XXX
  - Board of Directors \$XXX or more
- Procurement Checklist must be submitted to IMD for review and approval prior to award for all formal bids.
- Maintain written documentation to support that each requirement was met

## **Federal Motor Carrier Safety Administration (FMCSA) Rule**

Grantees that receive only Section 5310 assistance are not subject to FTA's Drug and Alcohol testing rules, but must comply with the Federal Motor Carrier Safety Administration (FMCSA) rule for employees who hold Commercial Driver's Licenses (49 CFR part 382). Section 5311 grantees that also receive funding under one of the covered FTA programs should include any employees funded under Section 5310 projects in their testing program. An FTA compliant testing program, as required by the receipt of FTA operating or capital funding (5307, 5309, 5311), can be used for Section 5310 employees; there is no need to have two testing programs. Employees of a grantee of Section 5310 funds from a designated recipient of another FTA program (such as 5307 or 5311) should also be included in the designated recipient's testing program.

## **Sub-recipient Request**

Urban State Match requests submitted for projects being funded through 5339 funds at the request of an Urban System's sub-recipient must include documentation of the official sub-recipient request as an attachment submitted as part of the application phase (see Step 6).	

### **Claim Attachments List**

For each claim submission, you must attach the following five (5) document sets to your EBS claim submission. Click the hyperlinks above to access blank forms or to obtain more information (as applicable).

- 1) Claim Cover Sheet
- 2) Claim Reimbursement Letter
- 3) Progress Report

5310 Reporting Form 5317 Reporting Form Operating Grant Reporting Form

5311 Administration Reporting Form Capital Grant Reporting Form - 5310, 5311, 5316 Progress Report - 5303 projects only

5316 Reporting Form Mobility Manager Reporting Form Progress Report - RS, 5307, 5309, DG, AT

4) DBE form

5) Other backup documents as required:

If you are purchasing a vehicle	If you apply for salary reimbursement	If you apply for mileage	If your project is over procurement
		reimbursement	threshold
Check	Detailed Payroll Register	Mileage Reimbursement Form	Check
Final Invoice			Invoice
Title Application MVR1			Procurement Agreement
Order Form			

### **Conflict of Interest Policy**

#### Instructions

- Type the applicant's organization name.
- 2 Type date that the Board adopted this policy.
- 3 Enter any applicable local policy that addresses the following Grantees may set minimum rules when the financial interest is not substantial or the gift is an unsolicited item of nominal intrinsic value. To the extent permitted by state or local law or regulations, such standards of conduct will provide for penalties, sanctions, or other disciplinary action for violation of such standards by the grantee's officers, employees, or agents, or by contractors or their agents.
- Complete this form by printing the board member's name, typing the date of the board member's signature, and obtaining the board member's signature.
- **5** Upload the completed form to your Application Submission Workspace.

#### **Notes**

- All TAB and/or Governing Board Members must sign an annual Conflict of Interest Form.
- Signed forms must be scanned and uploaded as part of the Pre-Application phase.
- Refer to Step 2 and Step 3 in Part 3 for instructions for document submission.

### Example



Page 1 of 1

FY26 CONFLICT OF INTEREST POLICY

Last Updated: 04/01/2024

# **Unique Entity ID (UEI) Annual Registration (Formerly DUNS)**

#### Instructions

- 1 Open a web browser to www.SAM.gov and click "Search".
- 2 Sign in or create a login account to begin a search.
- 3 Enter your UEI (DUNS #) in the search box and hit enter.
- 4 Click your system's profile.
- 5 Download the verification PDF.
- 6 Save the PDF to your local drive.
- 7 Upload the PDF to your Application Submission Workspace.

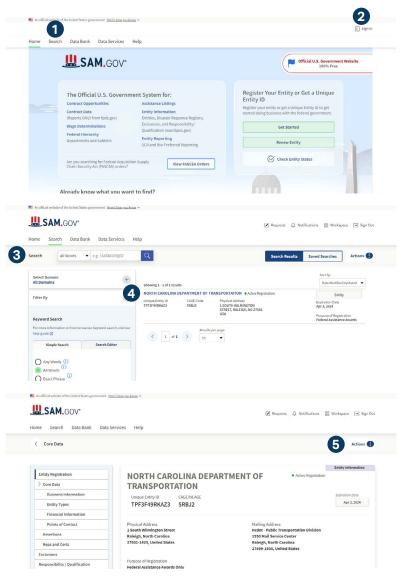
#### Resources & Links

- Quick Start Guide for New SAM Registrations
- Quick Start Guide for Updating and Entity Registration

### **Notes**

- All applicants must verify their UEI (DUNS #) has been verified and is active. A copy of the verification is a document to be uploaded as part of the Pre-Application phase.
- Refer to Step 2 and Step 3 in Part 3 for instructions for document submission.

#### **Screenshots**



# **Anticipated DBE/MBE/WBE/HUB Vendor Awards**


#### Instructions

- 1 Complete the FY26 Pre-Application Materials Smartsheet form using this <u>link</u>. List all expected DBE/MBE/WBE/HUB to be used in the current fiscal year.
- 2 Await emails with prepopulated PDF forms from your RGS for signature.
- 3 Confirm if all information in the PDF is correct and get the signature from an authorized official.
- Upload the signed PDF to your Application Submission Workspace.

### **Notes**

■ Refer to Step 2 and Step 3 in Part 3 for instructions for document submission.

### **Snapshot**



<sup>\*</sup> You only need to complete one combined Smartsheet form that includes information for DBE Certification Form, EEO Form, Title VI Certification, Delegation of Authority, and Anticipated DBE Form.

### **DBE Certification Form**

#### Instructions

- Complete the FY26 Pre-Application Materials Smartsheet form using this link. Check all check boxes that apply to your organization. At a minimum, the DBE actions marked as required by IMD must be checked.
- Await emails with prepopulated PDF forms from your RGS for signature.
- Confirm if all information in the PDF is correct and get the signature from an authorized official.
- Upload the signed PDF to your Application Submission Workspace.
- \* You only need to complete one combined Smartsheet form that includes information for DBE Certification Form, EEO Form, Title VI Certification, Delegation of Authority, and Anticipated DBE Form.

### **Notes**

- All recipients and sub-recipients of grant funds from the FTA and/or the State of North Carolina must participate in the DBE Program/Minority Business Enterprises (MBE) Program. DBE Program information may be found at https://www.ebs.nc.gov/VendorDirectory/default.html
- All required (\*) activities must be completed and documents are to be kept for five years.
- Refer to Step 2 and Step 3 in Part 3 for instructions for document submission.

### Snapshot



#### UNIFIED GRANT APPLICATION

#### DBE GOOD FAITH EFFORTS CERTIFICATION

This is to certify that in all purchase and contract selections (Legal Name of Transit Agency or

is committed to and shall make good faith efforts to purchase from, and award contracts to, Disadvantaged Business Enterprises (DBEs).

DBE good faith efforts will include the following items that are indicated by check mark(s)

Required Check al Description by IMD that apply Write a letter/email to Certified DBEs in the service area to inform them of purchase or contract opportunities; Document telephone calls, emails and correspondence with or on behalf of DBEs; Advertise purchase and contract opportunities on local TV Community Cable Network: Request purchase/contract price quotes/bids from DBEs: Monitor newspapers for new businesses that are DBE eligible Encourage interested eligible firms to become NCDOT certified Interested firms should contact the office of contractual services at (919) 707-4800 for more information Encourage interested firms to contact the Office of Historically Underutilized Businesses at (919) 807-2330 for more information Consult NCDOT Certified DBE Directory. A DBE company will be listed in the DBE Directory for each work type or area of specialization that it performs. You may obtain a copy of this directory at https://www.ebs.nc.gov/VendorDirectory/default.htm Describe other efforts:

You may obtain a copy of the USDOT Disadvantaged Business Enterprise Program Title 49 Part 26 at https://www.ebs.nc.gov/VendorDirectory/default.html

Reminder: Documentation of all good faith efforts shall be retained for a period of five (5) years following the end of the fiscal year.

I certify that, to the best of my knowledge, the above information describes the DBE good faith efforts.

Printed Name of Authorized Official Title of Authorized Official

Date

FY28 DBE GOOD FAITH EFFORTS CERTIFICATION Last Updated: 01/09/2024

Signature of Authorized Official

### **Delegation of Authority Form**

### Instructions

- 1 Complete the FY26 Pre-Application Materials Smartsheet form using this <u>link</u>. Type the information of primary and alternative designees and check any authority that will be given to the primary designee.
- 2 Await emails with prepopulated PDF forms from your RGS for signature.
- 3 Confirm if all information in the PDF is correct and get the signature from an authorized official.
- Upload the signed PDF to your Application Submission Workspace.

#### **Notes**

■ Refer to Step 2 and Step 3 in Part 3 for instructions for document submission.

### **Snapshot**

IED GRANT APPLICATION	
FY26 DELEG	ATION OF AUTHORITY  Date:
of	(Printed Name of Authorized Official)  (Title of Authorized Official's Agency)
contracts with the North Carolina Departn	n authority to submit funding applications and enter into ment of Transportation and execute all agreements and bility Division, hereby delegate authority to the ted below:
Primary Designee: (Name and Primary I (Primary Designee's Agency)	Designee's Position Title)
Reimbursement Requests:	[] YES
Budget Revisions:	□ YES
Budget Amendments:	□YES
Period of Performance Extensions:	□ YES
Other	□YES
Alternate Designee #1: (Name and Prim (Primary Designee's Agency)	nary Designee's Position Title)
Reimbursement Requests:	□YES
Budget Revisions:	□ YES
Budget Amendments:	□ YES
Period of Performance Extensions:	□ YES
Other	□YES
Alternate Designee #2: (Name and Prim (Primary Designee's Agency)	ary Designee's Position Title)
Reimbursement Requests:	☐ YES
Budget Revisions:	□ YES
Budget Amendments:	□ YES
Period of Performance Extensions:	☐ YES
Other	□ YES
Signature of Authorized Official	

<sup>\*</sup> You only need to complete one combined Smartsheet form that includes information for DBE Certification Form, EEO Form, Title VI Certification, Delegation of Authority, and Anticipated DBE Form.

### **EEO Form**

#### Instructions

- Complete the FY26 Pre-Application Materials Smartsheet form using this link.
- Await emails with prepopulated PDF forms from your RGS for signature.
- Confirm if all information in the PDF is correct and get the signature from an authorized official.
- Upload the signed PDF to your Application Submission Workspace.

\* You only need to complete one combined Smartsheet form that includes information for DBE Certification Form, EEO Form, Title VI Certification, Delegation of Authority, and Anticipated DBE Form.

#### **Notes**

- EEO Certification Checklist is required from all systems.
- EEO Plan is required to be submitted to IMD if a system has 100 (+) employees and either \$1M in federal grants or \$250,000 in federal planning funds. Systems with 50-99 employees must have an EEO plan and keep it on file for review if requested.
- Refer to Step 2 and Step 3 in Part 3 for instructions for document submission.

### Snapshot



#### UNIFIED GRANT APPLICATION

#### **EEO QUESTIONNAIRE**

Threshold Requirements: Any applicant, recipient, or sub-recipient is required to comply with program requirements in Chapter III if it meets the following thresholds:

- a. Employees 100 (+) or more transit-related employees\*; and
- b. Requests or receives capital or operating assistance under Sections 3, 4(i), or 9 of the FTA; assistance under 23 U.S.C. 142(a)(2) or 23 U.S.C. 103(e)(4), or any combination thereof, in excess of \$1 million in the previous Federal fiscal year, or
- c. Request and receives planning assistance under Sections 8 and/or 9 in excess of \$250,000 in the previous Federal fiscal year.

Transit systems with 50 - 99 employees must keep a plan on file for review at next site visit.

Name of Organizatio	n:	
Organization Type:		
TrAMS ID:	(if applicable)	
1. How many en	mployees do you have in your orga	anization?
2. How many of	those employees are *transit rela	ted?
involved in an aspec planner involved in a	t of an agency's mass transit oper	applicant, recipient, or subrecipient who is ation funded by FTA. For example, a city nted as part of the recipient's work force, unted.
**If EEO requirement complete remaining o		, sign below, and submit, otherwise
I declare (or o	certify, verify, or state) that the fore	egoing is true and correct.
Printed Name	4	

FY26 EEO QUESTIONNAIRE Last Updated: 01/09/2024

### **Local Share Certification Form**

#### Instructions

- 1 Type the legal name of an applicant.
- 2 Type the total amount of funding requested for the fiscal year and the local share match amount. Fill in the blanks in the "Project" row for additional funding programs if needed.
- 3 Type sources of local funds, project (grant) name that each source is to be used for, and the amount of local share funds to be certified for this purpose.
- 4 Type the name and the title of authorized official.
- Obtain the authorized official's signature and type the date of their signature to complete this form and prepare it for submittal.
- Outpload the completed form to your Application Submission Workspace.

#### **Notes**

- The Legal Applicant must certify to the North Carolina Department of Transportation that the required local funds for the FY26 Community Transportation Program will be available as of July 1, 2025 for FY26, which has a period of performance of July 1, 2025 June 30, 2026.
- Signed forms must be scanned and uploaded as part of the Application phase.
- Refer to Step 5 through Step 7 in Part 3 for instructions for document submission.

### Snapshot

UNIFIED GRANT APPLICATION		
	ARE CERTIFICATION FO	OR FUNDING
Requested Funding Amounts		
Project 5311 Administrative 5311 Operating (No State Match 5310 Operating (No State Match 5310 Operating (No State Match Combined Capital Mobility Management 5310 Capital Purchase of Service ConCPT Capital Cost of Contracting Traveler's Aid  Funding programs covered are route, regional, and consolidate	) \$	Local Share**  \$ (15%) \$ (50%) \$ (50%) \$ (10%) \$ (10%) \$ (50%) \$ (10%) \$ (50%) \$ (10%) \$ (50%) \$ (10%) \$ (50%) \$ (10%) \$ (50%)
route, regional, and consolidate	d dibait furai systems)	
TOTAL	\$Total Funding Requests	\$ Total Local Share
	Total Funding Requests	Total Local Share
TOTAL  **NOTE: Applicants should be prostate funding is not available.	Total Funding Requests	Total Local Share
**NOTE: Applicants should be pro	Total Funding Requests epared for the entire Local St	Total Local Share
**NOTE: Applicants should be prostate funding is not available.  The Local Share is available from Source of Funds	Total Funding Requests epared for the entire Local St	Total Local Share  mare amount in the event  Amount
**NOTE: Applicants should be pro State funding is not available.  The Local Share is available from	Total Funding Requests epared for the entire Local St the following sources:	Total Local Share  mare amount in the event  Amount  \$
**NOTE: Applicants should be prostate funding is not available.  The Local Share is available from Source of Funds	Total Funding Requests epared for the entire Local St the following sources:	Total Local Share  mare amount in the event  Amount
**NOTE: Applicants should be prostate funding is not available.  The Local Share is available from Source of Funds	Total Funding Requests epared for the entire Local St the following sources:	Total Local Share  mare amount in the event  Amount  \$
**NOTE: Applicants should be prostate funding is not available.  The Local Share is available from Source of Funds	Total Funding Requests epared for the entire Local St the following sources:	Amount  \$ \$
**NOTE: Applicants should be prostate funding is not available.  The Local Share is available from Source of Funds	Total Funding Requests epared for the entire Local St the following sources:	Amount  \$ \$ \$
**NOTE: Applicants should be prostate funding is not available.  The Local Share is available from Source of Funds	Total Funding Requests epared for the entire Local St the following sources:	Amount \$ \$ \$ \$ \$ \$ \$ \$ \$ \$
**NOTE: Applicants should be prostate funding is not available.  The Local Share is available from Source of Funds	Total Funding Requests epared for the entire Local St the following sources:	Amount \$ \$ \$ \$ \$

### **Program Resolution**

### Instructions

- 1 Type applicable information in the blank boxes. (Look to the italicized note preceding the gray blank boxes for a prompt for the appropriate information needed).
- 2 Print this form and obtain a notarized signature from the authorized official.
- 3 Ensure that the notary affixes their seal in the appropriate location.
- 4 Upload the completed form to your Application Submission Workspace.

### **Notes**

- Verify that the certifying official has signed the resolution and the signature has been notarized.
- Signed forms must be scanned and uploaded as part of the Application phase. You can lightly shade over a seal with a pencil so the seal is more easily read on a scanner on a computer screen.
- Refer to Step 4 through Step 7 in Part 3 for instructions for document submission.

### **Snapshot**

	D ODANIT ADDI IOATION		
NIFIE	D GRANT APPLICATION		
	requirements related to the applications made Transit Administration, as well as the provision		
	WHEREAS, the applicant has or will provide a the State of North Carolina required for the pro		d assurances to
	NOW, THEREFORE, be it resolved that the (A of Applicant's Governing Body) is here (s) for federal and state funding in response to necessary assurances and certifications and be with the NCDOT to provide rural, small urban,	by authorized to submit of NCDOT's calls for project on empowered to enter in	rant application cts, make the to an agreement
al A	Certifying Official's Name)*(Certifying Offici sove is a true and correct copy of an excerpt from the oplicant's Governing Board) duly held on the	e minutes of a meeting o	f the (Name of
2) Si	gnature of Certifying Official	_	
	lote that the authorized official, certifying officia parate individuals.	l, and notary public sho	ould be three
	Seal Subscribed and sworn to me date)	3	ffix Notary Seal Here
(		3	fix Notary Seal Here
(	date)		ffix Notary Seal Here
) 	otary Public *  Printed Name and Address  My commission expires	Ai	ffix Notary Seal Here
) 	otary Public *  Printed Name and Address	Ai	ffix Notary Seal Here
) 	otary Public *  Printed Name and Address  My commission expires	Ai	ffix Notary Seal Here
) 	otary Public *  Printed Name and Address  My commission expires	3 A	ffix Notary Seal Here

<sup>\*</sup> Note the snapshot above shows the second page of the form.

### **Public Hearing Meeting Minutes**

#### Instructions

To support the combined program Resolution for FY26, a copy of the minutes from your public hearing reflecting the grant funds applied for must be uploaded into EBS as a supporting document.

While you may submit draft (unapproved) meeting minutes as part of and so as not to delay the submittal of your application, the final Board-approved minutes must be uploaded as soon as possible but no later than January 15, 2025.

### **Notes**

- A copy of the board approved minutes must be submitted to support the Transportation Program Resolution. The approved minutes should include documentation of any applicable public comments made as part of the official record.
- Refer to Step 4 through Step 7 in Part 3 for instructions for document submission.

### **Public Hearing Record**

### Instructions

- 1 Fill in the blank boxes.
- 2 Check one of the check boxes.
- **3** Type the legal name of an applicant.
- Check one of the check boxes.
- **5** Print and this form and obtain appropriate notarized signatures.
- 6 Ensure that the notary affixes their seal in the appropriate location.
- Upload the completed form to your Application Submission Workspace.

#### **Notes**

- Conduct of the public hearings should include addressing each proposed grant application funding request individually. The minutes should reflect the opening of each public hearing, statement of public comments, and the closing of each public hearing individually for each grant application funding request. During each hearing the public should explicitly be asked if they wish to comment on the proposed funding. The public hearings must be held before the governing board.
- Signed forms must be scanned and uploaded as part of the Application phase. You can lightly shade over a seal with a pencil so the seal is more easily read on a scanner on a computer screen.
- Refer to Step 4 through Step 7 in Part 3 for instructions for document submission.

### Snapshot

	INTEGRATED MOBILITY DIVISION	
JNIF	FIED GRANT APPLICATION	7
	PUBLIC HEARING RECORD	
	Important – A public hearing MUST be conducted whether or not requested by the Public.	
	Section 5311 (including ADTAP), 5310, 5339, 5307 and applicable State funding, or combination thereof.	
0	APPLICANT:	
	DATE:	
	PLACE:	
	TIME:	
	How many BOARD MEMBERS attended the public hearing?	
	How many members of the PUBLIC attended the public hearing?	
2	Public Attendance Surveys	
•	(Attached)	
	(Offered at Public Hearing but none completed)	
	I, the undersigned, representing (Legal Name of Applicant) do hereby certify to the North Carolina Department of Transportation, that a Public Hearing was held as indicated above and	
	During the Public Hearing	
4	(NO public comments)	
	(Public Comments were made and meeting minutes will be submitted after board approval)	
	The estimated date for board approval of meeting minutes is:	
5	Signature or Clerk to the Board  Affix Seal Here	
	Printed Name and Title	
	Date	
	FY26 PUBLIC HEARING RECORD Last Updated: 04/01/2024	

### **Public Hearing Notice**

#### Instructions

- 1 Fill in the blank boxes.
- 2 Type the total amount of funding requested for the fiscal year and the local share match amount. Fill in the blanks in the "Project" row for additional funding programs if needed.
- 3 Upload the completed form to your Application Submission Workspace.

#### Resources & Links

▶ Public Hearing Notice in Spanish and/or Other Languages Required

### **Notes**

- The applicant must publish one public notice in a newspaper(s) having general circulation in the project's proposed service area. It is recommended that the Public Hearing Notice provide a minimum of seven (7) calendar days' notice and a maximum of fourteen (14) calendar days' notice between the time that the Public Hearing Notice is published in the newspaper and the actual public hearing date.
- A public notice will also be published in Spanish and/or other languages in counties that have 1,000 people or 5% of their population that speaks Spanish and/or other languages at home, but speaks English less than well (See Resources & Links above).
- Refer to Step 4 through Step 7 in Part 3 for instructions for document submission.

### Snapshot

DIVISION			
NIFIED GRANT APPLICATION			
PUBL	IC HEARING NOTI	CE	
Section 5311 (ADTAP), 5310, 5339,	5307 and applicable State	funding, or combina	ation thereof.
This is to inform the public that a public h Transportation Program Application to be no later than, The public hearing w	submitted to the North Car	olina Department of	Fransportation
Those interested in attending the public I Americans with Disabilities Act (ADA) or at telephone number or via email	a language translator should		
The Community Transportation Program programs operating in as well as I within this service area. These services	provides transportation optio	ns and services for the	ne communities
The total estimated amount requested fo	r the period July 1, 2025 thi	rough June 30, 2026	<u>5.</u>
NOTE: Local share amount is subj		Control Control	
Project	Total Amount	Local Sha	Mark Common
5311 Administrative	\$	\$	(15%)
5311 Operating	\$	\$	(50%)
Combined Capital	\$	\$	(10%)
5310 Operating	\$	\$	(50%)
Other	\$	\$	( %)
Other	\$	\$	(%)
TOTAL PROJECT	\$	\$	
Total	Funding Request	Total Local Sh	are
This application may be inspected at before	from Written con	nments should be dir	ected to
	End of Notice		
Note: AN ORIGINAL COPY of the public Affidavit of Publication. Both the Public submitted with the grant application.			

### **Title VI Certification**

### Instructions

- Complete the FY26 Pre-Application Materials Smartsheet form using this link.
- Await emails with prepopulated PDF forms from your RGS for signature.
- Confirm if all information in the PDF is correct and get the signature from an authorized official.
- Upload the signed PDF to your Application Submission Workspace.
- \* You only need to complete one combined Smartsheet form that includes information for DBE Certification Form, EEO Form, Title VI Certification, Delegation of Authority, and Anticipated DBE Form.

### **Notes**

- All Recipients of FTA and State funds must comply with Title VI of the 1964 Civil Rights Act, Section 601. Title VI states that "No person in the United States shall, on the ground of race, color or national origin, be excluded from participation in, be denied the benefits of, or be subjected to discrimination under any program or activity receiving Federal financial assistance."
- Additional federal information may be found in FTA Circular 4702.1B "Title VI Requirements and Guidelines for Federal Transit Administration Recipients," dated October 1, 2012 at: http://www.fta.dot.gov/documents/FTA Title VI FINAL.pdf
- Refer to Step 2 and Step 3 in Part 3 for instructions for document submission.

Do you currently have a Title VI Plan: Do	Part C - Title VI Plan	Signature of Authorized Official	Printed Name of Authorized Official	(Attach an additional page if required.)	Complainant Name/Address/Telephone Date Number	during during the period July 1, 2023 through June 30, 2024.	Part B - Complaints or Lawsuits Filed  I certify that to the best of my knowledge, the below described complaints or lawsuits alleging discrimination have been filed against	Signature of Authorized Official	Printed Name of Authorized Official	during the period July 1, 2023 through June 30, 2024.	(Complete and sign either Part A or B, whichever is applicable; and Part C)  Part A – No complaints or Lawsuits Filed  I certify that to the best of my knowledge. No complaints or lawsuits alleging discrimination have been filed against	TITLE VI PROGRAM REPORT SECTION 5311, 5310, 5339, Combined Capital, 5307 or State Funds Call for Projects	UNIFIED GRANT APPLICATION
Date of last plan update:		Date	Title of Authorized Official		Description	(Legal Name of Tran	or lawsuits alleging discrimination have bee	Date	Title of Authorized Official	(Legal Name of Tran	, whichever is applicable; and Part C) coing discrimination have been filed against	5RAM REPORT 5ital, 5307 or State Funds Call for Pro	
06					Status/Outcome	(Legal Name of Transit Agency or Organization)	n filed against			(Legal Name of Transit Agency or Organization)		ects	

## Public Hearing Notice in Spanish and/ or Other Languages Required (1/5)

### Instructions

In accordance with the DOT LEP Guidance, 70 FR 74087, (December 14, 2005), a public notice will also be published in Spanish and/or other languages in counties that have 1,000 people or 5% of their population that speaks Spanish and/or other languages at home, but speaks English less than well. See below list of counties that may publish a public hearing notice in English and/or other languages.

Counties	Spanish LEP	Other Indo-Euro LEP*	Asian/Pacific LEP*	Other LEP*
Alamance County	X			
Alexander County				
Alleghany County				
Anson County				
Ashe County				
Avery County				
Beaufort County				
Bertie County				
Bladen County				
Brunswick County	Χ			
Buncombe County	Χ	X		
Burke County	Χ			
Cabarrus County	Χ		Χ	
Caldwell County	Χ			
Camden County				
Carteret County				
Caswell County				

<sup>\*</sup> Local research is needed to determine which specific languages are spoken by these communities. Please refer to <u>LEP.gov</u> for guidance on identifying specific languages spoken by LEP groups and ensuring meaningful access.

# Public Hearing Notice in Spanish and/ or Other Languages Required (2/5)

Counties	Spanish LEP	Other Indo-Euro LEP*	Asian/Pacific LEP*	Other LEP*
Catawba County	X		X	
Chatham County	X			
Cherokee County				
Chowan County				
Clay County				
Cleveland County				
Columbus County				
Craven County	X			
Cumberland County	X		Χ	
Currituck County				
Dare County				
Davidson County	X			
Davie County				
Duplin County	X			
Durham County	X	X	Χ	Χ
Edgecombe County				
Forsyth County	X	X	Χ	
Franklin County	X			
Gaston County	X			
Gates County				
Graham County				

<sup>\*</sup> Local research is needed to determine which specific languages are spoken by these communities. Please refer to LEP.gov for guidance on identifying specific languages spoken by LEP groups and ensuring meaningful access.

# Public Hearing Notice in Spanish and/ or Other Languages Required (3/5)

Counties	Spanish LEP	Other Indo-Euro LEP*	Asian/Pacific LEP*	Other LEP*
Granville County	X			
Greene County	X			
Guilford County	X	Χ	Χ	Χ
Halifax County				
Harnett County	Χ			
Haywood County				
Henderson County	X			
Hertford County				
Hoke County	X			
Hyde County	X			
Iredell County	X		Χ	
Jackson County				
Johnston County	X			
Jones County				
Lee County	X			
Lenoir County	X			
Lincoln County	X			
McDowell County				
Macon County				
Madison County				
Martin County				

<sup>\*</sup> Local research is needed to determine which specific languages are spoken by these communities. Please refer to LEP.gov for guidance on identifying specific languages spoken by LEP groups and ensuring meaningful access.

# Public Hearing Notice in Spanish and/ or Other Languages Required (4/5)

Counties	Spanish LEP	Other Indo-Euro LEP*	Asian/Pacific LEP*	Other LEP*
Mecklenburg County	Х	X	Χ	X
Mitchell County				
Montgomery County	X			
Moore County	Х			
Nash County	X			
New Hanover County	Χ			
Northampton County				
Onslow County	Χ		Χ	
Orange County	X		Χ	
Pamlico County				
Pasquotank County				
Pender County				
Perquimans County				
Person County				
Pitt County	Χ			
Polk County				
Randolph County	Χ			
Richmond County	Χ			
Robeson County	X			
Rockingham County	Х			
Rowan County	X			

<sup>\*</sup> Local research is needed to determine which specific languages are spoken by these communities. Please refer to LEP.gov for guidance on identifying specific languages spoken by LEP groups and ensuring meaningful access.

## Public Hearing Notice in Spanish and/ or Other Languages Required (5/5)

Counties	Spanish LEP	Other Indo-Euro LEP*	Asian/Pacific LEP*	Other LEP*
Rutherford County				
Sampson County	Χ			
Scotland County				
Stanly County				
Stokes County				
Surry County	Χ			
Swain County				
Transylvania County				
Tyrrell County				
Union County	X	X	X	
Vance County				
Wake County	X	X	Χ	X
Warren County				
Washington County				
Watauga County				
Wayne County	X			
Wilkes County				
Wilson County	X			
Yadkin County	X			
Yancey County				

Source: US Census Bureau, American Community Survey 5-year Estimates (2017-2021), Table B16004, "Age by Language Spoken at Home by Ability to Speak English for the Population 5 Years and Over."

<sup>\*</sup> Local research is needed to determine which specific languages are spoken by these communities. Please refer to LEP.gov for guidance on identifying specific languages spoken by LEP groups and ensuring meaningful access.

### **Public Hearing Outreach**

#### Instructions

Outreach efforts beyond holding a public hearing must be conducted to inform the public including minorities, women, elderly, disabled, Limited English Proficiency (LEP), low income individuals, and persons who are not human service agency clients, about the availability of public transportation funds and to discuss transportation service needs. These efforts should include, but are not limited to surveys, presentations to groups, committees, fliers and/or posters. The intent is to remove barriers and conditions that prevent these groups from receiving access, participation and benefits of the funded services.

Services and benefits must be distributed in a non-discriminatory manner. Title VI of the Civil Rights Act of 1964 applies. This form should include a <u>detailed description</u> of public hearing outreach efforts by the applicant to inform the public (including minority, women, elderly, disabled, limited English proficiency (LEP) and low income individuals) about the public hearing to comment on the application.

#### **Notes**

■ Refer to Step 4 through Step 7 in Part 3 for instructions for document submission.

### Snapshot

Last Updated: 04/01/2024



### **Public Hearing Affidavit**

### Instructions

- 1 Fill in the blank areas.
- Print the form and attach a Public Hearing Notice published in a newspaper.
- 3 Obtain appropriate notarized signatures.
- 4 Upload the completed form to your Application Submission Workspace.

### **Notes**

- An Affidavit of Publication is provided by the newspaper staff.
- If the notice was published in English and other languages, there should be an affidavit(s) that all notices were published.

### Example

	STATE OF NORTH CAROLINA
<b>1</b>	(organization name)
ays that at the time the aid newspaper met a carolina General Stat aid subscribers; and vas published in the	(legal name and title of newspaper staff) being duly sworn, ne attached notice was published in the  "Ill of the requirements and qualifications prescribed by North ue 1-597; that said newspaper had a general circulation to actual was admitted to the United Sates mail as second class matter in  (organization name); and further, that the attached notice
<b>2</b>	blic Hearing Notice Published on a Newspaper

### **Certifications and Assurances**

#### Instructions

In accordance with 49 U.S.C. 5323(n), Certifications and Assurances have been compiled for the North Carolina Community Transportation Program. NCDOT requires sub-recipients to certify to all applicable categories.

Certifications and Assurances documents are received from the FTA. All State and Federal certification documents will be distributed as a package upon receipt of federal documents.

- **Compliance Checklist** (check boxes): Applicants can choose all the check boxes that apply to them or check the single check box at the top of the page. Bus testing should be checked if buses will be procured locally, not off state contract.
- **Affirmation of Applicant** (signature page), legal name of applicant, not the transit system's name, has to be entered and must be signed and dated by Authorized Official. This form must be notarized and include the notary's seal.
- **Attorney Affirmation** (signature page), legal name of applicant, not the transit system's name, has to be entered; must be signed by legal counsel of applicant. This form must be notarized and include the notary's seal.
- **Certification and Restrictions on Lobbying** (signature page) printed name of Authorized Official and legal name of applicant, not the transit system's name; must be signed by the Authorized Official. This form must be notarized and include the notary's seal.
- Certification of Equivalent Service (signature page) is required of all applicants that plan to procure inaccessible vehicles or have inaccessible vehicles in their fleet. Legal name of applicant, not the transit system's name, has to be entered and must be signed by the Authorized Official. This form must be notarized and include the notary's seal. Note: New FTA standard, the Certification of Equivalent Service must be completed for the lifetime of the vehicle.

#### **Notes**

- The entire federal Certifications and Assurances document, not just the pages with check boxes or requiring signatures, must be scanned in to one file and attached.
- Refer to Step 8 in Part 3.3 for instructions for document submission.

### **TAB Composition List**

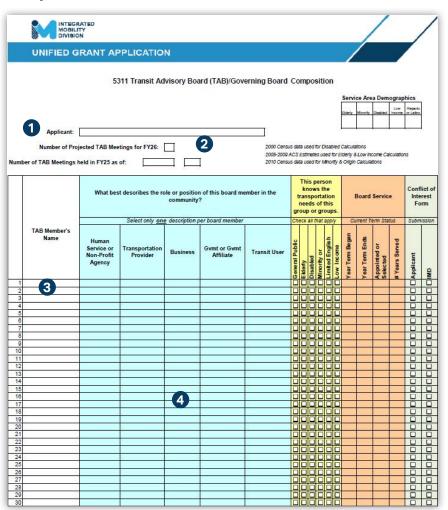
### Instructions

- Choose or type an applicant name from the dropdown list.
- 2 Type the number of projected TAB meetings and TAB meetings held as of today.
- 3 List all TAB members in the table. Use the second tab if your organization has more than 30 TAB members.
- Verify if the five categories are represented on the TAB based on the service area demographics provided.
- Upload the completed form to your Application Submission Workspace.

### **Notes**

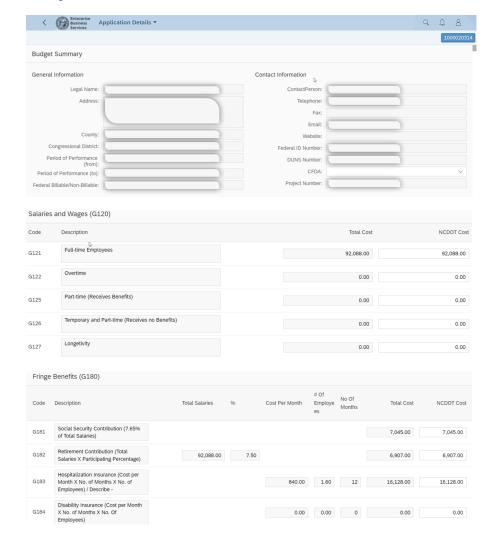
- Verify and compare TAB Composition matrix to the signed Conflict of Interest forms to ensure all members are listed on the TAB Composition matrix.
- Refer to Step 2 and Step 3 in Part 3 for instructions for document submission.

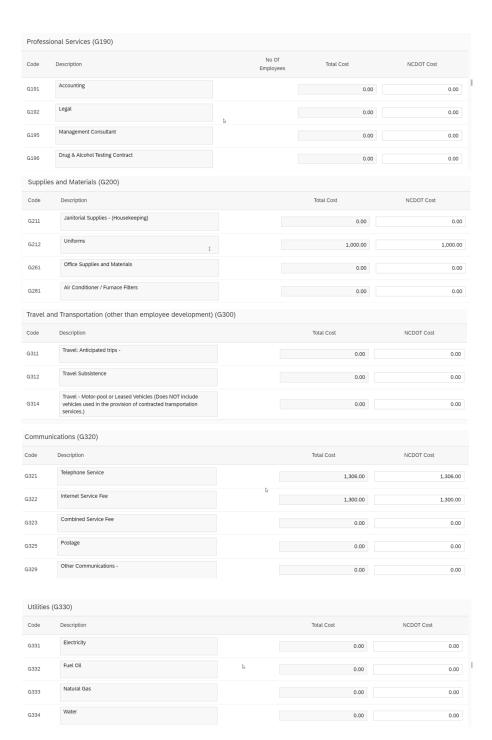
### Snapshot



## **EBS Application Template (Admin)**

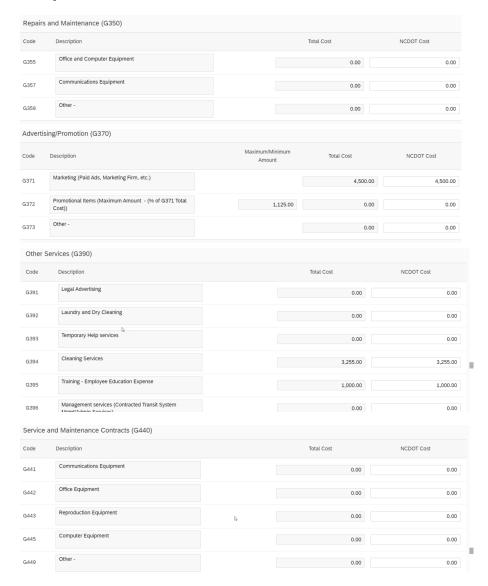
### **Snapshots**

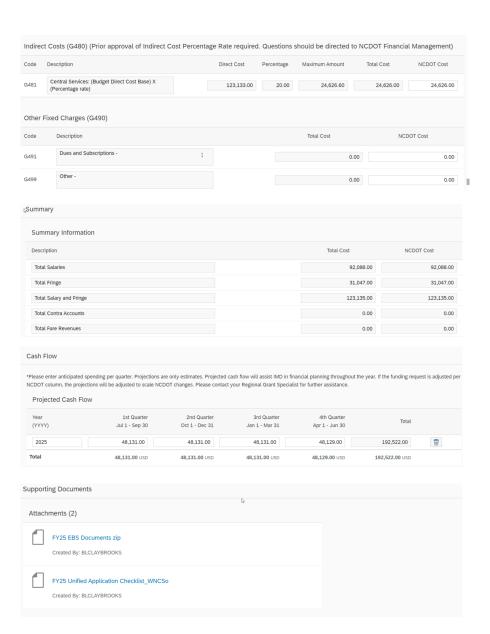




### **EBS Application Template (Admin)**

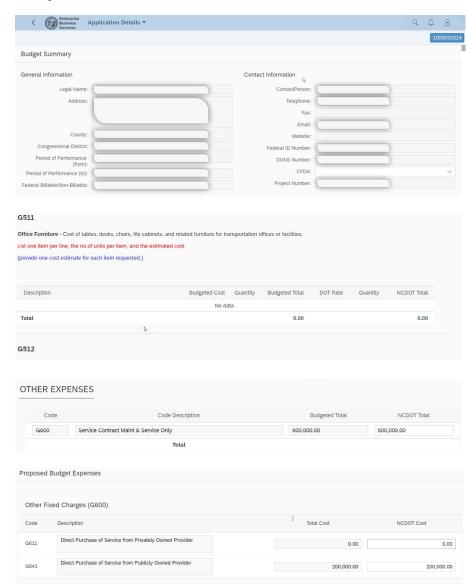
### Snapshots (continued)

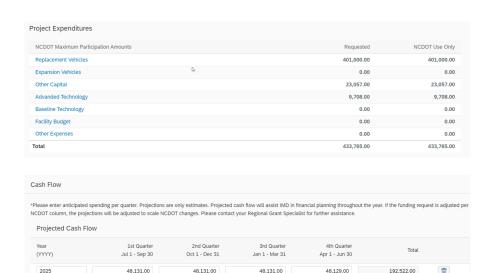




## **EBS Application Template (Capital)**

### **Snapshots**





48,131.00 USD

48,129.00 USD

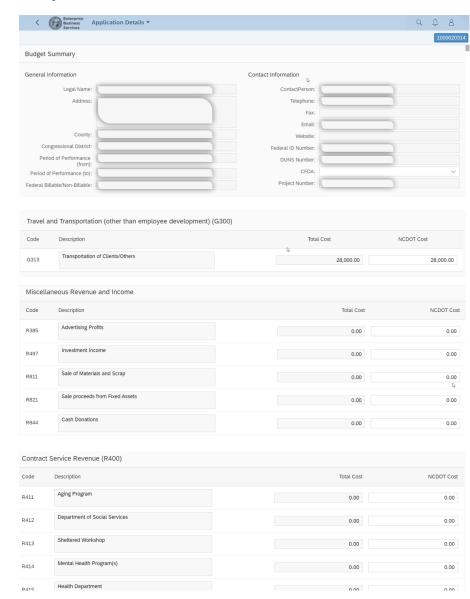
192,522.00 USD

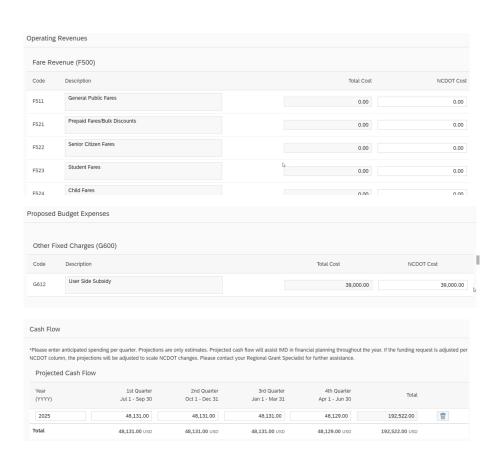
48,131.00 USD

48,131.00 USD

### **EBS Application Template (Operating)**

### **Snapshots**





### **5303 Allocation Table**

### Instructions

We will be posting the allocation table and the finalized schedule for the draft and final UPWP to our website later in 2024, and notification of information will be made to 5303 applicants.

### **MPO/RPO Important Dates**

July 1, 2023 - June 30, 2024

Dates	Tasks
July 1, 2023	State FY24 begins
July 28, 2023	Last date to submit 4th Quarter 5303 Claim (April 1, 2023 – June 30, 2023)
	IMD provides MPO 5303 planning funds allocations for FY25 and application instructions
August 10, 2023	4th Quarter (Final) invoice, work summary and annual performance report due for FY23
October 1, 2023	Federal FY24 begins
October 27, 2023	1st Quarter 5303 Claim (July 1, 2023 to September 30, 2023) due
November 1, 2023	MPO Evaluation Report due to Transportation Oversight Committee (NCGS 136-200.4)
November 2, 2023	IMD provides MPO/RPO planning fund allocations for FY25
November 15, 2023	1st Quarter invoice and work summary due
January 30, 2024	2nd Quarter 5303 Claim (October 1, 2023 to December 31, 2023) due
January 31, 2024	Draft (U)PWPs for FY25 due
February 9, 2024	2nd Quarter invoice and work summary due
February 28, 2024	Indirect Cost Allocation Plan for FY25 due (for those MPO's who choose to develop an Indirect Cost Allocation Plan) Note: indirect costs must be shown as a new row in UPWP expenditure table, for both STBG-DA and PL funds.
February 28, 2024	Draft PWP and Indirect Cost Allocation Plan for FY25 due
March 29, 2024	Last day to submit adopted FY25 (U)PWP with resolution, 5-year planning calendar, and MPO self-certification of long range planning. Documents are to be submitted with separate uploads for (U)PWP, self-certification, and 5-year work plan.
April 19, 2024	Last day to submit revisions to IMD for FY24 (U)PWP with signatures
April 26, 2024	3rd Quarter 5303 Claim (January 1, 2024 to March 31, 2024) due
May 10, 2024	3rd Quarter invoice and work summary due
May 16, 2024	Last day to submit adopted FY25 PWP
June 28, 2024	IMD approves FY25 (U)PWPs and Indirect Cost Allocation Plan
June 28, 2024	Last day to submit revised FY25 PWPs with signatures

### **Notes**

- MPO-only tasks are in blue, RPO-only tasks are in red, and Common tasks are in black.
- IMD will announce the final dates for FY26 when the 5303 funding allocation table is posted later in 2024.
- All (U)PWP, Indirect Cost Plans and invoices should be submitted online via the MPO/RPO Planning Grants Site.

# Copy of Locally Coordinated Human Service Plan

To be eligible for Section 5310 funding, the FAST Act requires projects and services funded through Section 5310 be derived from or included in a locally developed, Coordinated Public Transit – Human Service Transportation Plan; and that the plan was developed and approved through a process that includes the participation of seniors and individuals with disabilities, public and private transportation providers, community agencies, and others stakeholders. FTA maintains flexibility in how projects appear in the coordination plan. The applicant's proposed project may be identified as filling a transportation need, or as strategies and activities addressing an identified service gap or transportation coordination objective articulated and prioritized within the plan. This plan cannot be more than four (4) years old in air quality non-attainment and maintenance areas and five (5) years in air quality attainment areas.

The locally developed, Coordinated Public Transit – Human Service Transportation Plan includes 1) an assessment of available services that identifies current transportation providers, 2) an assessment of transportation needs for individuals with disabilities and seniors, 3) strategies, activities, and/or projects to address the identified gaps between current services and needs, as well as opportunities to improve efficiencies in service delivery, and 4) priorities for implementation based on resources, time, and feasibility.

The applicant will be asked to provide the page number from the locally developed, Coordinated Public Transit - Human Services Transportation Plan that mentions or describes the strategy or action included in the application. The application will not be considered unless a copy of the locally coordinated plan from the applicant's service area is attached with the application documents.

### **MPO/RPO Letter of Support**

The FTA requires that projects receiving funds under Sections 5310 – Enhanced Mobility of Seniors and Individuals with Disabilities Program address the unmet transportation needs or gaps in service as described in the locally developed, Coordinated Public Transportation - Human Service Plan. If the proposed service is within an urbanized area and funded, the project must be listed in the MTIP. Grantees preparing to operate a 5310-funded service in a small urbanized area should notify the MPO staff immediately that they have applied for funding from these programs. This will allow the MPO staff and committee to begin the process of amending the MTIP and requesting an amendment of the STIP before the project is presented to FTA.

# **Estimate(s) or Proposal(s)**

If the applicant intends to include capital items in the funding request, an Estimate(s) or Proposal(s) must be submitted along with other required documents.

### Notes

■ Refer to Step 6 through Step 7 in Part 3 for instructions for document submission.

### Sample

			September 3, e: Novembe	
PREPARED FOR: John Doe			PREPARED XXXXX XXX	
SOLD TO DETAIL Community Transit, 1 Transit Center Way, Any City, NC 12345	BILLING DETAILS Community Transit, 1 Transit Center Way, Any City, NC 12345	SHIPPING DETAILS Community Transit, 1 Transit Center Way, Any City, NC 12345		
Audio Visual Equipme	nt			
Oty 25 Audio Visual I Data Projectors Microphone Mi	s, Wireless Microphones, Powered Sp	eakers.	<u>Unit Price</u> \$1,461.00	Qty Price \$36,525.00
Office Furniture				
Office Furnitu Office desks, c	onference tables, office chairs, execut	tive chair	Unit Price \$3,398.33	Qty Price \$50,975.00
	d Communications Capability one, direction finding equipment, gyro	compass, hand-held	<u>Unit Price</u> \$2,125.00	Qty Price \$34,000.00
Oty 15 Video Manage On-premise vid	Description ment Software (VMS) lee management software, Cloud-bas t-managed security camera software	ed video surveillance	<u>Unit Price</u> \$1,900.00	Qty Price \$28,500.00

### **5311 Designee Certification Form**

#### Instructions

- 1 Fill in blank areas.
- Print this form and obtain the notarized signature of a recording officer.

#### **Notes**

- This form is a 5-year document. Applicants are not required to submit this form until FY27.
- Refer to Step 6 and Step 7 in Part 3 for more instructions for document submission.

### Snapshot



#### UNIFIED GRANT APPLICATION

#### 5311 DESIGNEE CERTIFICATION FORM

Resolution No. 123456789

Resolution authorizing the filing of applications with the North Carolina Department of Transportation–Integrated Mobility Division for grant years FY2023–FY2027, for federal transportation assistance authorized by 49 U.S.C. 5311, United States Code, other federal statutes administered by the Federal Transit Administration or state statutes administered by the State of North Carolina.

WHEREAS, the North Carolina Department of Transportation has been delegated authority to award federal financial assistance for transit projects as allocated throughout North Carolina by County;

NOW, THEREFORE, BE IT RESOLVED BY ABC County Board of Commissioners

- That <u>Transportation Director</u> is authorized to execute and file an application for federal assistance on behalf of <u>ABC County</u> with the State of North Carolina for federal assistance authorized by 49 U.S.C. Chapter 5311 United States Code, other federal statutes or state statutes authorizing a project administered by the Federal Transit Administration.
- That <u>Transportation Director</u> is authorized to execute and file with its applications the annual certifications and assurances and other documents the State of North Carolina requires before awarding a federal assistance grant or cooperative agreement.
- That <u>Transportation Director</u> is authorized to execute grant and cooperative agreements with the State of North Carolina on behalf of <u>ABC County</u>.

The undersigned duly qualified Will Barrow, acting on behalf of the ABC County Board of

Commissioners, certifies that the foregoing is a true and correct copy of a resolution

adopted at a legally convened meeting of the ABC County Board of Commissioners held

on September 12, 2024 [If the Applicant has an official seal, impress here.

(Signature of Recording Officer

Clark to the Board

(Title of Recoding Officer)

September 13, 2024

(Date)

FY26 5311 DESIGNEE CERTIFICATION FORM Last Updated: 01/09/2024

### **Vehicle Insurance Certification**

If you are applying for 5311 Non-Urbanized Area Formula Program, a Vehicle Insurance Certification must be submitted along with other required documents. This insurance documentation will certify that the existing vehicle fleet is fully ensured.

### **Notes**

■ Refer to Step 6 through Step 7 in Part 3 for instructions for document submission.

### Sample

	LIABILITY AN	ND PROPERTY	COVERAG	SE CERTIFIC	CATE	
COVERA	AGE PROVIDER:					
North Eac	st Insurance Pool		This are 100 and 100 a			
3 Commu	mity St, Any City, NC		Is issued as a	e is provided by matter of infor	y the North East in mation only. This	certificate confer
12346			no rights upor	n the certificate	holder other than	those provided in
MEMBER					certificate does r	
ABC Cou	unty t Center Way		documents is		afforded by the o	overage
Any City	, NC 12345					
	A SECULATION OF	COVE	RAGES			
	Type of Coverage	Coverage	Effective	Expiration		
S.	Type of corollage	Contract #	Date	Date	Lir	mits
Liability	2013 1 50 50 10 10 10 10 10 10	9 1				
	General Liability – Each Occurrence.					
X	No Aggregate applies	NE-AB-123-22	July 1, 2022	July 1, 2023		
E	T- 35 3			50.7	100.0700.0000000	
X	Public Officials Liability, Each Wrongful Act	NE-AB-124-22	July 1, 2022	July 1, 2023	\$3,000,000	occurrence
	- Constituting State Co.	11211212	1,2522	Carly Madel		
X	Law Enforcement Liability,	NE-AB-125-22	July 1, 2022	July 1, 2023		
Cyber LI	Each Occurrence	100000000000000000000000000000000000000	40000000	13711/June	\$1,500,00	0 aggregate
Excess I	13102	NE-AB-125-22	July 1, 2022	July 1, 2023	Claim	s Made
2000	_	NE-AB-126-22	July 1, 2022	July 1, 2023		
Automot	bile Liability		_			
x	All Owned Autos, Each Accident					
	Laurinouen	NE-AB-127-22	July 1, 2022	July 1, 2023	is a second	
x	Hired Autos, Each Accident				50 500 000	occurrence
	Each Accident	NE-AB-128-22	July 1, 2022	July 1, 2023	\$2,500,000	occurrence
92	Excess Auto Liability for	Description of the second	9000000000			
X	Non-Owned Autos	NE-AB-129-22	July 1, 2022	July 1, 2023		
Automot	bile Physical Damage					
v	Scheduled Vehicles				Actual Cash Va	lue at the time of
X		NE-AB-130-22	July 1, 2022	July 1, 2023		less otherwise
2	Hired Autos (if coverage is not		5 50 8	-8.07	specified in	the Coverage
X purchased elsewhere)		NE-AB-131-22	July 1, 2022	July 1, 2023	Document; De	ductible Applies
Property	- Risks of Direct Physical Loss,				Limit	Deductible
Blanket	Limit	NE-AB-132-22	July 1, 2022	July 1, 2023	\$124,102,315	\$1,500
Additional Evidence of	Information:					
and the same of th						
CERTIFICA	ATE HOLDER:	Cancellation: S	should any of the	he described or	overage document	is herein be
Evidence	e of coverage.				the North East Ins	
					ate Holder named ligation or liability	
		the North East	Insurance Poo	l, its agents or	representatives, o	r the Issuer of thi
		certificate.			7.0	
		By: XXXXXX	5.0		-	
Certificate	e Mailed/E-Mailed or Faxed to:	1			222	
- Comment	a manuscript interest of Faces to.					
	Evidence of coverage.					
	0					

### **Insurance Auto Schedule**

If you are applying for 5311 Non-Urbanized Area Formula Program, an Insurance Auto Schedule must be submitted along with other required documents. This schedule will show the duration of the insurance and insurance renewal requirements for the existing vehicle fleet.

### **Notes**

■ Refer to Step 6 through Step 7 in Part 3 for instructions for document submission.

### Sample

-	۷	8	o	٥	ш	ш.	9	Ξ
-	Vehicle L	isting with	1 Vehicle Listing with Insurance for FY00 5311	311				
2	2 Vehicle #	Year	Make/model	newTag#	newTag # Serial Number	Pass.Capacity	Purch date	Insurance FY 24
m	#		Ford / Transit	H86HEA	5N1AN08W47C501444	13	Feb-10	2,412
4	#2	2010	Dodge / Grandcaravan	RXV950	Dodge / Grandcaravan RXV950 3KPF44AC4LE158576	7	Feb-10	2,412
2	#3	2011	Ford / Transit	DFW5359	DFW5359 1N6AD07U38C410073	13	Apr-11	2,412
9	#4	2011	Ford / Champion	JEL4558	JEL4558 JN8AF5MR2DT217082	29	Dec-11	2,412
7	#2	2012	Dodge / Grand Caravar	GA09421	Dodge / Grand Caravar GA09421 JM1GJ1U66E1145979	7	Oct-12	2,412
00	9#	2012	Ford / Transit	BKT3329	BKT3329 1N4AL3AP0GC254055	13	Oct-12	2,412
0	2#	2013	Ford / Transit	887TRU	1FTEX1CM0BFA04989	13	Jul-13	2,412
9	8#	2013	Ford / Champion	7ZMMZ79	7ZMU279 2GNALÇEK3H1525102	29	Jul-13	2,412
Ξ	6#	2014	Ford / Champion	8HXP463	8HXP463 1FM5K7F80EGC08993	29	Mar-14	2,412
12	#10	2014	Ford / Transit	8CVP130	8CVP130 2HGFB2F56CH607752	13	Mar-14	2,412
13	#11	2015	Dodge / Grand Caravan	RCA5514	Dodge / Grand Caravar RCA5514 1FMYU24E1WUC24030	7	Mar-15	2,412
14	14 #12	2016	Dodge / Grand Caravar 349JVZ		WDBCA39E9MA609855	7	Jul-16	2,412
15	#13	2019	Dodge / Grand Caravan	7PAW140	Dodge / Grand Caravar 7PAW140 1C4NJPBBXED889805	7	May-19	2,412
16							TOTAL	TOTAL 31,356
17								
9								
19								
20								
21								
22								
23								
24								

## **IMD Approval Letter for Software**

If the applicant intends to include software costs in the funding request, an IMD Approval Letter for Software must be submitted along with other required documents.

### **Notes**

■ Refer to Step 6 through Step 7 in Part 3 for instructions for document submission.

## **Job Description**

If the applicant intends to include salary reimbursement in the funding request, a Job Description must be submitted along with other required documents.

### **Notes**

■ Refer to Step 6 through Step 7 in Part 3 for instructions for document submission.

## **Retail Estimate(s) or Proposal(s)**

If the applicant intends to include retail purchase costs in the funding request, Retail Estimate(s) or Proposal(s) must be submitted along with other required documents.

### **Notes**

■ Refer to Step 6 through Step 7 in Part 3 for instructions for document submission.

## **Deviated Fixed Route Material**

If the applicant intends to include costs for deviated fixed routes in the funding request, additional documentation about the proposed deviated fixed route including advertising/informational materials prepared for the public about the deviated fixed route must be submitted along with other required documents.

#### **Notes**

## **Cost Allocation/Indirect Cost Plan**

If the applicant intends to include indirect overhead costs in the funding request, a Cost Allocation Plan (CAP)/Indirect Cost Plan must be submitted and approved by the governing board along with a signed and notarized Cost Allocation Plan (CAP)/Indirect Cost Plan to NCDOT with the administrative grant application. Documentation to support the requested indirect cost rate must be submitted along with the 5311 Administrative application. The documentation needed includes: Signed Certification page from the CAP, page(s) from the CAP showing indirect costs allocated to the transportation department, page(s) from the transit system's financial report showing total salaries & fringes paid to the entire transportation department staff and an official statement verifying the Cognizant Agency. Requests for the 10% de-minimis rate will be approved if FTA requirements are met. The applicant may request less funding in the indirect cost line item than that which is approved. Central Services G481 funds may not be re-allocated to other line items through Change Requests.

NOTE: Indirect Overhead Costs are only allowable under 5311 Administrative grants.

## **Indirect Cost Rate Verification**

If the applicant intends to include indirect overhead costs in the funding request, an Indirect Cost Rate Verification must be submitted along with a signed and notarized Cost Allocation Plan/Indirect Cost Plan (CAP) to NCDOT with the 5311 Administrative grant application.

## **Notes**

# **Facility Insurance Verification**

If the applicant intends to include facility costs in the funding request, a Facility Insurance Verification must be submitted along with other required documents.

## **Notes**

# **Vehicle Lease Agreement**

If the applicant intends to include vehicle lease costs in the funding request, a Vehicle Lease Agreement must be submitted along with other required documents.

## **Notes**

## **Third Party Provider Contract**

If the applicant intends to include third party contracting costs in the funding request, a Third Party Provider Contract must be submitted along with other required documents. Please note that procurement and third party contracting activities are primarily the responsibility of the sub-recipient and must be completed according to federal and state guidelines. All procurements >\$10,000 must be reviewed and approved by NCDOT's procurement section in order to be eligible for reimbursement.

#### **Notes**

# **Rental Lease Agreement**

If the applicant intends to include rental lease costs in the funding request, a Rental Lease Agreement must be submitted along with other required documents.

## **Notes**

# **Software Lease Agreement**

If the applicant intends to include software lease costs in the funding request, a Software Lease Agreement must be submitted along with other required documents.

## **Notes**

## **UAT Cover Letter**

Cover Letter with total request. Include Statements of Understanding regarding the below three items:

- 1) Application meets focus area timeline requirements;
- 2) Application meets technology policy (Attachment B, & D) and definitions in (Attachment A);
- 3) FY26 Budget\_3-Year Plan\_Quarterly Report\_Cash Flow in Urban application FY26 Excel workbook will be submitted even if no activity. The report is to include a cash flow plan that is to be updated each quarter. The progress reports and cash flow plans are to be attached in EBS on a quarterly basis.

#### **Notes**

## **Vehicle Purchase Orders**

If the applicant intends to include vehicle purchase costs in the funding request outside of the state contract for vehicle procurement, Vehicle Purchase Orders must be submitted along with other required documents.

## **Notes**

# **Feasibility Study**

If the applicant intends to include facility siting, development, or renovation costs in the funding request, a Feasibility Study must be submitted along with other required documents.

## **Notes**

# Fleet Replacement Plan

If the applicant intends to include vehicle replacement costs in the funding request, a Fleet Replacement Plan must be submitted along with other required documents.

## **Notes**

# **IMD Approved Billing Rate**

If you are applying for the ConCPT Program, an IMD Approved Billing Rate must be submitted along with other required documents.

## Notes

# **Local Funding Commitment Form**

#### Instructions

- 1 Type the official name of an applicant.
- 2 Fill in the project description and the year the federal funding is approved in STIP.
- **3** Fill in application information.
- Print and this form and obtain the signature of the authorized official.

#### **Notes**

- Signed forms must be scanned and uploaded as part of the Application phase.
- Refer to Step 6 through Step 7 in Part 3.3 for instructions for document submission.

## Example

NII	FIED GRANT APPLICATION
	LOCAL FUNDING COMMITMENT FORM
D	Attach Completed Form To: Application in Enterprise Business System APPLICANT NAME:
2	DESCRIPTION OF PROJECT AND YEAR APPROVED IN STIP FOR FUNDING:
3	COMMITMENT OF LOCAL FUNDS AND APPLICANT INFORMATION: Total State Highway Trust Funds Approved In STI \$ STIP#
	PART 1: Applicant Information
	Official Name of Applicant:
	Name of Official Responsible for Project:
	Title of Official Responsible for Project:
	Official Address:
	Official Telephone Number:FAX:
	PART 2: Commitment of Local Funds
	I hereby confirm that (Name of Applicant) is committed to the local matching share of
	\$required for this project as funds are available during the
	requested project year. I further confirm the applicant is duly authorized to commit and enter into
	an Agreement with the North Carolina Department of Transportation during the appropriate Fiscal Year.
4	Signature of Authorized Official:
	Title: Date:

# Non-Profit Additional Required Submittals

#### Instructions

If you are a non-profit, prepare documents listed below in addition to other pre-application required documents.

- IRS Letter
- Articles of Incorporation
- By-Laws
- Members of Board of Directors

#### **Notes**

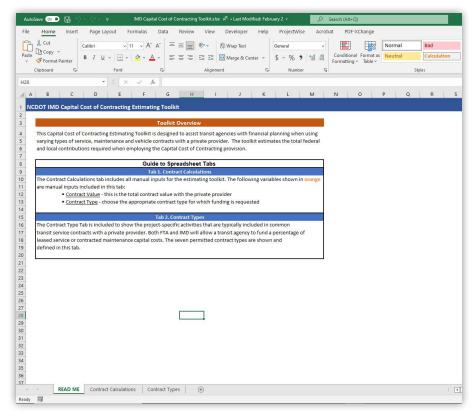
- Signed forms must be scanned and uploaded as part of the Pre-Application phase.
- Refer to Step 2 through Step 3 in Part 3.3 for instructions for document submission.

# IMD Capital Cost of Contracting Toolkit

#### Instructions

A templated Calculation Spreadsheet will be provided to each transit agency to be used for calculation of the required local match. The completed Calculation Spreadsheet will be a required attachment in the application process. Services shall only be reimbursed once, and not for duplicative services. Please contact your Regional Grant Specialist for additional information.

## **Snapshot**



# **Upcoming Information/Linkage**

[Placeholder]

## **Terminology (1/3)**

- Accessible Taxi An accessible taxi is a vehicle that is used by a private provider of on-demand transportation service to the public that is regulated and licensed for such use by the municipality, county, or other government entity. An accessible taxi is one which has the capacity to accommodate a passenger who uses a wheelchair as defined in DOT Final Rule.
- Americans with Disabilities Act (ADA) Public Law 336 of the 101st Congress, enacted July 26, 1990 (42 U.S.C. 12101 et seq.) The ADA prohibits discrimination and ensures equal opportunity for persons with disabilities in employment, State and local government services, public accommodations, commercial facilities, and transportation.
- Applicant- An eligible entity that has submitted an application for funding, but which has not yet been awarded a grant for the funding cycle.
- Competitive Selection Process A process to rank and choose which projects will be funded. The projects selected must be derived from a locally developed, Coordinated Public Transit- Human Services Transportation Plan.
- Disability The term 'disability' has the same meaning as in section 3(I) of the Americans with Disabilities Act of 1990 (42 U.S.C. 12102) The term 'disability' means, with respect to an individual:
  - A. A physical or mental impairment that substantially limits one or more major life activities of such individual;
  - B. A record of such an impairment; or
  - C. Being regarded as having such an impairment.
- Federal Transit Administration The agency under the U.S. Department of Transportation that provides financial assistance to develop new transit systems and improve, maintain, and operate existing systems.
- Grantee Also referred to as a sub-recipient, a grantee is an eligible entity that has applied for funds, has been awarded funds, and has executed a contract with the designated recipient of FTA funds.
- Human Service Transportation means transportation services provided by or on behalf of a human service agency to provide access to agency services and/or to meet the basic, day-to-day mobility needs of transportation-disadvantaged populations, especially individuals with disabilities, older adults, and people with low incomes.
- Lead Planning Agency The agency selected at the local level to lead the planning process for development of the coordinated public transit-human services transportation plan.

## Terminology (2/3)

- Locally Developed, Coordinated Public Transit-Human Services Transportation Plan Means a plan that identifies the transportation needs of individuals with disabilities, older adults and people with low incomes and provides strategies for meeting those local needs and prioritizes transportation services for funding and implementation.
- Mass Transportation or Mass Transit Synonymous with public transportation.
- Mobility Manager Consists of short-range planning and management activities and projects for improving coordination among public transportation and other transportation- service providers carried out by a recipient or sub-recipient through an agreement entered into with a person, including a government entity, under 49 U.S.C. Chapter 53 (other than Section 5309). Mobility Manager does not include operating public transportation services.
- Non-profit Organization Means a corporation or association determined by the Secretary of the Treasury to be an organization described by 26 U.S.C. 501(c) which is exempt from taxation under 26 U.S.C. 501(a) or one which has been determined under state law to be non-profit and for which the designated state agency has received documentation certifying the status of the non-profit organization.
- Paratransit Type of passenger transportation which is more flexible than conventional fixed-route transit but more structured than the use of private automobiles. Most often refers to wheelchair-accessible, demand response service.
- Preventive Maintenance All maintenance costs related to vehicles and non-vehicles. Specifically, it is defined as all the activities, supplies, materials, labor, services and associated costs required to preserve or extend the functionality and serviceability of the asset in a cost effective manner, up to and including the current state of the art for maintaining such an asset.
- Public Transportation Regular, continuing shared ride surface transportation services that are open to the general public or open to a segment of the general public defined by age, disability, or low income, and does not include: intercity passenger rail provided by Amtrak, intercity bus service, charter bus service, school bus service, sightseeing service, courtesy shuttle service for patrons of one or more specific establishments, or intraterminal or intra-facility shuttle services.
- Purchase of Services or Purchased Transportation Transportation services provided to an entity from a public or private transportation provider based on a written contract. The provider is obligated in advance to provide a transportation service for the entity using its own employees in vehicles operated by the provider. Purchased transportation does not include franchising, licensing operations, management services, cooperate agreements, or private conventional bus service.

## Terminology (3/3)

- Recipient Means a state agency designated by the governor to receive funds apportioned by formula to the states under Federal Section 5310,
   5316, or 5317. NCDOT is the designated agency in North Carolina for the Section 5310 Program in rural areas and small urban areas.
- Rural Area The term 'rural area' means an area encompassing a population of fewer than 50,000 people that has not been designated in the most recent decennial census as an "urbanized area" by the Secretary of Commerce.
- Senior The term 'senior' means an individual who is 65 years old or older.
- Small urbanized areas As used in the context of FTA formula grant programs are urbanized areas (UZA) with a population of at least 50,000 but less than 200,000 as determined by the Bureau of Census. The small urbanized areas in North Carolina include the areas of Burlington- Graham, Gastonia, Goldsboro, Greenville, High Point, Jacksonville, New Bern and Rocky Mount.
- Sub-recipient Refers to a state or local governmental agency, non-profit organization or operator of public transportation services, including private operators of public transportation services that receives a grant under Federal Section 5310, 5316, or 5317 indirectly through a recipient.
- Traditional Section 5310 Projects Traditional Section 5310 projects are those public transportation capital projects planned, designed and carried out to meet the special needs of seniors and individuals with disabilities. For FY2020 there will be a separate Capital application for Purchase of Service projects from non-CT systems.
- Urbanized Area Means an area encompassing a population of not less than 50,000 people that has been defined and designated in the most recent decennial census as an "urbanized area" by the Secretary of Commerce. Small urbanized areas as used in the context of FTA formula grant programs are urbanized areas with a population of at least 50,000 but less than 200,000.